

25th Annual Report 2019-20

The best sugar you can buy.

<u>CONTENTS</u>

Notice	1-12
Directors' Report	13-34
Corporate Governance Report	
Management Discussion & Analysis	51-62
Auditors' Report	63-71
Balance Sheet	
Profit and Loss Statement	73-73
Cash Flow Statement	74-74
Notes	75-116

CORPORATE INFORMATION

[CORPORATE IDENTITY NO. (CIN) : L99999UR1993PLC032518]

BOARD OF DIRECTORS

- Mr. Raj Kumar Adlakha Mr. Ashok Kumar Aggarwal Dr. R. Vasudevan Mr. G. S. Matta Mr. Narendra Kumar Sawhney Mrs. Rutuja Rajendra More Mr. Amir Singh Yadav (Resigned w.e.f. 24.07.2020)
- Managing Director Executive Director Independent Director Independent Director Independent Director Independent Director Nominee Director

REGISTERED OFFICE

Village Libberheri, Tehsil Roorkee, District Haridwar, Uttarakhand – 247667 Tel. : 01332 – 229445 Fax : 01332 – 229194 Website : www.uttamsugar.in E-mail : investorrelation@uttamsugar.in

FACTORIES

Unit - 1 : (Sugar & Cogeneration) Village Libberheri, Tehsil Roorkee, District Haridwar, Uttarakhand - 247667

Unit - 3 :

(Sugar & Cogeneration) Village Khaikheri, Tehsil & District Muzaffarnagar (U.P.)

STATUTORY AUDITORS

M/s SSVS & Co. Chartered Accountants

CHIEF – LEGAL AND CORPORATE AFFAIRS & COMPANY SECRETARY

Mr. G. Ramarathnam

BANKERS

Punjab National Bank IDBI Bank Ltd. Indian Overseas Bank State Bank of India Uttarakhand State Co-operative Bank Ltd. Zila Sahkari Bank Limited Muzaffarnagar District Co-operative Bank Ltd.

CORPORATE OFFICE

A-2E, 3rd Floor, C.M.A. Tower, Sector – 24, Noida – 201 301 (U.P.) Tel. : 0120 – 4525000 Fax : 0120 – 4525020 E-mail : uttamsugarnoida@gmail.com uttamnoida@gmail.com

Unit – 2 : (Sugar, Cogeneration & Distillery) Village Barkatpur, Tehsil Nazibabad District Bijnor (U.P.)

Unit – 4 : (Sugar & Cogeneration) Village Shermau, Tehsil Nakur, District Saharanpur (U.P.)



Notice of 25th Annual General Meeting 2019-20





Since it dissolves instantly, it is ideal to be used in all beverages like Nimbu Pani, RoohAfza, Mango Shake, Juices, Mocktails, Cocktails.





NOTICE OF 25TH ANNUAL GENERAL MEETING

NOTICE is hereby given that the 25th Annual General Meeting of the Members of Company will be held on Friday, 25th September, 2020 at 12.00 Noon through Video Conferencing / Other Audio Visual Means to transact the following business (es):

ORDINARY BUSINESS(ES):

1. Adoption of Financial Statements

To receive, consider and adopt the financial statements of the Company for the financial year ended 31st March, 2020 including the audited Balance Sheet as at 31st March, 2020, Profit & Loss Statement for the financial year ended on that date together with the Reports of Board of Directors and Auditors thereon.

2. Re-appointment of Mr. Raj Kumar Adlakha (DIN: 00133256) as a Director liable to Retire by Rotation

To re-appoint Mr. Raj Kumar Adlakha (DIN: 00133256), who retires by rotation and is eligible for re-appointment.

SPECIAL BUSINESS(ES):

3. Further Issue of Securities

To consider and if thought fit, to pass with or without modifications, the following resolutions as **SPECIAL RESOLUTION (S):**-

"RESOLVED THAT in accordance with the provisions of Section 42, 62, 71 and other applicable provisions, if any, of the Companies Act, 2013 (the "Companies Act") and the Rules made thereunder (including any statutory modification(s) or re-enactment(s) thereof, for the time being in force), and any other applicable law including the Securities and Exchange Board of India (Issue of Capital and Disclosure Requirements) Regulations, 2018 ("SEBI ICDR Regulations") and the provisions of the Securities and Exchange Board of India (Listing Obligations and Disclosure Requirements) Regulations, 2015 ("Listing Regulations"), Uniform Listing Agreement entered into by the Company with the Stock Exchanges on which equity shares of the Company are listed, the provisions of the Memorandum and Articles of Association of the Company, and subject to receipt of approval(s), if any, of the Securities and Exchange Board of India ("SEBI"), Reserve Bank of India ("RBI"), Registrar of Companies ("ROC") and other appropriate statutory or regulatory authorities, and such other approvals, permissions and sanctions, as may be necessary and subject to such conditions and modifications as may be stipulated or imposed by any of them while granting such approvals, permissions and sanctions which may be agreed to by the Board of Directors of the Company or any duly constituted Committee of the Board (hereinafter referred to as the "Board"), approval of the Members of the Company be and is hereby accorded to create, issue, offer and allot (including provisions for reservation on firm and/or competitive basis, of such part of issue and for such categories of persons including employees of the Company as may be permitted under applicable law), either in India or in the course of international offering(s) in one or more foreign markets, equity shares of the Company with face value of Rs.10/- each (Rupees Ten each) and / or other securities convertible into Equity Shares (partly covertible, fully convertible or optionally convertible) including warrants or non convertible preference shares and /or debentures (hereinafter referred to as 'Securities') through Public and /or Private offerings including through Qualified Institutional Placement ("QIP") in accordance with Chapter VI of the SEBI ICDR Regulations or any combination thereof or by issue of prospectus and/or placement document and /or other permissible/ requisite offer document to any eligible person(s), including but not limited to qualified institutional buyers (as defined in the SEBI ICDR Regulations) ("OIB") in accordance with Chapter VI the SEBI ICDR Regulations or otherwise foreign or resident investors (whether institution, incorporated bodies, mutual funds, individuals or otherwise), Venture Capital Funds (Foreign or Indian), alternative investment funds, foreign portfolio investors (including foreign institutional investors), Indian and/or bilateral and/or multilateral financial institutions, Non-Resident Indians, stabilizing agents, State Industrial Development Corporations, Insurance Companies, Provident Funds, Pension Funds, Development Financial Institutions and /or any other categories of investors whether or not such investors are members of the company (collectively referred to as the investors), as may be decided by the Board at its discretion and permitted under applicable laws and regulations for an aggregate amount not exceeding Rs.300 crores (Rupees Three Hundred Crores only) or equivalent thereof in any foreign currency, inclusive of such premium as may be fixed on such securities at such time(s), in such a manner and on such terms and conditions including security, rate of interest, as may be deemed appropriate by the Board in its absolute discretion, including the discretion to determine the categories of investors to whom offer, issue and allotment shall be made to the exclusion of other categories of investor at the time of such offer, issue and allotment considering the prevailing market conditions and other relevant factors and wherever necessary in consultation with the lead manager(s) and/or underwriter(s) and/or other advisor(s) for such issue."



"RESOLVED FURTHER THAT in pursuance of the aforesaid resolution:

- a) the Securities to be so created, offered, issued and allotted shall be subject to the provisions of the Memorandum and Articles of Association of the Company; and
- b) the Equity Shares that may be issued by the Company shall rank pari passu with the existing Equity Shares of the Company in all respects."

"RESOLVED FURTHER THAT any issue of Eligible Securities made by way of a QIP under Chapter VI of ICDR Regulations shall be at such price which is not less than the price determined in accordance with the pricing formula provided under Chapter VI of the ICDR Regulations ('QIP Floor Price'). Furthermore, the Board may, at its absolute discretion, also offer a discount of not more than 5% (five per cent) or such other percentage as may be permitted under applicable law to the QIP Floor Price."

"RESOLVED FURTHER THAT price determined for issuance of Eligible Securities through a QIP under Chapter VI of the ICDR Regulations shall be subject to appropriate adjustments as per the provisions of Regulation 176(4) of the ICDR Regulations, as may be applicable."

"**RESOLVED FURTHER THAT** in the event the proposed issuance of Securities is undertaken by way of a QIP in terms of Chapter VI of the ICDR Regulations (hereinafter referred to as "Eligible Securities" within the meaning of the ICDR Regulations), the allotment of Eligible Securities (or any combination of Eligible Securities as may be decided by the Board) shall be completed within 365 days from the date of passing of this resolution or such other time as may be allowed under the ICDR Regulations from time to time."

"RESOLVED FURTHER THAT in the event that "Eligible Securities" are issued to QIBs under Chapter VI of the SEBI ICDR Regulations, the relevant date for the purpose of pricing of the Equity Shares shall be the date of the meeting in which the Board decides to open the proposed issue of Equity Shares under Chapter VI of the SEBI ICDR Regulations."

"RESOLVED FURTHER THAT for the purpose of giving effect to any offer, issue or allotment of Securities, the Board be and is hereby severally authorized to take all the necessary steps, including preparation of the offer document for the issue, filing of the offer document with SEBI, ROC, Stock Exchanges, appointment of various intermediaries, determination of the terms of the issue, including the class of investors to whom the Securities are to be issued and allotted, the number of Securities to be issued in each tranche, issue opening and closing dates, issue price, premium / discount to the then prevailing market price, amount of issue, discount to issue price to a class of investors (including retail public, employees and existing shareholders), flexibility of part payment at the time of application by a class of investors (such as retail public, employees and existing shareholders) including through Application Supported by Blocked Amount ("ASBA") and payment of balance amount on allotment of Securities, exercise of a green-shoe option, if any, listing on one or more stock exchanges as the Board deems fit and to do all such acts, deeds, matters and things and execute such deeds, documents and agreements, as it may, in its absolute discretion, deem necessary, proper or desirable, and to settle or give instructions or directions for settling any questions, difficulties or doubts that may arise in this regard, and the transfer, allotment and utilization of the issue proceeds, and to accept and to give effect to such modifications, changes, variations, alterations, deletions, additions as regards the terms and conditions, as it may in its absolute discretion, deem fit and proper in the best interests of the Company, without requiring any further approval of the Members."

"RESOLVED FURTHER THAT the Board or any committee thereof be and is hereby authorized to engage / appoint lead managers, underwriters, guarantors, depositories, custodian, registrar, stabilizing agent, trustees, bankers, advisors and all such agencies as may be involved or concerned in such offerings of securities and to remunerate them by way of commission, brokerage, fee or the like and also to enter into and execute all such arrangement, agreements, memoranda, documents etc with such agencies and to seek the listing of such securities on one or more national and/or international stock exchange(s)."

"**RESOLVED FURTHER THAT** all or any of the powers conferred on the Company and the Board vide this resolution may be exercised by the Board or by any Committee of the Board or by any one or more Directors of the Company as may be delegated by the Board, with power to sub-delegate to any officer(s) of the Company, as the Board may in its absolute discretion decide in this behalf."

4. Remuneration of Cost Auditor

To consider and if thought fit, to pass with or without modifications, the following resolutions as an **ORDINARY RESOLUTION (S):**-



"RESOLVED THAT pursuant to the provisions of Section 148 and all other applicable provisions, if any, of the Companies Act, 2013 and the Companies (Audit and Auditors) Rules, 2014 (including any statutory modification(s) or re-enactment thereof, for the time being in force), the remuneration of Rs. 3,00,000/- (Rupees Three Lakhs only) plus applicable taxes and reimbursement of out of pocket expenses for the Financial Year 2020-21 as approved by the Board of Directors on the recommendation of Audit Committee, to be paid to M/s. M.K. Singhal & Co., Cost Accountants (Firm Registration No. 00074) to conduct the audit of the cost records of the Company be and is hereby ratified and confirmed."

"RESOLVED FURTHER THAT the Board of Directors of the Company be and is hereby authorised to do all acts and take all such steps as may be necessary, proper or expedient to give effect to this resolution."

By Order of the Board For Uttam Sugar Mills Limited

(G. RAMARATHNAM) CHIEF – LEGAL AND CORPORATE AFFAIRS & COMPANY SECRETARY Membership No. FCS1021

Place : Noida Date : 14th August, 2020

NOTES:

- 1. In view of COVID-19 pandemic outbreak, Ministry of Corporate Affairs allowed conducting Annual General Meeting through Video Conferencing (VC) or Other Audio Visual Means (OAVM) and dispensed with the requirement of personal presence of the members at the meeting. Accordingly, 25th Annual General Meeting (AGM) of the members will be held through VC/OAVM as allowed by the Ministry of Corporate Affairs through various circulars viz Circular No. 14/2020 dated April 08, 2020, Circular No. 17/2020 dated April 13, 2020 and Circular No. 20/2020 dated May 05, 2020 prescribing the procedures and manner of conducting the Annual General Meeting through VC/OAVM. Hence, members can attend and participate in the AGM through VC/OAVM only. The detailed procedure for participation in the meeting through VC/OAVM is as per note no. 24 and available at the Company's website i.e. www.uttamsugar.in.
- 2. Pursuant to the Circular No. 14/2020 dated April 08, 2020, issued by the Ministry of Corporate Affairs, the facility to appoint proxy to attend and cast vote for the members is not available for this AGM.
- **3.** Corporate Members are entitled to appoint authorised representatives to attend the AGM through VC/OAVM and participate thereat and cast their votes through e-voting.
- **4.** The attendance of the Members attending the AGM through VC/OAVM will be counted for the purpose of reckoning the quorum under Section 103 of the Companies Act, 2013.
- 5. The Register of Members and the Share Transfer Books of the Company will remain closed from Saturday, 19th September, 2020 to Friday, 25th September, 2020 (both days inclusive).
- 6. Any query relating to Accounts must be sent to Company's email id i.e., investorrelation@uttamsugar.in.
- 7. The Company has paid the Annual Listing Fees for the year 2020-21 to the following Stock Exchanges viz. BSE Limited and National Stock Exchange of India Limited on which the Company's Securities are presently listed.
- 8. The Securities & Exchange Board of India (SEBI) has mandated the submission of Permanent Account Number (PAN) by every participant in securities Market. Members holding shares in electronic form are therefore, requested to submit the PAN to their Depository Participants with whom they are maintaining their demat accounts. Members holding shares in physical form can submit their PAN details to the Company/Company's RTA.
- **9.** Members who hold shares in physical form in multiple folios in identical name or joint holding in the same order of names are requested to send their share certificates to our RTA for consolidation into a single folio.
- **10.** To prevent fraudulent transactions, members are advised to exercise due diligence and notify the Company of any change in address or demise of any member as soon as possible. Members are also advised not to leave their demat account(s) dormant for long. Periodic statement of holdings should be obtained from the concerned Depository Participant and holdings should be verified.
- 11. Pursuant to the circulars issued by Ministry of Corporate Affairs (MCA), the Notice of AGM alongwith Annual Report 2019-20 is being sent only through electronic mode to those Members whose email addresses are registered with the Company/ Depositories. Please take note that Notice and Annual Report 2019-20 has been



uploaded on the website of the Company at i.e. <u>www.uttamsugar.in</u>. The Notice can also be accessed from the websites of the Stock Exchanges i.e. BSE Limited and National Stock Exchange of India Limited at <u>www.bseindia.com</u> and <u>www.nseindia.com</u> respectively and the AGM Notice is also available on the website of Link Intime India Private Limited (agency for providing the Remote e-Voting facility).

- **12.** As per the green initiative of Ministry of Corporate Affairs (MCA), members are requested to provide their e-mail addresses to the Registrar & Share Transfer Agent of the Company namely Link Intime India Private Limited in order to receive the various Notices and other Notifications from the Company in electronic form.
- **13.** Explanatory Statement setting out all material facts relating to special businesses contained in item No. 3 to 4 as required under Section 102 of the Companies Act, 2013 is annexed hereto.

14. Login details for e-voting

In case the shareholder's email ID is already registered with the Company/its Registrar & Share Transfer Agent "RTA"/ Depositories, log in details for e-voting are being sent on the registered email address.

15. Process of those shareholders whose email ids are not registered

(i) In the case of Shares held in Physical mode

In case the shares are held in the physical mode and the shareholder has not registered his/her/their email address with the Company/its RTA/Depositories and/or not updated the Bank Account mandate for receipt of dividend, if any declared in future, the following instructions to be followed:

Kindly log in to the website of our RTA, Link Intime India Private Limited i.e. <u>www.linkintime.co.in.</u> Under Investor Services, go to Email/Bank detail Registration. Thereafter, fill in the details and upload the required documents and submit.

OR

(ii) In the case of Shares held in Demat mode

The shareholder may please contact the Depository Participant ("DP") and register the email address and/ or bank account details in the demat account as per the process followed and advised by the DP.

- 16. In compliance with the provisions of Section 108 of the Companies Act, 2013 read with Rule 20 of the Companies (Management and Administration) Rules, 2014 as amended upto date and Regulation 44 of SEBI (Listing Obligations and Disclosure Requirements) Regulations, 2015, and the Circulars issued by the Ministry of Corporate Affairs dated April 08, 2020, April 13, 2020 and May 05, 2020 the Company is pleased to provide facility of voting through electronic means i.e. remote e-voting in respect of the business(es) to be transacted at the 25th Annual General Meeting (AGM) as well as e-voting system on the date of the AGM. For this purpose, the Company has entered into an agreement with Link Intime India Private Limited for facilitating voting through electronic means, as the authorised agency.
- 17. The voting rights of members shall be in proportion to their shares in the paid up equity share capital of the Company as on the cut-off date/record date i.e. Friday, 18th September, 2020. Members whose names are recorded in the Register of Members or in the Register of Beneficial Owners maintained by the Depositories as on the Cut-off date shall be entitled to avail the facility of remote e-voting as well as e-voting system on the date of the AGM. Any recipient of the Notice, who has no voting rights as on the Cut-off date, shall treat this Notice as intimation only.
- **18.** The facility for voting through e-voting shall also be made available at the Meeting & Members attending the meeting who has not already cast their vote by remote e-voting shall be able to vote at the meeting through e-voting.
- **19.** The remote e-voting period commences on Monday, 21st September, 2020 (9.00 am) and ends on Thursday, 24th September, 2020 (5.00 pm). During this period members of the Company holding shares either in physical form or in dematerialized form, as on the cut-off date/record date i.e. Friday, 18th September, 2020 may cast their vote electronically. The remote e-voting module shall be disabled by Link Intime India Private Limited for voting thereafter.
- **20.** Mr. Naveen Kumar Rastogi, Practicing Company Secretary (Membership No. 3685) has been appointed as the Scrutinizer to scrutinize the remote e-voting process as well as the e-voting system on the date of the AGM, in a fair and transparent manner.
- **21**. The results of voting will be declared within 48 hours from the conclusion of the AGM and the Resolutions will be deemed to be passed on the date of the AGM, subject to receipt of requisite number of votes. The declared Results, alongwith the Scrutinizer's Report, will be available forthwith on the Company's corporate



website i.e. <u>www.uttamsugar.in</u> under the section 'Investors Lounge' as well as on the website of Link Intime India Private Limited. Such results will also be forwarded to the National Stock Exchange of India Limited & BSE Limited.

22. In case of any concern related to e-voting, the members may contact Mr. G. Ramarathnam (Chief - Legal and Corporate Affairs & Company Secretary of the Company) at the following address:

Uttam Sugar Mills Limited

A-2E, IIIrd Floor, C.M.A Tower, Sector-24 Noida -201301 (U.P.) Tel. :- 0120-4525000 Email: <u>investorrelation@uttamsugar.in.</u>

23. INSTRUCTIONS FOR REMOTE E-VOTING

1. Open web browser by typing the following URL: https://instavote.linkintime.co.in.

Those who are first time users of LIIPL e-voting platform or holding shares in physical mode have to mandatorily generate their own Password, as under:

- I. Click on "Sign Up" under 'SHARE HOLDER' tab and register with your following details:
 - A. User ID: Enter your User ID
 - Shareholders/members holding shares in CDSL demat account shall provide 16 Digit Beneficiary ID
 - Shareholders/members holding shares in NSDL demat account shall provide 8 Character DP ID followed by 8 Digit Client ID
 - Shareholders/members holding shares in physical form shall provide Event No + Folio Number registered with the Company.
 - **B. PAN:** Enter your 10-digit Permanent Account Number (PAN). Members who have not updated their PAN with the Depository Participant (DP)/Company shall use the sequence number provided to you.
 - **C. DOB/DOI:** Enter the Date of Birth (DOB) / Date of Incorporation (DOI) (As recorded with your DP / Company in DD/MM/YYYY format)
 - **D. Bank Account Number:** Enter your Bank Account Number (last four digits), as recorded with your DP/Company.

Notes:

- Shareholders/members holding shares in CDSL demat account shall provide either 'C' or 'D', above.
- Shareholders/members holding shares in NSDL demat account shall provide 'D', above.
- Shareholders/members holding shares in physical form but have not recorded 'C' and 'D', shall provide their Folio number in 'D' above.
- II. Set the password of your choice (The password should contain minimum 8 characters, at least one special Character (@!#\$&*), at least one numeral, at least one alphabet and at least one capital letter).
- III. Click "confirm" (Your password is now generated).

NOTE: If Shareholders/members are holding shares in demat form and have registered on to e-Voting system of LIIPL at <u>https://instavote.linkintime.co.in</u>, and/or voted on an earlier event of any company then they can use their existing password to login.

- 2. Click on 'Login' under 'SHARE HOLDER' tab.
- 3. Enter your User ID, Password and Image Verification (CAPTCHA) Code and click on 'Submit'.
- 4. After successful login, you will be able to see the notification for e-voting. Select 'View' icon.
- 5. E-voting page will appear.
- 6. Refer the Resolution description and cast your vote by selecting your desired option **'Favour / Against'** (If you wish to view the entire Resolution details, click on the **'View Resolution'** file link).
- 7. After selecting the desired option i.e. Favour / Against, click on **'Submit'**. A confirmation box will be displayed. If you wish to confirm your vote, click on **'Yes'**, else to change your vote, click on **'No'** and accordingly modify your vote.



- 8. Institutional shareholders (i.e. other than Individuals, HUF, NRI etc.) and Custodians are required to log on the e-voting system of LIIPL at <u>https://instavote.linkintime.co.in</u> and register themselves as 'Custodian / Mutual Fund / Corporate Body'. They are also required to upload a scanned certified true copy of the board resolution /authority letter/power of attorney etc. together with attested specimen signature of the duly authorised representative(s) in PDF format in the 'Custodian / Mutual Fund / Corporate Body' login for the Scrutinizer to verify the same.
- 9. If you have forgotten the password:
 - > Click on 'Login' under 'SHARE HOLDER' tab and further Click 'forgot password?'
 - > Enter User ID, select Mode and Enter Image Verification (CAPTCHA) Code and Click on 'Submit'.
 - In case shareholders/members is having valid email address, Password will be sent to his / her registered e-mail address.
 - Shareholders/members can set the password of his/her choice by providing the information about the particulars of the Security Question and Answer, PAN, DOB/DOI, Bank Account Number (last four digits) etc. as mentioned above.
 - The password should contain minimum 8 characters, at least one special character (@!#\$&*), at least one numeral, at least one alphabet and at least one capital letter.
 - It is strongly recommended not to share your password with any other person and take utmost care to keep your password confidential.

10. General Guidelines for shareholders:

- For shareholders/members holding shares in physical form, the details can be used only for voting on the resolutions contained in the Notice.
- During the voting period, shareholders can login any number of time till they have voted on the resolution(s) for a particular "Event".
- Shareholders holding multiple folios/demat account shall choose the voting process separately for each of the folios demat account.
- In case the shareholders have any queries or issues regarding e-voting, please refer the Frequently Asked Questions ("FAQs") and Instavote e-Voting manual available at https://instavote.linkintime.co.in under Help section or write an email to enotices@linkintime.co.in or Call us :- Tel : 022 49186000.

24. INSTRUCTIONS FOR MEMBERS TO ATTEND THE ANNUAL GENERAL MEETING THROUGH INSTAMEET (VC/OAVM) ARE AS UNDER:

Shareholders/Members are entitled to attend and participate in the Annual General Meeting through VC/OAVM provided by Link Intime by following the below mentioned process.

- 1. Facility for joining the Annual General Meeting through VC/OAVM shall open 15 minutes before the time scheduled for the Annual General Meeting and shall be kept open till the expiry of 15 minutes after the schedule time on first come first basis.
- 2. Shareholders/Members with >2% shareholding, Promoters, Institutional Investors, Directors, KMPs, Chairpersons of Audit Committee, Nomination and Remuneration Committee, Stakeholders Relationship Committee and Auditors etc. may be allowed to the meeting without restrictions of first come first basis.
- 3. Shareholders/ Members will be provided with InstaMeet facility wherein Shareholders/ Member shall register their details and attend the Annual General Meeting as under:
 - a) Open the internet browser and launch the URL: <u>https://instameet.linkintime.co.in</u>
 - Select the "Company" and 'Event Date' and register with your following details:-
 - A. Demat Account No. or Folio No.: Enter your 16 digit Demat Account No. or Folio No
 - Shareholders/ members holding shares in CDSL demat account shall provide 16 Digit Beneficiary ID
 - Shareholders/members holding shares in NSDL demat account shall provide 8 Character DP ID followed by 8 Digit Client ID
 - Shareholders/members holding shares in **physical form shall provide** Folio Number registered with the Company.
 - **B. PAN:** Enter your 10-digit Permanent Account Number (PAN). Members who have not updated their PAN with the Depository Participant (DP)/Company shall use the sequence number provided to you.

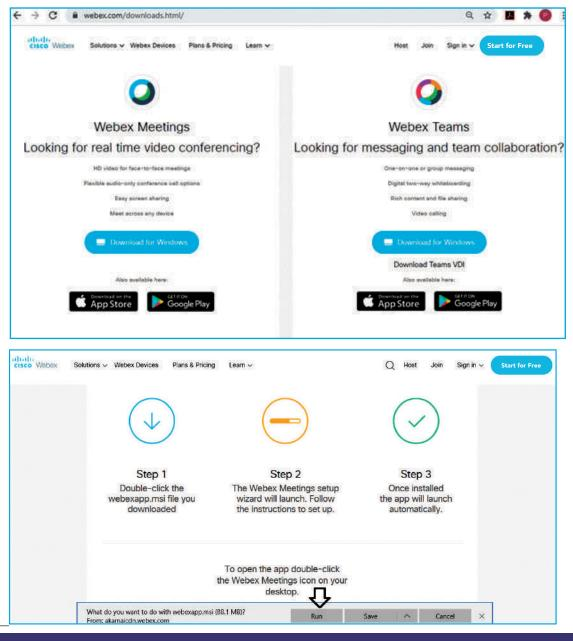


- C. Mobile No.: Enter your mobile number.
- D. Email ID: Enter your email id, as recorded with your DP/Company.
 - Click "Go to Meeting" (You are now registered for InstaMeet and your attendance is marked for the meeting).
 - Please refer the instructions (annexure) for the software requirements and kindly ensure to
 install the same on the device which would be used to attend the meeting. Please read the
 instructions carefully and participate in the meeting. You may also call upon the InstaMeet
 Support Desk for any support on the dedicated number provided to you in the instruction/
 InstaMeet website.

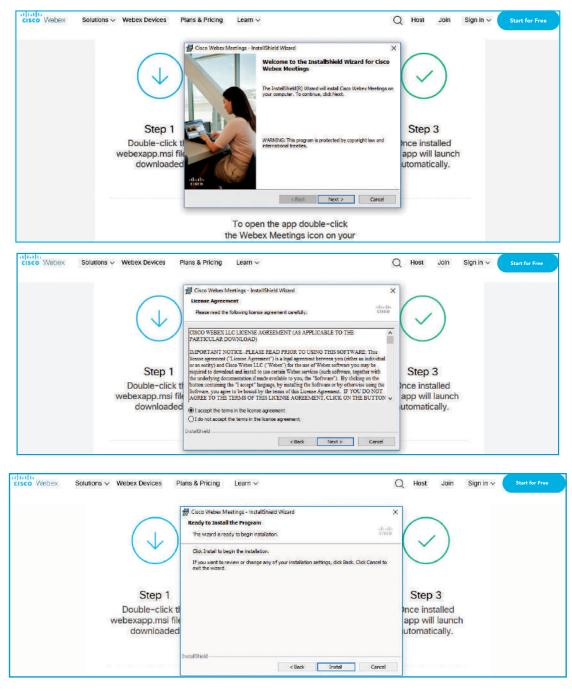
25. GUIDELINES TO ATTEND THE AGM PROCEEDINGS OF LINK INTIME INDIA PVT. LTD.: INSTAMEET

For a smooth experience of viewing the AGM proceedings of Link Intime India Pvt. Ltd. InstaMeet, shareholders and other members who are registered as speakers for the event are requested to download and install the Webex application in advance by following the instructions as under:

a) Please download and install the Webex application by clicking on the link <u>https://www.webex.com/</u><u>downloads.html/</u>







or

b) If you do not want to download and install the Webex application, you may join the meeting by following the process mentioned as under:

Step 1 Enter your First Name, Last Name and Email ID and click on Join Now.

- (A) If you have already installed the Webex application on your device, join the meeting by clicking on Join Now
- **(B)** If Webex application is not installed, a new page will appear giving you an option to either Add Webex to chrome or Run a temporary application.

Click on Run a temporary application, an exe file will be downloaded. Click on this exe file to run the application and join the meeting by clicking on **Join Now**





cisco Webex		
Event Information:		Epoilas : Mumbal Time
Event status: Date and time:	Join Event Now	
Duration:	You cannot join the e	event now because it has not started.
Description:	Last name: Email address:	Mention your First name, Last name and email address
By joining this event, you are accepting the Cisco Webex Terms of Service and Privacy Statement.	Event password:	[]
		- Join by browser NEW
		If you are the host, start your event.

26. INSTRUCTIONS FOR SHAREHOLDERS/MEMBERS TO REGISTER THEMSELVES AS SPEAKERS DURING ANNUAL GENERAL MEETING THROUGH INSTAMEET:

- 1. Shareholders who would like to speak during the meeting must register their request mentioning their name, demat account number/folio number, email id, mobile number 5 days in advance with the Company at <u>investorrelation@uttamsugar.in</u>.
- 2. Shareholders will get confirmation on first cum first basis depending upon the provision made by the Company.
- 3. Shareholders will receive "speaking serial number" once they mark attendance for the meeting.
- 4. Other shareholder may ask questions to the panellist, via active chat-board during the meeting.
- 5. Please remember speaking serial number and start your conversation with panellist by switching on video mode and audio of your device.

Note: Shareholders are requested to speak only when moderator of the meeting/ management will announce the name and serial number for speaking.

27. INSTRUCTIONS FOR SHAREHOLDERS/MEMBERS TO VOTE DURING THE ANNUAL GENERAL MEETING THROUGH INSTAMEET:

Once the electronic voting is activated by the scrutiniser during the meeting, shareholders/ members who have not exercised their vote through remote e-voting can cast the vote as under:

- 1. On the Shareholders VC page, click on the link for e-Voting "Cast your vote".
- 2. Enter Demat Account No. / Folio No. and OTP (received on the registered mobile number/ registered email Id) received during registration for InstaMeet and click on 'Submit'.
- 3. After successful login, you will see "Resolution Description" and against the same the option "Favour/ Against" for voting.
- 4. Cast your vote by selecting appropriate option i.e. "Favour/Against" as desired. Enter the number of shares (which represents no. of votes) as on the cut-off date under "Favour/Against".
- 5. After selecting the appropriate option i.e. "Favour/Against" as desired and you have decided to vote, click on "Save". A confirmation box will be displayed. If you wish to confirm your vote, click on "Confirm", else to change your vote, click on "Back" and accordingly modify your vote.
- 6. Once you confirm your vote on the resolution, you will not be allowed to modify or change your vote subsequently.

Note:

- Shareholders/Members who will be present in the Annual General Meeting through InstaMeet facility and have not casted their vote on the Resolutions through remote e-Voting and are otherwise not barred from doing so, shall be eligible to vote through e-Voting facility during the meeting. Shareholders/ Members who have voted through remote e-voting prior to the Annual General Meeting will be eligible to attend/participate in the Annual General Meeting through InstaMeet. However, they will not be eligible to vote again during the meeting.
- Shareholders/Members are encouraged to join the Meeting through Tablets/Laptops connected through broadband for better experience.
- Shareholders/Members are required to use Internet with a good speed (preferably 2 MBPS download stream) to avoid any disturbance during the meeting.



- Please note that Shareholders/Members connecting from Mobile Devices or Tablets or through Laptops connecting via Mobile Hotspot may experience Audio/Visual loss due to fluctuation in their network. It is therefore recommended to use stable Wi-Fi or LAN connection to mitigate any kind of aforesaid glitches.
- In case the shareholders/members have any queries or issues regarding e-voting, you can write an email to instameet@linkintime.co.in or contact on Tel: 022-49186175.
- **28.** Statutory records/registers (as may be applicable) shall be open for inspection at the Registered Office of the Company during normal business hours (9.00 am to 5.00 pm) on all working days, up to and including the date of the Annual General Meeting of the Company.
- **29.** Members are requested to always quote their Folio No. / Client ID & DP ID in all correspondence with the Company's Registrars and the Company. Members are requested to send all communications relating to shares to the Registrar and Share Transfer Agent of the Company at the following address:-

Link Intime India Private Limited

Noble Heights, 1st floor, Plot No. NH-2, C-1 Block, LSC, Near Savitri Market, Janakpuri, New Delhi-110058. Tel. :- 011-4141 0592-94, Telefax:- 011-4141 0591 Email: <u>delhi@linkintime.co.in</u>

RE-APPOINTMENT / APPOINTMENT OF DIRECTORS (ANNEXURE TO NOTICE)

(A brief resume/particulars in respect of the proposed Re-appointment of Director is given below in terms of Regulation 36(3) of SEBI (LODR), 2015)

Name	Mr. Raj Kumar Adlakha				
DIN	00133256				
Date of Birth	22 nd January, 1956				
Date of Appointment in the Board	28 th July, 1998				
Qualifications	B.E.(Mech.)				
Experience	Mr. Adlakha is having more than 41 years of industrial experience in managing the operations of industrial undertakings. He started his career in 1979 by joining his family business of manufacturing parts for sugar mill machinery and expanded the business to carry out turnkey sugar mill projects. He was instrumental in setting up of our four sugar manufacturing units, Co-generation Unit and one Distillery Unit under his leadership.				
Directorship held in other Listed Companies	NIL				
Membership in Committee across other Listed Companies	NIL				
Number of Shares held in the Company	16,24,610 Equity Shares				
Terms and conditions of appointment / re-appointment along with details of remuneration sought to be paid	There is no change in the terms of appointment of Mr. Raj Kumar Adlakha.				
Remuneration last drawn	Rs. 525.01 Lakhs				
The number of Meetings of the Board attended	5				
Relationship with other Directors, KMP and Manager	None				



Details of Shareholding of Non-Executive Directors of the Company (Pursuant to Regulation 36(3) of SEBI (LODR), 2015)

S. No.	Name of Directors	No. of Equity Shares
1	Dr. R. Vasudevan	Nil
2	Mr. G. S. Matta	Nil
3	Mr. N. K. Sawhney	Nil
4	Mrs. Rutuja Rajendra More	Nil

EXPLANATORY STATEMENT PURSUANT TO SECTION 102(1) OF THE COMPANIES ACT, 2013 ANNEXED AND FORMING PART OF THE NOTICE

Item No. 3

The Shareholders at their 24th Annual General Meeting ("AGM") held on 20th September, 2019 had inter alia approved the Special Resolution for further issue of securities. However, due to adverse market conditions and covid-19 pandemic further issue of securities could not be done. It is, therefore, proposed to have enabling approvals to raise funds (as and when required) through issue of securities (convertible / non-convertible) by way of private/ public offering including through Qualified Institutional Placement ("QIP"), to Qualified Institutional Buyers ("QIBs") and/or other persons for an amount not exceeding Rs.300 Crores (Rupees Three Hundred Crores only) on such terms and conditions and price as may be determined by the Board. Section 62(1)(c) of the Companies Act, 2013 provides, inter-alia, that where it is proposed to increase the subscribed share capital of the Company by issue of further Securities, such further Securities can be offered to any persons. Hence, approval of shareholders is sought by way of Special Resolution and this resolution will be an enabling resolution authorizing the Board to decide as and when it is appropriate to proceed with the offering. The funds raised from the issue will augment the Company's capital base and financial position, and the funds are proposed to be utilized towards the growth of the business, capital expenditure, repayment of loans and working capital requirements / other general corporate purposes of the Company.

The Board of Directors recommends the resolutions as set out in the Item No. 3 for approval of Members by way of Special Resolutions.

None of the Directors and Key Managerial Personnel of the Company including their relatives are concerned or interested, financially or otherwise in the resolutions.

Item No. 4

The Board on the recommendation of the Audit Committee, has approved the re-appointment and remuneration of M/s M. K. Singhal & Co., the Cost Accountants as the Cost Auditors to conduct the audit of the cost records of the Company for the Financial Year 2020-21 as per the following details:

Product	Factory
Sugar	Libberheri Unit, Barkatpur Unit, Khaikheri Unit & Shermau Unit
Power	Libberheri Unit, Barkatpur Unit, Khaikheri Unit & Shermau Unit
Ethanol Distillery	Barkatpur Unit & Libberheri unit

In accordance with the provisions of Section 148 of the Act read with the Companies (Audit and Auditors) Rules, 2014 as amended upto date, the remuneration payable to the Cost Auditors for the Financial Year 2020-21 is to be ratified by the shareholders by way of an Ordinary Resolution.

The Board of Directors recommends the resolutions as set out in the Item No. 4 for approval of Members by way of Ordinary Resolutions.



None of the Directors and Key Managerial Personnel of the Company including their relatives is concerned or interested, financially or otherwise in the resolutions.

By Order of the Board For Uttam Sugar Mills Limited

(G. RAMARATHNAM) CHIEF – LEGAL AND CORPORATE AFFAIRS & COMPANY SECRETARY Membership No. FCS-1021

Place : Noida Date : 14th August, 2020

Registered Office: Village Libberheri, Tehsil Roorkee, Distt. Haridwar, Uttarakhand. CIN: L99999UR1993PLC032518 Website: <u>www.uttamsugar.in</u>



Director's Report

YOUR HANDS DESERVE UTTAM PROTECTION

Presenting Hand Sanitizer range from Uttam Health. Based on WHO (World Health Organisation) recommended formula, it makes for best hand-care against any spread of germs and eliminates cross-infection. That leaves your hands feeling soft, refreshed and well protected.

Ethanol 80.00% v/v

Glycerol IP 1.45% v/v

Hydrogen Peroxide 0.125% v/v





Directors' Report

То

The Shareholders of the Company,

Your Directors take pleasure in presenting this Twenty Fifth Annual Report together with the Audited Annual Financial Statements for the year ended 31st March, 2020.

FINANCIAL RESULTS

The financial results of the Company for the year ended on 31st March, 2020 are as under:-

	(Rs. in	(Rs. in Lakhs)		
DETAILS	Year ended	Year ended		
	31.03.2020	31.03.2019		
Revenue from Operations	1,64,482.61	1,22,813.51		
Profit before Depreciation & Tax	11,365.76	10,034.80		
Less:				
Depreciation	2,923.56	2,663.22		
Profit before Tax	8,442.20	7,371.58		
Less: Provision for Taxation				
Current Tax	1,497.50	1,646.00		
Deferred Tax (net of MAT credit entitlement)	1,586.93	(91.06)		
Income Tax for Earlier Years	195.21	4.73		
Profit after Tax	5,162.56	5,811.91		
Total Other Comprehensive Income	(66.18)	11.32		
Profit for the Year after comprehensive income	5,096.38	5,823.23		
Add: Balance brought forward from Previous Year	4,353.31	(1,469.92)		
Amount carried to Reserves	-	-		
Surplus transferred to Balance Sheet	9,449.69	4,353.31		

PERFORMANCE OF THE COMPANY

During the year under review, your Company's Revenue from Operations was Rs. 1,64,482.61 Lakhs as compared to Rs. 1,22,813.51 Lakhs in the previous financial year. Company's Profit after comprehensive income was Rs. 5,096.38 Lakhs as compared to Rs. 5,823.23 Lakhs in the previous financial year.

REVIEW OF OPERATIONS

Sugar Division

Operational data of the Company for the financial year 2019-20 and 2018-2019 are as under:

Financial Year	Cane crushed (In Lakhs Qtls.)	Sugar produced (In Lakhs Qtls.)	Recovery %
2019-2020	340.64	40.40	11.86
2018-2019	341.02	39.86	11.69

Following are the season wise data of Cane crushed and Sugar produced:

Crushing Season	Cane crushed (In Lakhs Qtls)	Sugar produced (In Lakhs Qtls)	Recovery %
2019-2020	383.02	45.00	11.75*
2018-2019	330.85	39.24	11.86

* Equivalent to C Heavy Molasses -12.18%

Note: During the season 2019-20, One of the Unit operated with B heavy Molasses while in 2018-19 all the Units were operated with C Heavy molasses.



The Company registered a gross turnover of Sugar of Rs. 1,30,497.75/- Lakhs for the year ended 31st March, 2020 against Rs. 1,02,327/- Lakhs for the year ended 31st March, 2019– an increase of gross turnover of 27.53 %. The net sales realization at Rs. 3038 per qtl for Current year ending 31st March, 2020 was lower as compared to Rs. 3,126 per qtl for the previous year ended 31st March, 2019.

Net Sales realisation for Domestic sales were Rs. 3356/- qtl as against Rs. 3174/- qtl and in case of Export sales net realisation during 2019-20 were Rs. 1969/- qtl as against 1935/- qtl in previous financial year. During the year export sales was 23% of total sales while during previous year it was 4% of total sales.

During the financial year, the Company commenced its crushing in all units i.e. Libberheri, Barkatpur, Khaikheri & Shermau in 2nd week of November 2019. The results were better as compared to previous season in terms of recovery mainly due to optimum mix of better cane varieties as well as better cane management.

The Company's aggregate sugar cane crushing was all time high at 383.02 Lakhs qtls during the season 2019-20 as against 330.85 Lakhs qtls in 2018-19. The Company had a recovery of 11.75% (Equivalent to C Heavy 12.18%) as against 11.86% in previous season.

The recovery was better (Equivalent to C Heavy mainly due to optimum mix of better cane varieties, varietal replacement and better cane management. The Company continued to focus on cane development activities, comprising of varietal replacement with proven high sugared varieties, change in pattern of sowing, ratoon management, encouraging use of Bio – fertilizers, Bio-pesticides, soil testing activities etc. and modern agricultural practices due to which the recovery and crushing is expected to further improve in the coming season. Apart from these activities, company is further strengthening the cane development activities by way of development of in-house agri research centre, integrated pest management programme, soil testing facilities, encouraging use of Bio-fertilizers and Bio-pesticides and training facilities for the farmers & cane development staff.

The Uttar Pradesh and Uttarakhand Government have announced State Advised Price (SAP) for sugarcane at Rs.315/per qtl (Rs 325/- per qtl for early variety) and Rs. 317 per qtl (Rs 327/- per qtl for early variety) respectively for season 2019-20.

Co-generation Division

During the period under review, your company produced 2,680.70 Lakhs KWH units of power as compared to 2,773.90 Lakhs KWH units of power in the year 2018-2019. Out of total production, your company exported 1,399.13 Lakhs KWH units to UPPCL/UPCL for a total amount of Rs.4,955 Lakhs against 1,443.03 Lakhs KWH for an amount of Rs. 7,332 Lakhs in the previous year. The main reason of decrease in power revenue is due to power tariffs reduced by the UP Govt with effect from 1st April 2019.

REC is an additional source of Revenue to your company. During the year 2019-20 Company traded 32,581 units of REC for Rs. 541 Lakhs.

Distillery Division

Your company has a Distillery with an installed capacity of 150 KLPD at Barkatpur (Distt. Bijnor) in the State of Uttar Pradesh. During the year under review 293.56 Lakhs bulk litres (BL) of industrial alcohol produced as compared to 233.64 Lakhs bulk litres in the year 2018-19 and your company sold 296.55 Lakhs bulk litres industrial alcohol (including Ethanol) as compared to 232.97 Lakhs bulk litres in the previous year.

CO2 gas produced and sold of 24.09 Lakhs kg amounting to Rs 60.64 Lakhs during the Year as compared to production and sales of 21.17 Lakhs kg amounting to Rs 55.88 Lakhs in the previous year ending 31st March 2019.

Future Outlook

Sugar industry Association is requesting on continuous basis to the State/Central Government for fixing cane price on the basis of revenue sharing formula. Sugar prices were stable during the year because of monthly quota system introduced by the Government of India w.e.f. June 2018 onwards.

Central government has taken certain steps to stabilize the price of sugar like:

- MAXIMUM ADMISSIBLE EXPORT QUANTITY (MAEQ)- In view of the inventory levels with the sugar industry and to facilitate achievement of financial liquidity, Maximum Admissible Export Quantity (MAEQ) have been fixed for sugar season 2019-20 – (60 Lakhs M.T.) and MIEQ (Minimum Indicative export quantity) for sugar season 2018-19 – (50 Lakhs M.T.) by Government of India.
- The central government with a view to facilitate export of sugar during the season 2019-20 thereby improving the liquidity position of sugar mills enabling them to clear the cane dues of farmers of sugar season 2019-20,



hereby notifies the scheme for providing assistance to sugar mills for expense on marketing cost including handling, upgrading and other processing cost which details are as under:-

	Total - Rs. 10448/- M.T.
c) Ocean Freight	- Rs. 2620/- M.T.
b) Internal Transport & Freight charges including loading & unloading	- Rs. 3428/- M.T.
a) For marketing including handling & processing cost	- Rs. 4400/- M.T.

- Quantity restriction (On monthly basis) imposed on sale of sugar from June 18 Onwards. It is being continued.
- Creation of Buffer stock of 3 million tonnes of sugar to help industry deal with over production of sugar from 1st July 2018. Over production has led to a crash in prices leading to poor liquidity resulting arrears of cane dues. Carrying cost of the buffer stock will be reimbursed by the Central Government. Later on extended for the period from August 2019 to July 2020 & buffer stock increased for 3 million tones to 4 million tones for whole of the country.
- To help industry deal with crisis of low sugar realisation rates and help them to clear the cane dues, Central Government have extended support by fixing Minimum selling price at Rs. 31/- per kg from Feb.2019 onwards.

However, there will be gap of demand and supply quantity of sugar in India due to over production of sugar.

Ethanol Sector

During the year, CCEA has approved the following for the sugar season 2019-20 during ethanol supply period from 1st December 2019 to 30th November 2020:

- Fixing of ex-mill price of ethanol derived out of C-heavy molasses to Rs.43.75 per litre (from prevailing price of Rs. 43.46 per litre). Additionally, GST and transportation charges will also be payable.
- Fixing of ex-mill price of ethanol derived from B-heavy molasses / sugarcane juice / damaged food grains are as under:- sugar cane juice/sugar/sugar syrup Rs. 59.48/- per litre from prevailing price of Rs. 59.19/- per litre. B Heavy Molasses –Rs. 54.27/- per litre from prevailing at Rs. 52.43/- per litre. Damaged food grain Rs. 50.36/- per litre from prevailing price of Rs. 47.63/- per litre.
 - For augmentation of ethanol production capacity by setting up of new distilleries attached with their sugar mills including capacity expansion of existing distillery and for increasing ethanol production capacity by way of installation of incineration boilers or by adoption of any other method approved by CPCB for zero liquid discharge. Government will provide interest subvention @ 6% per annum or 50% of rate of interest charged by bank whichever is lower on the loan sanctioned & disbursed by banks for 5 years.
 - Central & State Government allow distilleries for manufacturing of hand sanitizer.

DIVIDEND

The Company has generated profits during the current financial year but in view of the losses incurred in the previous financial years and carried forward losses, your Directors are unable to recommend any dividend.

SHARE CAPITAL

The paid-up equity share capital outstanding as on 31st March, 2020 was Rs. 38.14 Crore. During the year under review, the Company has not issued any Shares including shares with Differential Voting Rights/ Stock Options/Sweat Equity etc.

PRODUCTION OF HAND SANITIZER/CAPACITY ADDITION/EXPANSION

On account of COVID-19 pandemic, your company has started manufacturing of Hand sanitizers & other related products at the Barkatpur and Libberheri Unit of the company after obtaining necessary approvals from the statutory authorities. This resulted in improvement in the performance of the Company.

Further, the Company is establishing incineration boiler of 60TPH capacity at Barkatpur unit (Distillery) of the company. This will enable the company to produce ethanol throughout the year as against 270 days at present and will lead to higher production of Ethanol by 33% (appx.). It is expected that the incineration boiler will be commissioned during the current sugar season 2020-21.

Apart from Incineration Boiler, MEE (Multi Effect Evaporator) and 10 MW Turbine are also being installed at Barkatpur Distillery Unit.

Your company is also establishing a Distillery with a capacity of 50 KLPD at Libberheri unit alongwith installation of Incineration Boiler of 20 TPH capacity. After commissioning of the Distillery, the ethanol production capacity will



be improved by 175 Lacs BL p.a. It is expected that Distillery will be commissioned by the end of the third quarter of financial year 2020-21.

DEPOSITS

Your Company has neither accepted nor renewed any deposit within the meaning of Section 73 of the Companies Act, 2013 read with Companies (Acceptance of Deposits) Rules, 2014. There were no unclaimed deposits at the end of Financial Year i.e. 31st March, 2020.

DIRECTORS / KEY MANAGERIAL PERSONNEL (KMP)

In accordance with the provisions of the Companies Act, 2013 and the Articles of Association of the Company, Mr. Raj Kumar Adlakha, Managing Director (DIN: 00133256) of the Company is liable to retire by rotation and being eligible, offers himself for re-appointment. Brief profile of Mr. Raj kumar Adlakha (Managing Director) and Other disclosure as stipulated under Regulations 36(3) of SEBI (Listing Obligations and Disclosure Requirements) Regulations, 2015 is given as Annexure to the Notice convening the Annual General Meeting.

The Board recommends the re-appointment of Mr. Raj Kumar Adlakha as Director in the ensuing AGM of the Company.

During the year under review, Mr. Amir Singh Yadav was appointed as Nominee Director of Punjab National Bank on the Board of the Company w.e.f 07th August, 2019. However, Mr. Amir Singh Yadav has resigned w.e.f 24th July, 2020 on account of withdrawal of nomination by Punjab National Bank.

Further, the term of Independent Directors viz Dr. R. Vasudevan and Mr. G. S. Matta is going to expire after Conclusion of this Annual General Meeting. In compliance of provisions of section 149 of the Companies Act, 2013 and SEBI (Listing Obligations and Disclosure Requirements) Regulations, 2015, necessary steps are being taken to appoint new Directors in place of retiring Directors to have the optimum combination of Directors on the Board.

All the Directors have made necessary disclosures as required under the various provisions of the Companies Act, 2013 and SEBI (Listing Obligations and Disclosure Requirements) Regulations, 2015.

DIRECTORS' RESPONSIBILITY STATEMENT

The Board of Directors acknowledges the responsibility for ensuring compliance with the provisions of Section 134(3) (c) read with Section 134(5) of the Companies Act, 2013 and state that:

- i. in the preparation of the Annual Accounts for the year ended 31st March, 2020, the applicable Accounting Standards have been followed along with proper explanation relating to material departures; if any;
- ii. they have selected appropriate accounting policies and have applied them consistently and made judgments and estimates that are reasonable and prudent so as to give a true and fair view of the state of affairs of the Company as at 31st March, 2020 and of the profits of the Company for the year ended on that date;
- iii. they have taken proper and sufficient care for the maintenance of adequate accounting records in accordance with the provisions of this Act for safeguarding the assets of the company and for preventing and detecting fraud and other irregularities;
- iv. they have prepared the annual accounts on a 'going concern' basis;
- v. they have laid down internal financial controls to be followed by the Company and that such internal financial controls are adequate and were operating effectively; and
- vi. they have devised proper systems to ensure compliance with the provisions of all applicable laws and that such systems were adequate and operating effectively.

AUDITORS

In accordance with the applicable provisions of the Act, the members of the Company at their 22nd AGM held in the year 2017 had appointed M/s SSVS & Co., Chartered Accountants, (Firm Registration No. 021648C), as the Statutory Auditors of the Company to hold office from 22nd AGM till the conclusion of 27th AGM to be held in the calendar year 2022.

Auditors' Observations

Your Directors wish to clarify the observations reported by the Statutory Auditors as under:-

- 1. Regarding observation in Para 1 of Annexure 'A' to the Report relating to the title deeds of the immovable property not in the name of the Company in few cases, your Directors wish to state that the necessary action is being taken by the Company for registration of such immovable property in the name of the Company.
- 2. Regarding observation in Para 8 of Annexure 'A' to the Report, there are no delays in the repayment of interest/ installments to the Bank/Others. However, relating to delays in the repayment of interest/principal amount of the soft loan due to Govt. of Uttarakhand, your Directors wish to state that company has made a representation to the State Govt. for waiver of the loan alongwith interest, which is under consideration.



COST AUDITORS

As per the requirements of the Section 148 of the Act read with the Companies (Cost Records and Audit) Rules, 2014 as amended from time to time, your Company is required to maintain cost records and accordingly, such accounts are made and records have been maintained. The Board on the recommendation of the Audit Committee has re-appointed M/s M. K. Singhal & Company (Firm Regn. No. 00074), Cost Accountants, to audit the Cost Accounting records relating to Sugar, Co-generation and Ethanol Distillery for the Financial Year 2020-21.

In accordance with the provisions of Section 148 of the Companies Act, 2013 read with the Companies (Audit and Auditors) Rules, 2014, the remuneration payable to the Cost Auditors has to be ratified by the members of the Company. The Board recommends the same for approval of members in the ensuing Annual General Meeting.

SECRETARIAL AUDIT REPORT

Pursuant to the provisions of Section 204 of the Companies Act, 2013 read with Companies (Appointment and Remuneration of Managerial Personnel) Rules, 2014, amended upto date and other applicable provisions, if any, M/s N. K. Rastogi & Associates (Firm Regn. No. 3785), Practicing Company Secretaries conducted the Secretarial Audit of the Company for the Financial Year 2019-20. The Secretarial Audit Report for the financial year ended 31st March, 2020 is attached and marked as **"Annexure-I"** and forms part of the Board's Report. The Secretarial Auditors' Report does not contain any qualification, reservation or adverse remark.

MEETINGS

The details of Board Meetings and Committee Meetings held during the period under review are given in the Corporate Governance Report.

AUDIT COMMITTEE

The Company has in place Audit Committee as per the provisions of the Companies Act, 2013 and SEBI (Listing Obligations and Disclosure Requirements) Regulations, 2015. The details of terms of reference, composition of the Audit Committee, number and dates of meetings held, attendance of members and other details are given separately in the attached Corporate Governance Report. The Audit Committee satisfies the requirements of Section 177 of the Companies Act, 2013 read with Regulation 18 of SEBI (Listing Obligations and Disclosure Requirements) Regulations, 2015. All recommendations made by the Audit Committee during the year were accepted by the Board.

EXTRACT OF ANNUAL RETURN

The extract of the Annual Return as required under the provisions of Section 92 (3) of the Companies Act, 2013 read with Rule 12 of the Companies (Management and Administration) Rules, 2014, amended upto date, is annexed herewith and marked as **"Annexure-II"** to this Report. The extract of Annual Return is also available on the Company's website i.e. <u>www.uttamsugar.in</u> and weblink of the same is <u>http://www.uttamsugar.in/adminpanel/product_image/b8</u> <u>dd3df7e420c6e6c9a25fbe1f15138dannual-return-2020.pdf</u>

VIGIL MECHANISM/ WHISTLE BLOWER POLICY

Pursuant to the provisions of Section 177 of the Companies Act, 2013 read with Rules made thereunder and Regulation 22 of SEBI (Listing Obligations and Disclosure Requirements) Regulations, 2015, the Company has in place a whistleblower policy to deal with unethical behavior, victimization, fraud and other grievances or concerns, if any. The Policy allows the whistle-blowers to have direct access to the Chairman of the Audit Committee and also protects them from any kind of discrimination or harassment. The aforesaid policy can be accessed on the Company's website i.e. www.uttamsugar.in and weblink of the same is http://uttamsugar.in/adminpanel/product_image/944405c6b370a 929b0493f9264721ae6whistle-blower-&-vigil-mechanism.pdf.

NOMINATION & REMUNERATION COMMITTEE

Pursuant to the provisions of Section 178 of the Companies Act, 2013 read with Rules made thereunder and Regulation 19 of SEBI (Listing Obligations and Disclosure Requirements) Regulations, 2015, the Company has in place Nomination & Remuneration Committee and the details of terms of reference, composition, number & dates of meetings held, attendance and other details are given separately in the attached Corporate Governance Report.

The Board on the recommendation of Nomination & Remuneration Committee framed a policy i.e. Nomination and Remuneration Policy for selection and appointment of Directors, senior managerial personnel and their remuneration,

UTTAM

Uttam Sugar Mills Limited

including criteria for determining qualifications, positive attributes, independence of a director. The aforesaid policy can be accessed on the Company's website i.e. <u>www.uttamsugar.in</u> and weblink of the same is <u>http://uttamsugar.in/</u> <u>adminpanel/product_image/8ede3de06c7d2e26770be337f132fa1d4cec6a98-638d-46ee-9822-ca8a6f6a220a.pdf.</u>

ANNUAL EVALUATION OF BOARD PERFORMANCE

As per the provisions of the Companies Act, 2013 a formal annual evaluation needs to be done by the Board of its own performance and of its committees and other individual directors. Pursuant to the provisions of the Act and the Listing Regulations, the Board has carried out the annual performance evaluation of the Board, Independent Directors, Non-executive Directors, Executive Directors, Committees and the Chairman of the Board.

Accordingly, the above said evaluation was done based on criteria which includes among others, providing strategic perspective, Chairmanship of Board and Committees, attendance and preparedness for the meetings, contribution at meetings, effective decision making ability and role of the Committees. The detailed analysis of performance evaluation is incorporated under the head 'Nomination and Remuneration Committee' in the Corporate Governance Report.

PARTICULARS OF LOANS, GUARANTEES OR INVESTMENTS UNDER SECTION 186 OF THE COMPANIES ACT, 2013

The Company has not given any loan or made any investment or provided guarantee during the year under review in terms of section 186 of the Companies Act, 2013.

PARTICULARS OF CONTRACTS OR ARRANGEMENTS WITH RELATED PARTIES REFERRED TO IN SECTION 188(1) OF THE COMPANIES ACT, 2013

All related party transactions entered during the year are negotiated on an arms-length basis and are in the ordinary course of business. There have been no materially significant related party transactions entered by the Company with the promoters, directors and key managerial personnel of the Company. Further, the suitable disclosure as required in IND AS-24 regarding Related Party Transactions has been made in the notes to financial statements. The Company's policy for Related Party Transactions is available on Company's website i.e. <u>www.uttamsugar.in</u> and weblink of the same is <u>http://uttamsugar.in/adminpanel/product_image/494aae23216ee62f6ad0a354f21aaca2PolicyonRelatedPartyTransaction.pdf</u>

PARTICULARS OF EMPLOYEES

The particulars of employees as required under Section 197(12) of the Companies Act, 2013 read with Rule 5 of the Companies (Appointment and Remuneration of Managerial Personnel) Rules, 2014 are attached with this Report and marked as **"Annexure-III"**. During the year under review, no complaint / case was filed or was pending for redressal pursuant to Sexual Harassment of Women at Workplace (Prevention, Prohibition and Redressal) Act, 2013.

CONSERVATION OF ENERGY, TECHNOLOGY ABSORPTION, FOREIGN EXCHANGE EARNINGS AND OUTGO

The particulars in respect of Conservation of Energy, Technology Absorption and Foreign Exchange Earnings and Outgo as required under Section 134(3)(m) of the Companies Act, 2013, are given in a separate annexure attached hereto and forms part of this Report and marked as **"Annexure-IV"**.

INTERNAL FINANCIAL CONTROLS

The Company has an adequate system of internal control relating to the nature of the business of the Company. A detailed note has been provided under Management Discussion and Analysis Report. The Company has an Audit Committee which ensures proper compliance with the provisions of the Companies Act, 2013 and Listing Regulations and also reviews the adequacy and effectiveness of the internal control systems.

SIGNIFICANT AND MATERIAL ORDERS PASSED BY THE REGULATORS OR COURTS OR TRIBUNALS

There were no significant or material orders passed by the Regulators or Courts or Tribunals which may impact the going concern status and Company's operations in future.

CORPORATE SOCIAL RESPONSIBILITY (CSR)

In accordance with the requirements of Section 135 of the Companies Act, 2013 read with the Companies (Corporate Social Responsibility Policy) Rules, 2014, the Company has constituted a Corporate Social Responsibility (CSR) Committee. The details of composition of CSR committee are given in the Corporate Governance Report attached hereto. The CSR Committee has framed and finalised the CSR policy of the Company



which was duly approved by the Board. The CSR policy of the Company can be accessed on the Company's website i.e. <u>www.uttamsugar.in</u> and weblink of the same is <u>http://uttamsugar.in/adminpanel/product image/</u> <u>c759ed36b95983ec3553f06654133160CorporateSocialResponsibilityPolicy.pdf.</u>

Annual report on CSR activities as required under the Companies (Corporate Social Responsibility Policy) Rules, 2014 has been appended as **"Annexure-V"** and forms integral part of this Report.

RISK MANAGEMENT POLICY

The Company has in place Risk Management policy to identify and evaluate business risk and opportunity of Risk Management to minimize the adverse impact on business objectives and enhancement of company's competitive advantage. The policy facilitates to identify the risk at appropriate time and necessary steps to be taken to mitigate the risk. The detailed risk analysis and their mitigation are given in the Management Discussions and Analysis Report.

SUBSIDIARY/ASSOCIATE/JOINT VENTURE COMPANIES

The Company does not have any Subsidiary, Associate and/or any Joint Venture Company.

MATERIAL CHANGES AND COMMITMENTS, IF ANY, AFFECTING THE FINANCIAL POSITION OF THE COMPANY

Except those disclosed in this Annual Report, there are no material changes and commitments affecting the financial position of the Company between the end of the financial year i.e. 31st March, 2020 and the date of this Report.

CORPORATE GOVERNANCE

The report on Corporate Governance as stipulated under Regulation 34 (3) read with Schedule V (C) of SEBI (Listing Obligations and Disclosure Requirements) Regulations, 2015, forms an integral part of this Report and marked as **"Annexure-VI"**, which also includes a Certificate obtained from a Practicing Company Secretary pursuant to the said Regulations.

MANAGEMENT DISCUSSION & ANALYSIS REPORT

A separate Report on Management Discussion and Analysis for the year under review, as stipulated under regulation 34(2)(e) read with Schedule V (B) of SEBI (Listing Obligations and Disclosure Requirements) Regulations, 2015, is presented in a separate section and forms part of this Report and marked as **"Annexure-VII"**.

BUSINESS RESPONSIBILITY POLICY

Pursuant to the provisions of Regulation 34(2)(s) of the Listing Regulations, inter alia, provides that the annual reports of the top 1000 listed entities based on market capitalisation (calculated as on March 31st of every financial year), shall include a Business Responsibility Report (BRR). As on 31st March, 2020, your Company has been included in the top 1000 listed entities based on market capitalization. Accordingly, the Company has formulated a Policy on Business Responsibility ("Policy"), which lays down the broad principles to guide the Company in delivering its various responsibilities to its stakeholders. The Policy is intended to ensure that the Company adopts responsible business practices in the interest of the social set up and the environment to contribute beyond financial and operational performance. The same is being implemented in the current financial year.

INDUSTRIAL RELATIONS

Industrial relations continued to remain cordial throughout the year under review.

ACKNOWLEDGEMENT

Your Directors thank the Customers, Suppliers, Farmers, various Govt. Agencies, Banks and Shareholders for their continued support and co-operation. Further, your Directors also acknowledge the dedicated services rendered by all the employees of the Company.

For and on behalf of the Board FOR UTTAM SUGAR MILLS LTD.

Place: Noida Date :14th August, 2020 (ASHOK KUMAR AGGARWAL) EXECUTIVE DIRECTOR (DIN : 05199585) (RAJ KUMAR ADLAKHA) MANAGING DIRECTOR (DIN : 00133256)



(Annexure – I)

FORM NO. MR-3

SECRETARIAL AUDIT REPORT

FOR THE FINANCIAL YEAR ENDED 31st MARCH, 2020

[Pursuant to section 204(1) of the Companies Act, 2013 and Rule 9 of the Companies (Appointment and Remuneration of Managerial Personnel) Rules, 2014 read with the guidance note of The Institute of Company Secretaries of India]

To, **The Members, Uttam Sugar Mills Limited** Village Libberheri, Tehsil Roorkee, District Haridwar, Uttarakhand – 247 667

We have conducted the secretarial audit of the compliance of applicable statutory provisions and the adherence to good corporate practices by **M/s Uttam Sugar Mills Limited (CIN: L99999UR1993PLC032518)** (hereinafter called the Company). Secretarial Audit was conducted in a manner that provided us a reasonable basis for evaluating the corporate conducts/statutory compliances and expressing my opinion thereon.

Based on our verification of the Company's books, papers, minute books, forms and returns filed and other records maintained by the company and also the information provided by the Company, its officers, agents and authorized representatives during the conduct of secretarial audit, we hereby report that in our opinion, the company has, during the audit period covering the Financial Year ended on March 31st, 2020 complied with the Statutory provisions listed hereunder and also that the Company has proper Board processes and compliance mechanism in place to the extent, in the manner and subject to the reporting made hereinafter:

We have examined the books, papers, minute books, forms and returns filed and other records maintained by the Company for the Financial Year ended on March 31st, 2020 according to the provisions of :-

- (i) The Companies Act, 2013 (the Act) and the rules made thereunder;
- (ii) The Securities Contracts (Regulation) Act, 1956 ('SCRA') and the rules made thereunder;
- (iii) The Depositories Act, 1996 and the Regulations and Bye-laws framed thereunder;
- (iv) Foreign Exchange Management Act, 1999 and the rules and regulations made thereunder to the extent of Foreign Direct Investment, Overseas Direct Investment and External Commercial Borrowings;
- (v) The following Regulations and Guidelines prescribed under the Securities and Exchange Board of India Act, 1992 ('SEBI Act'):-
 - (a) The Securities and Exchange Board of India (Substantial Acquisition of Shares and Takeovers) Regulations, 2011;
 - (b) The Securities and Exchange Board of India (Prohibition of Insider Trading) Regulations, 2015;
 - (c) The Securities and Exchange Board of India (Issue of Capital and Disclosure Requirements) Regulations, 2018
 (Not Applicable during the year under review);
 - (d) The Securities and Exchange Board of India (Share Based Employee Benefits) Regulations, 2014 (**Not Applicable during the year under review**);
 - (e) The Securities and Exchange Board of India (Issue and Listing of Debt Securities) Regulations, 2008 (Not Applicable during the year under review);



- (f) The Securities and Exchange Board of India (Registrars to an Issue and Share Transfer Agents) Regulations, 1993 regarding the Companies Act and dealing with client (Not Applicable during the year under review);
- (g) The Securities and Exchange Board of India (Delisting of Equity Shares) Regulations, 2009 (Not Applicable during the year under review);
- (h) The Securities and Exchange Board of India (Buyback of Securities) Regulations, 2018 (Not Applicable during the year under review);
- (i) The SEBI (Listing Obligations and Disclosure Requirements) Regulations, 2015 ; and
- (j) The Securities and Exchange Board of India (Depositories and Participants) Regulations, 2018.
- (vi) Laws specifically applicable to the industry to which the Company specifically belongs, as identified by the management are:-

Sugar Industry

- a) The U.P. Sugarcane (Regulation of supply and Purchase) Act, 1953 and Rules, 1954;
- b) Uttar Pradesh Sheera Niyantran Adiniyam, 1964;
- c) Uttar Pradesh Sheera Niyantran Niyamavali 1974;
- d) Food Safety And Standards Act, 2006;
- e) Essential Commodities Act,1955;
- f) The Export (Quality Control and Inspection) Act, 1963;
- g) Cost Accounting Records (Sugar Industry) Rules, 2011; and
- h) The Legal Metrology Act, 2009.

Co-Generation of Power

- a) The Electricity Act, 2003;
- b) National Tariff Policy; and
- c) Explosives Act, 1884.

Industrial Alcohol

Cost Accounting Records (Industrial Alcohol) Rules, 1997.

We have also examined compliance with the applicable clauses of the following:

- a) Secretarial Standards issued by The Institute of Company Secretaries of India.
- b) The Listing Agreements entered into by the Company with BSE Limited and National Stock Exchange of India Limited.

During the period under review, the Company has complied with the provisions of the Act, Rules, Regulations, Guidelines, Standards, etc. mentioned above.

We further report that:

The Board of Directors of the Company is duly constituted with proper balance of Executive Directors, Non-Executive Directors and Independent Directors. The changes in the composition of the Board of Directors that took place during the period under review were carried out in compliance with the provisions of the Act.

Adequate notice is given to all directors to schedule the Board Meetings, agenda and detailed notes on agenda were sent at least seven days in advance, and a system exists for seeking and obtaining further information and clarifications on the agenda items before the meeting and for meaningful participation at the meeting.

Majority decision is carried through while the dissenting members' views are captured and recorded as part of the minutes.

We further report that there are adequate systems and processes in the company commensurate with the size and operations of the Company to monitor and ensure compliance with applicable laws, rules, regulations and guidelines.



We further report that during the audit period the company has not undertaken any major activities like;

- (i) Public/Right/Preferential issue of shares/debentures/ borrowing/sweat equity/ESOP etc.
- (ii) Redemption/ buy-back of securities.
- (iii) Major decisions has not been taken by the members in pursuance to section 180 of the Companies Act, 2013.
- (iv) Merger/amalgamation/reconstruction, etc.
- (v) Foreign technical collaborations/Joint Ventures etc.

Disclosure

This Report is to be read with our letter of even date which is annexed as Annexure A and forms an integral part of this Report.

For N. K. Rastogi & Associates Company Secretaries

> Naveen Kumar Rastogi FCS No. 3685 C. P. No. 3785 Proprietor

Place : Delhi Date : 28th July, 2020 UDIN : F003685B000515438

Annexure – A

[Annexure to the Secretarial Audit Report of M/s. Uttam Sugar Mills Limited for the Financial Year ended 31st March, 2020]

- 1. Maintenance of secretarial record is the responsibility of the management of the company. Our responsibility is to express an opinion on these secretarial records based on our audit.
- 2. We have followed the audit practices and processes as were appropriate to obtain reasonable assurance about the correctness of the contents of the Secretarial records. The verification was done on test basis to ensure that correct facts are reflected in secretarial records. We believe that the processes and practices, we followed provide a reasonable basis for our opinion.
- 3. We have not verified the correctness and appropriateness of financial records and Books of Accounts of the company.
- 4. Wherever required, we have obtained the Management representation about the compliance of laws, rules and regulations and happening of events etc.
- 5. The compliance of the provisions of Corporate and other applicable laws, rules, regulations, standards is the responsibility of management. Our examination was limited to the verification of procedures on test basis.
- 6. The Secretarial Audit report is neither an assurance as to the future viability of the company nor of the efficacy or effectiveness with which the management has conducted the affairs of the company.

For N. K. Rastogi & Associates Company Secretaries

> Naveen Kumar Rastogi FCS No. 3685 C. P. No. 3785 Proprietor

Place : Delhi Date : 28th July, 2020 UDIN : F003685B000515438

25th Annual Report 2019-20





(Annexure - II)

FORM NO. MGT 9

EXTRACT OF ANNUAL RETURN

as on the financial year ended on 31.03.2020 [Pursuant to Section 92 (3) of the Companies Act, 2013 and Rule 12(1) of the

Companies (Management & Administration) Rules, 2014]

I. REGISTRATION & OTHER DETAILS:

i	CIN	L99999UR1993PLC032518
ii	Registration Date	04/10/1993
iii	Name of the Company	Uttam Sugar Mills Ltd.
iv	Category/Sub-category of the Company	Public/ Limited by Shares
v	Address of the Registered office & contact details	Village Libberheri, Tehsil Roorkee, District Haridwar, Uttarakhand - 247667
vi	Whether listed company	Yes
vii	Name, Address & contact details of the Registrar & Transfer Agent, if any	Link Intime India Private Limited, Noble Heights, 1 st Floor, Plot No NH-2, C-1 Block, LSC, Near Savitri Market, Janakpuri, New Delhi-110058.

II. PRINCIPAL BUSINESS ACTIVITIES OF THE COMPANY

All the business activities contributing 10% or more of the total turnover of the company shall be stated :-

S.	Name and Description of main products/services	NIC Code of the	% to total turnover
No		Product/ service	of the company
1	Sugar	10721	86.67

III. PARTICULARS OF HOLDING, SUBSIDIARY & ASSOCIATE COMPANIES

S. No	Name and Address of the Company	CIN/GLN	Holding/ Subsidiary/ Associate	% of Shares held	Applicable Section
NIL					

IV. SHAREHOLDING PATTERN (Equity Share capital Break up as % of Total Equity) (i) Category-wise share holding

Catanami af	No. of Shar	es held at th	e beginning o	f the year	No. of S	hares held a	t the end of th	ne year	% change
Category of Shareholders	Demat	Physical	Total	% of Total Shares	Demat	Physical	Total	% of Total Shares	during the year
A. Promoters									
(1) Indian									
(a) Individual/HUF	5,272,204	-	5,272,204	13.82	5,272,204	-	5,272,204	13.82	-
(b) Central Govt.	-	-	-	-	-	-	-	-	-
(c) State Govt(s)	-	-	-	-	-	-	-	-	-
(d) Bodies Corp.	23,331,381	-	23,331,381	61.18	23,331,381	-	23,331,381	61.18	-
(e) Banks/Fl	-	-	-	-	-	-	-	-	-
(f) Any Other	-	-	-	-	-	-	-	-	-
SUB TOTAL(A)(1):	28,603,585	-	28,603,585	75.00	28,603,585	-	28,603,585	75.00	-
(2) Foreign									
a) NRI-Individuals	-	-	-	-	-	-	-	-	-
b) Other Individuals	-	-	-	-	-	-	-	-	-
c) Bodies Corp.	-	-	-	-	-	-	-	-	-
d) Banks/Fl	-	-	-	-	-	-	-	-	-
e) Any Other	-	-	-	-	-	-	-	-	-
SUB TOTAL (A) (2)	-	-	-	-	-	-	-	-	-
Total shareholding of Promoters (A) = (A)(1)+(A)(2)	28,603,585	-	28,603,585	75.00	28,603,585	-	28,603,585	75.00	-



c. (No. of Shar	es held at th	e beginning o	f the year	No. of S	ihares held a	t the end of tl	ne year	% change
Category of Shareholders	Demat	Physical	Total	% of Total Shares	Demat	Physical	Total	% of Total Shares	during the year
B. PUBLIC SHAREH	OLDING								
(1) Institutions									
(a) Mutual Funds	-	-	-	-	-	-	-	-	-
(b) Banks/FI	191,857	-	191,857	0.50	9,027	-	9,027	0.02	(0.48)
(c) Central Govt.	-	-	-	-	-	-	-	-	-
(d) State Govt(s)	-	-	-	-	-	-	-	-	-
(e) Venture Capital Funds	-	-	-	-	-	-	-	-	-
(f) Insurance Companies	-	-	-	-	-	-	-	-	-
(g) FIIs	-	-	-	-	-	-	-	-	-
(h) Foreign Venture Capital Funds	-	-	-	-	-	-	-	-	-
i) Others (specify)	-	-	-	-	-	-	-	-	-
SUB TOTAL (B)(1):	191,857	-	191,857	0.50	9,027	-	9,027	0.02	(0.48)
(2) Non Institutions									
a) Bodies corp.	-	-	-	-	-	-	-	-	-
i) Indian	1,143,090	200	1,143,290	3.00	1,223,075	200	1,223,275	3.21	0.21
ii) Overseas	-	-	-	-	-	-	-	-	-
b) Individuals	-	-	-	-	-	-	-	-	-
i) Individual shareholders holding nominal share capital upto Rs.1 lakh	2,480,195	7,421	2,487,616	6.52	2,852,283	7,396	2,859,679	7.50	0.98
ii) Individual shareholders holding nominal share capital in excess of Rs. 1 lakh	4,249,956	373,500	4,623,456	12.12	4,349,762	373,500	4,723,262	12.38	0.26
c) Others (specify)									
i) Clearing Member	109,627	-	109,627	0.29	44,736	-	44,736	0.12	(0.17)
ii) Non-Resident (Repat)	89,314	-	89,314	0.23	90,928	-	90,928	0.24	0.00
iii) Non-Resident (Non-Repat)	25,773	-	25,773	0.07	20,334	-	20,334	0.05	(0.01)
iv) Trust	10	-	10	0.00	10	-	10	0.00	-
v) HUF	463,282	-	463,282	1.21	563,284	-	563,284	1.48	0.26
vi) NBFC	400,310	-	400,310	1.05	-	-	-	-	(1.05)
SUB TOTAL (B)(2):	8,961,557	381,121	9,342,678	24.50	9,144,412	381,096	9,525,508	24.98	0.48
Total Public Shareholding (B)= (B)(1)+(B)(2)	9,153,414	381,121	9,534,535	25.00	9,153,439	381,096	9,534,535	25.00	0.00
C. Shares held by Custodian for GDRs & ADRs	-	-	-	-	-	-	-	-	-
Grand Total (A+B+C)	37,756,999	381,121	38,138,120	100.00	37,757,024	381,096	38,138,120	100.00	-



(ii) Shareholding of Promoters

	Shareholder's Name	Sharehol	ding at the b of the year	eginning	Share	holding at the of the year	e end	% change in share
S. No.		No. of Shares	% of total Shares of the company	% of Shares Pledged / encumbered to total shares	No. of Shares	% of total Shares of the company	% of Shares Pledged / encumbered to total shares	in share holding during the year
(A) F	Promoters							
1	Raj Kumar Adlakha	1,624,610	4.26	4.26	1,624,610	4.26	4.26	-
2	Rajan Adlakha	367,010	0.96	0.96	367,010	0.96	0.96	-
3	Ranjan Adlakha	1,492,550	3.91	3.91	1,492,550	3.91	3.91	-
4	Uttam Industrial Engineering Pvt. Ltd	2,750,000	7.21	7.21	2,750,000	7.21	7.21	-
5	Uttam Sucrotech Limited	314,267	0.82	0.79	314,267	0.82	0.79	-
6	Lipi Boilers Private Limited	3,515,000	9.22	7.74	3,515,000	9.22	7.74	-
	Total (A)	10,063,437	26.39	24.87	10,063,437	26.39	24.87	-
(B) P	romoter Group (Relatives & Associat	es)						
7	Sonia Adlakha	10	0.00	-	10	0.00	-	-
8	Shomna Adlakha	870,410	2.28	-	870,410	2.28	-	-
9	Ranjana Chopra	373,300	0.98	-	373,300	0.98	-	-
10	Balram Adlakha	3,100	0.01	-	3,100	0.01	-	-
11	Jai Adlakha	4,200	0.01	-	4,200	0.01	-	-
12	Bharat Adlakha	166,500	0.44	-	166,500	0.44	-	-
13	Saieesha Adlakha	166,500	0.44	-	166,500	0.44	-	-
14	Rajni Babbar	139,910	0.37	-	139,910	0.37	-	-
15	Shanta	60,000	0.16	-	60,000	0.16	-	-
16	Raj Kumar Adlakha [Karta of R.K. & Sons(HUF)]	4,104	0.01	-	4,104	0.01	-	-
17	Uttam Adlakha & Sons Holdings Pvt Ltd.	16,301,224	42.74	-	16,301,224	42.74	-	-
18	Shubham Sugars Limited	70,240	0.18	-	70,240	0.18	-	-
19	New Castle Finance and Leasing Pvt. Ltd.	380,650	1.00	-	380,650	1.00	-	-
	Total (B)	18,540,148	48.61	-	18,540,148	48.61	-	-
	Total (A + B)	28,603,585	75.00	24.87	28,603,585	75.00	24.87	-

(iii) Change in Promoter's Shareholding (specify if there is no change)

				<u> </u>			
		Shareholding at the beginning of the year		Shareholding at the end of the year		Increase / (Decrease) during the year	
S. No.	Name	No. of Shares	% of total Shares of the company	No. of shares	% of total shares of the company	No. of shares	% of total shares of the company
1	Uttam Adlakha & Sons Holdings Private Limited	16301224	42.74	16301224	42.74		
2	Lipi Boilers Private Limited	3515000	9.22	3515000	9.22		
3	Uttam Industrial Engineering Private Limited	2750000	7.21	2750000	7.21		
4	Raj Kumar Adlakha	1624610	4.26	1624610	4.26		
5	Ranjan Adlakha	1492550	3.91	1492550	3.91		
6	Shomna Adlakha	870410	2.28	870410	2.28	No Cl	hange
7	New Castle Finance And Leasing Pvt. Ltd	380650	1.00	380650	1.00		
8	Ranjana Chopra	373300	0.98	373300	0.98		
9	Rajan Adlakha	367010	0.96	367010	0.96		
10	Uttam Sucrotech Limited	314267	0.82	314267	0.82		
11	Bharat Adlakha	166500	0.44	166500	0.44		



12	Saieesha Adlakha	166500	0.44	166500	0.44	
13	Rajni Babbar	139910	0.37	139910	0.37	
14	Shubham Sugars Limited	70240	0.18	70240	0.18	
15	Shanta	60000	0.16	60000	0.16	
16	Jai Adlakha	4200	0.01	4200	0.01	No Change
17	Raj Kumar Adlakha [Karta of R.K. & Sons (HUF)]	4104	0.01	4104	0.01	
18	Balram Adlakha	3100	0.01	3100	0.01	
19	Sonia Adlakha	10	0.00	10	0.00	

(iv) Shareholding Pattern of Top Ten Shareholders (Other than Directors, Promoters and Holders of GDRs and ADRs)

		Shareholding at the beginning of the year		Sharehold end of t	-	Increase / (Decrease) during the year		
S. No.	For Each of the Top 10 Shareholders	No. of Shares	% of total shares of the company	No. of shares	% of total shares of the company	No. of shares	% of total shares of the company	
1	Anil Kumar Goel	1810000	4.75	1810000	4.75	-	0.00	
2	Seema Goel	886000	2.32	886000	2.32	-	0.00	
3	Vedicera Services Private Limited	835040	2.19	835040	2.19	-	0.00	
4	Yogesh Chopra	462300	1.21	462300	1.21	-	0.00	
5	Anil Kumar Goel (HUF)	283197	0.74	352000	0.92	68,803	0.18	
6	Jai Babbar	141972	0.37	141972	0.37	-	0.00	
7	Sohan Lal Arora	137000	0.36	137000	0.36	-	0.00	
8	Virender Kumar	122277	0.32	122277	0.32	-	0.00	
9	Ankita Babbar	120000	0.31	120000	0.31	-	0.00	
10	Swarn Kanta Ghai	114856	0.30	114856	0.30	-	0.00	
11	Saravana Stocks Investments Private Limited	400000	1.05	0	0.00	(400,000)	-1.05	
12	Axis Bank Limited	188125	0.49	98444	0.26	(89,681)	-0.23	

(v) Shareholding of Directors and Key Managerial Personnel

		Shareholding at the beginning of the year		Shareholding at the end of the year		Increase / (Decrease) during the yea	
S. No.	For Each of the Directors and KMP	No. of Shares	% of total Shares of the company	No. of shares	% of total shares of the company	No. of shares	% of total shares of the company
1	Raj Kumar Adlakha, Managing Director	1624610	4.26	1624610	4.26	No Change	

(V) INDEBTEDNESS

Indebtedness of the company including interest outstanding/accrued but not due for payment.

				(Rs. In Lakhs)
	Secured Loans excluding deposits	Unsecured Loans	Deposits	Total Indebtedness
Indebtedness at the beginning of the financial year				
i) Principal Amount	71,830.70	701.93	-	72,532.63
ii) Interest due but not paid	-	372.30	-	372.30
iii) Interest accrued but not due	195.12	16.24	-	211.36
Total (i+ii+iii)	72,025.82	1,090.47	-	73,116.29

- 1-1- - 1



Change in Indebtedness during the financial year				
*Addition	21,229.72	27.10	-	21,256.82
* Reduction	(12,976.02)	(17.94)	-	(12,993.96)
Net Change	8,253.70	9.16	-	8,262.86
Indebtedness at the end of the financial				
year				
i) Principal Amount	80,278.16	683.99	-	80,962.15
ii) Interest due but not paid	-	398.57	-	398.57
iii) Interest accrued but not due	1.36	17.08	-	18.44
Total (i+ii+iii)	80,279.52	1,099.64	-	81,379.16

Note:- Outstanding Loan Amounts has been re-grouped as per IND-AS wherever required.

(VI) REMUNERATION OF DIRECTORS AND KEY MANAGERIAL PERSONNEL

A. Remuneration to Managing Director, Whole time Directors and/or Manager:

S. No.	Particulars of Remuneration	Name of MD/	WTD/ Manager	Total Amount		
1	Gross Salary	Raj Kumar Adlakha, MD	Ashok Kr Aggarwal, WTD			
	(a) Salary as per provisions contained in Section 17(1) of the Income Tax Act, 1961	340.00	38.80	378.80		
	(b) Value of perquisites u/s 17(2) of the Income Tax Act, 1961	10.01	14.74	24.75		
	(c) Profits in lieu of salary under Section 17(3) of the Income Tax Act, 1961	-	-	-		
2	Stock Option	-	-	-		
3	Sweat Equity	-	-	-		
4	Commission - as % of profit - others, specify	175.00	-	175.00		
5	Others, please specify	-	-	-		
	Total (A)	525.01	53.54	578.55		
	Ceiling as per the Act	5 % of the Net Profit calculated as per Section 198 of the Companies Act, 2013				

B. Remuneration to other directors:

S.	Particulars of Remuneration			Total			
No.			Independen	Nominee Director	Amount		
1		R. Vasudevan	G. S. Matta	N.K. Sawhney	Rutuja Rajendra More	Amir Singh Yadav*	
	Fee for attending board & committee meetings	175,000	175,000	175,000	135,000	25,000	685,000
	Commission	-	-	-	-	-	-
	Others, please specify	-	-	-	-	-	-
	Total (1)	175,000	175,000	175,000	135,000	25,000	685,000
	Overall Ceiling as per the Act		Only si	tting fees paid Independent	to Non-Exect Directors	utive/	

*Mr. Amir Singh Yadav has resigned from Directorship w.e.f 24th July, 2020.

(Amount in Rs.)

(Rs. In Lakhs)

C. Remuneration to Key Managerial Personnel other than MD/Manager/WTD

(Rs. In Lakhs)

S. No.	Particulars of Remuneration	Key Ma	anagerial Per	rsonnel	Total
1	Gross Salary	CEO	Company Secretary	CFO	
	(a) Salary as per provisions contained in section 17(1) of the Income Tax Act, 1961.	-	29.24	35.41	64.65
	(b) Value of perquisites u/s 17(2) of the Income Tax Act, 1961	-	3.39	18.89	22.28
	(c) Profits in lieu of salary under section 17(3) of the Income Tax Act, 1961	-	-	-	-
2	Stock Option	-	-	-	-
3	Sweat Equity	-	-	-	-
4	Commission - as % of profit - others, specify	-	-	-	-
5	Others, please specify	-	-	-	-
	Total	-	32.63	54.30	86.93

(VII) PENALTIES/PUNISHMENT/COMPOUNDING OF OFFENCES

Туре	Section of the Companies Act	Brief Description	Details of Penalty/ Punishment/ Compounding fees imposed	Authority (RD/ NCLT/Court)	Appeal made if any (give details)
A. COMPANY					
Penalty			NIL		
Punishment					
Compounding					
B. DIRECTORS					
Penalty			NIL		
Punishment					
Compounding					
C. OTHER OFFI	CERS IN DEFAULT				
Penalty			NIL		
Punishment					
Compounding					

For and on behalf of the Board of Directors FOR UTTAM SUGAR MILLS LTD.

Place : Noida Date : 14th August, 2020 (ASHOK KUMAR AGGARWAL) EXECUTIVE DIRECTOR (DIN : 05199585) (RAJ KUMAR ADLAKHA) MANAGING DIRECTOR (DIN : 00133256)



(Annexure – III)

PARTICULARS OF EMPLOYEES

STATEMENT OF PARTICULARS OF EMPLOYEES AS REQUIRED UNDER SECTION 197(12) OF THE COMPANIES ACT, 2013 READ WITH RULE 5(1) OF THE COMPANIES (APPOINTMENT AND REMUNERATION OF MANAGERIAL PERSONNEL) RULES, 2014 AS AMENDED UPTO DATE

The information required under Section 197 of the Act and the Rules made thereunder in respect of employees of the Company are as follows:-

(a) The median remuneration of employees of the Company during the financial year was Rs. 2.82 Lakh. The ratio of the remuneration of each Director to the Median Remuneration of the employees of the Company for the financial year 2019-20 are as under:

Directors	Designation	Remuneration of Directors in Financial Year 2019-20 (Rs. In Lakhs)	Ratio of Remuneration to Median Remuneration of Employees
Mr. Raj Kumar Adlakha	Managing Director	525.01	185.82
Mr. Ashok Kumar Aggarwal	Whole-Time Director	53.54	18.949
Dr. R. Vasudevan	Independent Director	1.75	0.619
Mr. G. S. Matta	Independent Director	1.75	0.619
Mr. N. K. Sawhney	Independent Director	1.75	0.619
Mrs. Rutuja Rajendra More	Independent Director	1.35	0.478
Mr. Amir Singh Yadav*	Nominee Director-PNB	0.25	0.088

* Mr. Amir Singh Yadav has resigned from Directorship w.e.f 24th July, 2020.

(b) The percentage increase in remuneration of each Director*, Chief Executive Officer, Chief Financial Officer, Company Secretary in the financial year;

Name of Person	Remuneration of KMP in Financial Year 2018-19	Remuneration of KMP in Financial Year 2019-20	% Increase/ (Decrease) in remuneration
Mr. Raj Kumar Adlakha (MD)	228.88	525.01#	129.38
Mr. Ashok Kumar Aggarwal (WTD)	53.54	53.54	0.00
Mr. Sanjay Bhandari (CFO)	49.30	54.30	10.14
Mr. Gopalaiyer Ramarathnam (CS)	29.52	32.64	10.56

* Only sitting fee paid to Non-Executive Directors, Hence, Non-Executive Directors is not included in the above table. # Remuneration paid to Mr. Raj Kumar Adlakha (MD) for the F.Y. 2019 -20 also includes Rs. 1.75 crore paid as commission for the financial year 2018-19.

- (c) The percentage increase in the Median Remuneration of employees in the financial year was 15.58%.
- (d) The number of permanent employees on the rolls of Company: The number of permanent employees on the rolls of Company as on 31st March, 2020 was 788.
- (e) Average percentage increase already made in the salaries of employees other than managerial personnel in the last financial year and its comparison with the percentage increase in the Managerial Remuneration and justification thereof and point out if there are any exceptional circumstances for increase in the Managerial Remuneration: The average increase in the salaries of employees in 2019-20 was 14.48%. Percentage increase in the Managerial Remuneration for the year was 101.00%. The increase in the remuneration of Managerial Remuneration was



keeping in view the limits as laid down in the Companies Act, 2013 read with relevant rules and HR policy of the Company. The increase in the remuneration of employees was also in line with the HR policy of the Company.

(f) Affirmation that the remuneration is as per the Remuneration Policy of the Company: The Company affirms that the remuneration paid during the year was as per the Remuneration Policy of the Company.

STATEMENT OF PARTICULARS OF EMPLOYEES AS REQUIRED UNDER SECTION 197(12) OF THE COMPANIES ACT, 2013 READ WITH RULE 5(2) OF THE COMPANIES (APPOINTMENT & REMUNERATION OF MANAGERIAL PERSONNEL) RULES, 2014

a) Name of top ten employees in terms of salary drawn are mentioned below:

S No.	Name of Employee(s)	Remu- neration Drawn (In Lakh)	Designation	Nature of Employment	Qualifi- cation	Expe- rience	Age in Years	Date of Commence- ment of Employment	Last Employ- ment	Equity Share held (%)
1	Mr. Raj Kumar Adlakha	525.01	Managing Director	Permanent	B.E. (Mech.)	41	64	N.A.	N.A.	1624610 (4.26%)
2	Mr. Sanjay Bhandari	54.30	CFO	Permanent	C.A.	34	54	27.01.2007	Willard India Ltd.	Nil
3	Mr. Ashok Kumar Aggarwal	53.54	Executive Director	Permanent	B.Com. (Hons.), C.A	37	61	02.01.2012	Empee Sugar	Nil
4	Mr. Shankar Lal Sharma	50.81	Chief Operating Officer	Permanent	B.Com, C.A.	23	46	04.07.2013	Bhushan Steel Limited	Nil
5	Mr. Narpat Singh	42.62	Vice President – Barkatpur Unit	Permanent	B.A	35	59	04.06.2018	Oudh Sugar Mills	Nil
6	Mr. Anil Kumar Sharma	42.00	Vice President – Shermau Unit	Permanent	B.Sc, LL.B	26	62	14.08.2017	Simbhaoli Sugars Limited	Nil
7	Mr. Lokendra Singh Lamba	33.99	Vice President- Libberheri Unit	Permanent	B. Sc. (Ag.), Dip. in Comp. Applica- tion	27	52	11.10.2014	Bajaj Hindu- sthan Ltd.	Nil
8	Mr. J. P. Tripathi	33.50	Vice President (Distillery)	Permanent	B.Sc, P.G DIFAT	42	65	13.03.2013	Sir Shadilal Dist. & Chem. Works	Nil
9	Mr. I Raja Rathinam	32.78	G.M. (Power Plant)	Permanent	B.E (Mech.)	28	48	17.10.2008	N.A.	Nil
10	Mr. G. Ramarathnam	32.64	Chief-Legal and Corp. Affairs & Company Secretary	Permanent	B.Com, LL.B, FCA, FCS, ACMA	54	78	01.06.2001	Oriental Carbon & Chem- icals Limited	Nil

Note: None of the above mentioned employees is relative of any Director of the Company.

b) Name of employee employed throughout the financial year and was in receipt of remuneration not less than One Crore and Two Lakh rupees or more: **Mr. Raj Kumar Adlakha (Managing Director)**



- c) Name of employee employed for a part of the financial year and was in receipt of remuneration not less than Eight Lakh and Fifty Thousand rupees per month: **Nil**
- d) Name of the employee employed throughout the financial year or part thereof, was in receipt of remuneration in that year which, in the aggregate, or as the case may be, at a rate which, in the aggregate, is in excess of that drawn by the managing director or whole-time director or manager and holds by himself or along with his spouse and dependent children, not less than two percent of the equity shares of the company: **Nil**



(Annexure IV)

Conservation of Energy, Research and Development, Technology Absorption, Foreign Exchange Earnings and Outgo

[Particulars pursuant to the Companies (Accounts) Rules, 2014]

(A) Conservation of Energy:-

i) The steps taken or impact on conservation of energy:

- a) Installation of Jigger Tubes in Raw massecuite pan resulting in saving of energy and recovery in waste heat of vapors.
- b) Use of LED Lights being encouraged replacing of mercury/ sodium vapor lamps heating resulting saving in energy.
- c) Installation of Variable Frequency Drive (VFD), wherever necessary, resulting saving in energy.
- d) Installation of additional capacitors, which results in reduction in transmission and distribution losses.
- e) We also modified wet scrubber and boiler ducting resulting in saving of energy.

ii) The steps taken by the company for utilizing alternate sources of energy:

- a) All the four sugar factories have bagasse based co-generation power plants, partly used for captive consumption and balance being exported to U.P. / Uttarakhand Power Corporation Ltd.
- b) During the year, the company has also used other alternative fuels like Kohlu Baggase and Mustard husk resulting in increase in power export.
- c) Recycling of process water to conserve natural resources.

iii) The capital investment on energy conservation equipments : Rs. 4.71 Crore

(B) Technology Absorption:-

- i) The efforts made towards technology absorption:- Not Applicable
- ii) The benefits derived like product improvement, cost reduction, product development or import substitution:-Not Applicable
- iii) Details regarding imported technology (imported during last three years reckoned from the beginning of the financial year):

(a) The details of technology imported	Nil
(b) The year of import	Not Applicable
(c) Whether the technology been fully absorbed	Not Applicable
(d) If not fully absorbed, areas where absorption has not taken place, and the reasons thereof	Not Applicable

iv) Expenditure incurred on Research & Development - NIL

(C) Foreign Exchange Earnings and Outgo

(Rs. in Lakhs)

PARTICULARS	Period Ended			
	31.03.2020	31.03.2019		
Earnings:- Export Sales (F.O.B Value)	12.00	63.72		
Advance received for export sales of finished goods	-	0.85		
Outgo:- a) Travelling Expenditure	12.27	17.36		
b) Professional Charges	-	2.78		
c) Repair & Maintenance	-	0.54		
d) Purchase of Fixed Assets	39.83	-		



(Annexure V)

Annual Report on Corporate Social Responsibility

[Pursuant to Companies (Corporate Social Responsibility Policy) Rules, 2014]

A brief outline of the company's CSR policy including overview of projects or programs proposed to be 1. undertaken and a reference to the web-link to the CSR policy and projects or programs :-

Uttam Sugar Mills Limited (USML) is committed to contribute towards Corporate Social Responsibility. The Company has taken various steps to meet society's expectations and welfare of the people. The company implemented the social activities in the neighbouring villages of Company's factories/other areas for the welfare of the general public living therein.

The Company has in place a Corporate Social Responsibility (CSR) Committee as per the requirement of the Companies Act, 2013 and the Companies (Corporate Social Responsibility Policy) Rules, 2014, amended time to time. The CSR Policy has been framed by the Committee which can be accessed from the website of the Company.

Web link to the CSR Policy: <u>http://uttamsugar.in/adminpanel/product_image/</u> c759ed36b95983ec3553f06654133160CorporateSocialResponsibiltyPolicy.pdf

2. The composition of CSR Committee :-

Name

Category

Mr. Raj Kumar Adlakha	:	Promoter/ Executive (Chairman)
Mr. Ashok Kumar Aggarwal	:	Non-Promoter/Executive (Member)
Mr. G. S. Matta :		Non-Executive/Independent (Member)

- 3. Average net profit of the Company for last three financial years : Rs. 4582.78 Lakhs
- Prescribed CSR Expenditure (2% of the amount 3 above) : Rs. 91.66 Lakhs 4.
- 5. Detail of CSR spent during the financial year :
 - a. Total amount to be spent for the financial year
 - b. Amount spent for 2019-20

: Rs. 91.66 Lakhs : Rs. 111.94 Lakhs

- Manner in which the amount spent during the financial year :c.

S. No.	CSR Project/ Programs	Sector in which the Project / Programs is covered	Projects or programs 1) Local area or other 2) Specify the State and District where the Project or programs was undertaken	Amount outlay (budget) project / programs wise (Rs. in Lakh)	Amount spent on the project / programs Direct expenditure on project / programs (Rs. in Lakh)	Cumulative expenditure upto reporting period (Rs. in Lakh)	Amount spent: Direct or through implement- ing Agency
(1)	(2)	(3)	(4)	(5)	(6)	(7)	(8)
1.	Providing health care and safe drinking water	Items (i) of Sch.VII of the Companies Act, 2013	 District Haridwar, Uttarakhand District Bijnore, U.P. District Muzaffarna- gar, U.P. District Saharanpur, U.P. 	20.00	18.13	18.13	Direct



2.	Promoting Education	Items (ii) of Sch.VII of the Companies Act, 2013	 District Haridwar, Uttarakhand District Bijnore, U.P. District Muzaffarna gar, U.P. 	10.00	7.67	7.67	Direct
3.	Rural Development Projects	Items (x) of Sch.VII of the Companies Act, 2013	 District Haridwar, Uttarakhand District Bijnore, U.P. District Muzaffarna gar, U.P. District Saharanpur, U.P. 	65.00	86.14	86.14	Direct
	Тс	otal		95.00	111.94	111.94	

6. In case the company has failed to spend the two per cent of the average net profit of the last three financial years or any part thereof the company shall provide the reasons for not spending the amount in its Board report : Not Applicable.

7. The CSR Committee confirmed that the implementation and monitoring of CSR Policy is in compliance with CSR objectives and policy of the company .

Place : Noida Date : 14th August, 2020

(ASHOK KUMAR AGGARWAL) EXECUTIVE DIRECTOR (DIN : 05199585)

(RAJ KUMAR ADLAKHA) MANAGING DIRECTOR (DIN : 00133256)



Corporate Governance Report





(Annexure – VI)

CORPORATE GOVERNANCE REPORT 2019-20

1. COMPANY'S PHILOSOPHY ON CORPORATE GOVERNANCE

Uttam Sugar Mills Limited is committed to produce high quality sugar and value added by-products and strives for continuous improvement in all its activities. Uttam Management strives to create long term value for its Shareholders. We also believe in good Corporate Governance which is essential for achieving long term corporate goals. We are committed to implement sound Corporate Governance practices to ensure transparency in the operations.

Your Company is fully compliant with all the provisions of the Companies Act, 2013, Listing Regulations, and other applicable rules & bye laws. The disclosures as required in para C of Schedule V of SEBI (Listing Obligations and Disclosure Requirements) Regulations, 2015 are as follows:-

2. BOARD OF DIRECTORS

A. Composition of the Board:-

The Board of Directors of the Company comprises of 6 (Six) Directors presently. Out of them two are Executive Directors and four are Non-Executive Directors. The Board of the Company is duly constituted as per the requirements of the Companies Act, 2013 read with rules made thereunder and Listing Regulations. The composition and category of Directors of the Company during the year are as follows:

Name of Director(s)	Designation	Category
Mr. Raj Kumar Adlakha	Managing Director	Promoter & Executive
Mr. Ashok Kumar Aggarwal	Whole Time Director	Non-Promoter & Executive
Dr. R. Vasudevan	Director	Non-Executive & Independent
Mr. G. S. Matta	Director	Non-Executive & Independent
Mr. N. K. Sawhney	Director	Non-Executive & Independent
Mrs. Rutuja Rajendra More	Director	Non-Executive & Independent
Mr. Amir Singh Yadav*	Nominee Director-PNB	Non-Executive

*Resigned from Directorship w.e.f 24th July, 2020.

All the Directors have given disclosures of Interest as required in the Companies Act, 2013 and rules made there under.

As per the requirement of the Companies Act, 2013 and SEBI (Listing Obligations and Disclosure Requirements) Regulations, 2015, all the Independent Directors on the Company's Board are Non-Executive Directors.

B. Attendance of each Director at Board Meetings and last AGM: -

During the Financial Year 2019-20, 5 (Five) Board Meetings were held and all the meeting of the Board were convened as per the requirements of the Companies Act, 2013 and other applicable laws. Director's attendance at the Board meetings and in the Last AGM are as follows:-

Name of Director(s)	No. of Board Meetings Attended	Attendance at Last AGM held on 20 th September, 2019
Mr. Raj Kumar Adlakha	5	Yes
Mr. Ashok Kumar Aggarwal	5	Yes
Dr. R. Vasudevan	5	Yes
Mr. G. S. Matta	5	Yes
Mr. N. K. Sawhney	5	Yes
Mrs. Rutuja Rajendra More	5	Yes
Mr. Amir Singh Yadav	1	No



C. Number of other companies in which any director of the Company is a director and Membership/ Chairmanship of committees:

Details of Directorship in other Companies and chairmanship/membership in other Committees are as follows:-

			o. of Other Directorsh ttee Memberships/Ch	
Name of Director(s)	Directorship in Other Listed Company	Other Directorships	Membership (s) of Committees [#] of other Companies	Chairmanship(s) of Committees# of other Companies
Mr. Raj Kumar Adlakha	-	14	-	-
Mr. Ashok Kumar Aggarwal	-	-	-	-
Dr. R. Vasudevan	-	-	-	-
Mr. G. S. Matta	1*	-	-	-
Mr. N. K. Sawhney	-	1	-	-
Mrs. Rutuja Rajendra More	-	-	-	-
Mr. Amir Singh Yadav	1**	-	-	-

* Mr. G.S. Matta is also an Independent Director in Chamak Holdings Limited.

**Mr. Amir Singh Yadav has resigned from Directorship w.e.f 24th July, 2020. He is also a Nominee Director in Bajaj Hindusthan Sugar Limited.

*Represents Audit Committee and Stakeholders Relationship Committee.

D. Details of Board Meetings held during the year ended 31st March, 2020 :

The Details of the meetings of Board of Directors held during the year are as follows:

S. No.	Date of Meeting	No. of Directors Present
1.	22.05.2019	6
2.	07.08.2019	6
3.	10.08.2019	6
4.	14.11.2019	7
5.	14.02.2020	6

• The time gap between any two meetings did not exceed 120 days.

E. Relationships Between Directors:

No Director is related to any other Director and Key Managerial Personnel on the Board in terms of the definition of 'relative' given under the Companies Act, 2013.

F. Details of shareholding of Directors are as under:-

The details of shareholding of Directors in the Company are as under:-

S. No.	Name of Director	Shareholding
1.	Mr. Raj Kumar Adlakha	16,24,610 Eq. Shares
2.	Mr. Ashok Kumar Aggarwal	Nil
3.	Dr. R. Vasudevan	Nil
4.	Mr. G. S. Matta	Nil
5.	Mr. N. K. Sawhney	Nil
6.	Mrs. Rutuja Rajendra More	Nil
7.	Mr. Amir Singh Yadav*	Nil

*Resigned from Directorship w.e.f 24th July, 2020.



G. Familiarization Programme for Independent Directors

The Company has a Familiarization programme Module ("the programme") for the Independent Directors ("ID") of the Company. The said programme has been duly adopted by the Board of Directors pursuant to SEBI (Listing Obligations and Disclosure Requirements) Regulations, 2015.

This programme seeks to familiarize the Independent Directors with the company, their roles, rights, responsibilities in the company, nature of the industry in which the company operates, business model of the company, etc. Familiarization Programme for Independent Directors is also placed on the website: i.e. <u>www.uttamsugar.in</u> and can be accessed at this weblink <u>http://uttamsugar.in/adminpanel/product_image/0af37f5d744e53afcd12d5cc7f5e03a7FamilarisationProgrammeforIndependentDirectors.pdf</u>

S. No.	Name of Directors	Skill, Expertise and Competence
1.	Mr. Raj Kumar Adlakha	Mr. Raj Kumar Adlakha holds degree in B. E. (Mech). Mr. Adlakha is having more than 41 years of industrial experience in managing the operations of industrial undertakings. He was instrumental in setting up of our four sugar manufacturing units, Co-generation Unit and one Distillery Unit under his leadership.
2.	Mr. Ashok Kumar Aggarwal	Mr. Ashok Kumar Aggarwal is a Chartered Accountant and also holds degree in Bachelors of Commerce (Hons). Mr. Aggarwal is having overall 37 years of Techno Commercial Experience in sugar business which includes different areas like commercial, engineering, Process/ Manufacturing, Project Management including Co-Generation Projects, cane supply and development etc.
3.	Dr. R. Vasudevan	Dr. Vasudevan is a Doctorate and Qualified Ph.D. and has a degree in B.E. (Hons) (Mech). Dr. R. Vasudevan is having overall 58 years of Industrial Experience. He is Founder Director of Bharathidasan School of Energy. He has won various awards in the field of engineering.
4.	Mr. G. S. Matta	Mr. G. S. Matta has a degree in Bachelor of Science (Hons.) and is a Certified Associate of Indian Institute of Bankers (CAIIB). Mr. Matta is having around 48 years of experience. He has also headed various committees for implementation of Basel II, Core Banking Solutions and Risk Management. He is also a visiting faculty at National Institute of Bank Studies and Corporate Management (NIBSCOM), Noida for lectures on various topics on the Banking Industry like Risk Management, Corporate Governance, Basel II norms, etc.
5.	Mr. N. K. Sawhney	Mr. N.K. Sawhney is an Engineer from IIT Madras, Sugar Technologist from National Sugar Institute, Kanpur and MBA in Finance from Faculty of Management Studies, University of Delhi. Mr. Sawhney has an overall experience of over 49 years with various industries on senior positions. Mr. Sawhney is also a corporate advisor to various Sugar companies.
6.	Mrs. Rutuja Rajendra More	Mrs. Rutuja Rajendra More has a degree in Master of Science (Microbiology). Mrs. More is having 26 years experience in Agricultural Microbiology. She has Specialization in Agricultural microbiology with respect to biofertilizers, biopesticides and composting of Agro industrial wastes and its enrichment. She has authored several Articles relating to Sugarcane Cultivation / Development and also published Research papers from time to time.

H. Skill/Expertise/Competence of the Board of Directors



7.	Mr. Amir Singh Yadav	Mr. Amir Singh Yadav holds degree in M.Com and CAIIB. He is working with Punjab National Bank for last 35 years, presently designated as Circle Head – DGM (PNB), Noida circle. He was appointed as Nominee Director of PNB on the Board of the Company w.e.f 07 th August, 2019. However, Mr. Amir Singh Yadav has resigned w.e.f 24 th July, 2020 on account of withdrawal of nomination by Punjab National Bank.
		National Bank.

- The Board is of the opinion that all Independent Directors fulfill the conditions specified in the Companies Act, 2013 and SEBI (Listing Obligations and Disclosure Requirements), Regulations 2015 and are independent of the management.
- J. During the year under review, none of the Independent Directors resigned from the Board of the Company. However, the term of Independent Director viz Dr. R. Vasudevan and Mr. G. S. Matta is going to expire at the Conclusion of this Annual General Meeting. The company is taking necessary steps to appoint new Directors in place of retiring Directors to have the optimum combination of Directors on the Board.

3. AUDIT COMMITTEE

A. Terms of Reference:-

The Audit Committee has been constituted pursuant to the provisions of Section 177 of the Companies Act, 2013 and Regulation 18 of SEBI (Listing Obligations and Disclosure Requirements) Regulations, 2015. The Company's Audit Committee is entrusted with the matters as specified in Section 177 of the Companies Act, 2013 and Part C of schedule II of SEBI (Listing Obligations and Disclosure Requirements) Regulations, 2015.

B. Composition, Name of Members and Chairman:-

The following Directors are the present members of Audit Committee :-

S. No.	Name	Designation	Category
1.	Mr. G. S. Matta	Chairman	Non-Executive & Independent
2.	Mr. Ashok Kumar Aggarwal	Member	Executive Director
3.	Dr. R. Vasudevan	Member	Non-Executive & Independent
4.	Mr. N.K. Sawhney	Member	Non-Executive & Independent

All the Members are financially literate and possess sound knowledge of accounts, audit, finance etc.

C. Meetings and Attendance:-

During the Financial Year 2019-20, 4 (Four) Audit Committee Meetings were held on 22.05.2019, 07.08.2019, 14.11.2019 & 14.02.2020. The attendance of the members is as follows:-

S. No.	Name	Attendance
1.	Mr. G. S. Matta	4
2.	Mr. Ashok Kumar Aggarwal	4
3.	Dr. R. Vasudevan	4
4.	Mr. N. K. Sawhney	4

Chief Financial Officer is a permanent invitee of the Audit Committee Meetings. Representative of the Statutory Auditors of the Company is also invited to the Audit Committee Meetings alongwith other executives.

Mr. G. Ramarathnam – Chief – Legal and Corporate Affairs & Company Secretary acts as secretary to the committee.



4. NOMINATION & REMUNERATION COMMITTEE

A. Terms of Reference:-

The Nomination and Remuneration Committee has been constituted pursuant to the provisions of Section 178 of the Companies Act, 2013 and Regulation 19 of SEBI (Listing Obligations and Disclosure Requirements) Regulations, 2015. The Company's Nomination & Remuneration committee is entrusted with the matters as specified in Section 178 of the Companies Act, 2013 and para A of Part D of schedule II of SEBI (Listing Obligations and Disclosure Requirements) Regulations, 2015.

B. Composition, Name of Members and Chairman:-

The following Directors are the present members of Nomination and Remuneration Committee:-

Name	Designation	Category
Dr. R. Vasudevan	Chairman	Non-Executive & Independent
Mr. G. S. Matta	Member	Non-Executive & Independent
Mr. N. K. Sawhney	Member	Non-Executive & Independent

C. Meetings and attendance:-

During the Financial Year 2019-20, 2 (Two) Nomination and Remuneration Committee meetings were held on 22.05.2019 and 07.08.2019. The attendance of the members is as follows:-

S. No.	Name	Attendance
1.	Dr. R. Vasudevan	2
2.	Mr. G. S. Matta	2
3.	Mr. N. K. Sawhney	2

D. Performance evaluation:-

The criteria for performance evaluation was determined by Nomination and Remuneration Committee and includes attendance and preparedness for the meetings, contribution at meetings, effective decision making ability and providing strategic perspective. The committee also considered involvement of each director in their respective meetings and decision making thereof. The committee also take parameters such as level of engagement, independence of judgment, competition challenges and meeting the risk management compliances and due diligence, financial controls, safeguarding the interest of the company and its minority shareholders. The Criteria framed by Nomination and Remuneration Committee was also duly adopted by the Board.

In view of the above criteria, the Nomination and Remuneration Committee during the year has done the annual performance evaluation of the Board, Independent Directors, Non-executive Directors, Executive Directors, Committees and the Chairman of the Board. The committee also reviewed the declaration received from the Directors of the Company and confirmed that none of the Directors becomes disqualified under the Companies Act, 2013, rules made there under and under Listing Regulations. The Report on Performance Evaluation as prepared by the committee was submitted to the Board and Board took note of the same.

5. **REMUNERATION OF DIRECTORS**

The Company has in place a remuneration policy which is guided by the principles and objectives as enumerated in Section 178 of the Companies Act, 2013 and Regulation 19 of SEBI (Listing Obligations and Disclosure Requirements) Regulations, 2015. The Managing Director and Whole Time Director are the Executive Directors on the Board. The remuneration to the Executive Directors is within the scale approved by the shareholders.

The Company has not paid any sitting fees to Executives Directors for any Board / Committee Meetings attended by them. All Non-Executives Directors were paid sitting fees for the Board / Audit Committee Meetings attended by them. Apart from sitting fee they don't have any pecuniary relationship or transactions with the Company.



Details of remuneration and Sitting fee paid to the Directors for the year ended 31st March, 2020 are as under :-

The remuneration paid to Managing Director, Whole Time Director and all other Non - Executives Directors of the Company for the financial year ended on 31st March, 2020 are as follows:- (Rs. in Lakhs)

S. No.	Name of the Directors	Salary	Perquisites / Benefits	Commission / Bonus	Sitting Fee	Total	Service Contracts
1.	Mr. Raj Kumar Adlakha	340.00	10.01	175.00	-	525.01	Re-appointed as Managing Director upto 31.03.2021 by the shareholders of the Company in the AGM held on 17.08.2018.
2.	Mr. Ashok Kumar Aggarwal	38.80	14.74	-	-	53.54	Re-appointed as W.T.D upto 31.12.2020 by the shareholders of the Company in the AGM held on 17.08.2018.
3.	Dr. R. Vasudevan	-	-	-	1.75	1.75	Re-appointed as an Independent Director in 20th AGM upto the ensuing AGM.
4.	Mr. G. S. Matta	-	-	-	1.75	1.75	Re-appointed as an Independent Director in 20 th AGM upto the ensuing AGM.
5.	Mr. N. K. Sawhney	-	-	-	1.75	1.75	Re-appointed as an Independent Director in 24 th AGM upto 19 th September, 2024.
6.	Mrs. Rutuja Rajendra More	-	-	-	1.35	1.35	Re-appointed as an Independent Director in 24 th AGM upto 19 th September, 2024.
7.	Mr. Amir Singh Yadav*	-	-	-	0.25	0.25	Appointed as a Nominee Director (Punjab National Bank) w.e.f 07.08.2019

* Resigned from Directorship w.e.f 24th July, 2020.

Disclosures as required under Schedule V of the Companies Act, 2013 & SEBI (LODR) Regulations, 2015

- a) The remuneration paid to Managerial Personnel and Non-Executive Directors are mentioned above. There are no other benefits given to the Directors.
- b) There are no performance linked incentives given to the directors of the Company.
- c) There is no notice period and severance fees payable to the Directors.
- d) The Company has not issued any stock options during the financial year under review.

6. STAKEHOLDERS RELATIONSHIP COMMITTEE:

Pursuant to the provisions of Section 178 of the Companies Act, 2013 read with Rules made thereunder and Regulation 20 of SEBI (Listing Obligations and Disclosure Requirements) Regulations, 2015, the Company has in place Stakeholders Relationship Committee.

During the Financial Year 2019-20, 4(Four) Stakeholders Relationship Committee Meetings were held on 22.05.2019, 07.08.2019, 14.11.2019 & 14.02.2020.



Composition, Name of Members and Chairperson and attendance of Members are as follows:

The following are the present members of committee and attendance of the members in the meeting:-

Name	Designation	Category	Attendance
Dr. R. Vasudevan	Chairman	Non-Executive & Independent	4
Mr. G. S. Matta	Member	Non-Executive & Independent	4
Mr. N. K. Sawhney	Member	Non-Executive & Independent	4

During the year 2019-20, no complaint was received from Shareholders and there were no pending complaints as on 31st March, 2020. Other details pertaining to the Stakeholders Relationship Committee are given below:

a)	Name of Chairman heading the Committee	Dr. R. Vasudevan (Non Executive Independent Director)
b)	Name & Designation of Compliance Officer	Mr. G. Ramarathnam (Chief – Legal and Corporate Affairs & Company Secretary)
c)	Number of shareholders' complaints received so far	NIL
d)	Number not solved to the satisfaction of shareholders	NIL
e)	Number of pending complaints	NIL

7. CORPORATE SOCIAL RESPONSIBILITY (CSR) COMMITTEE

The Company has in place a Corporate Social Responsibility (CSR) Committee as per the requirement of the Companies Act, 2013 and the Companies (Corporate Social Responsibility Policy) Rules, 2014, amended time to time. The CSR Policy has been framed by the Committee which can be accessed from the website of the Company.

The following Directors are the present members of CSR Committee:-

Name	Designation	Category
Mr. Raj Kumar Adlakha	Chairman	Promoter
Mr. Ashok Kumar Aggarwal	Member	Executive Director
Mr. G. S. Matta	Member	Non-Executive Independent Director

The Committee is also responsible to recommend the amount of expenditure to be incurred on the CSR activities and monitoring the implementation of the CSR Policy of the Company from time to time as specified in Schedule VII of the Companies Act, 2013. The schedule containing the details of amount spent on the CSR activities is annexed with the Directors report.

During the year one meeting of the Corporate Social Responsibility Committee was held on 22nd May, 2019. Mr. Raj Kumar Adlakha, Mr. Ashok Kumar Aggarwal and Mr. G. S. Matta attended the Meeting.

8. GENERAL BODY MEETINGS

a) Details of last three Annual General Meetings and Special Resolutions Passed therein:

Meeting	Date	Venue of AGM	Time	Special Resolutions Passed
22 nd AGM	26.09.2017	Village Libberheri, Tehsil Roorkee, Distt. Haridwar Uttarakhand-247667	12.00 Noon	Revision/Increase in Remuneration of Mr. Raj Kumar Adlakha (DIN: 00133256), Managing Director w.e.f. 01.02.2017 to 31.03.2018.
23 rd AGM	17.08.2018	Village Libberheri, Tehsil Roorkee, Distt. Haridwar Uttarakhand-247667	12.00 Noon	Re-appointment of Mr. Ashok Kumar Aggarwal (DIN: 05199585), Whole Time Director from 01 st January, 2018 to 31 st December, 2020.



				 Re-appointment of Mi Adlakha (DIN: 0013325) Director from 01st Ap 31st March, 2021. Re-classification of the Share Capital of the Co Further Issue of Securit 	6), Managing oril, 2018 to e Authorised ompany.
24 th AGM	20.09.2019	Village Libberheri, Tehsil Roorkee, Distt. Haridwar Uttarakhand - 247667	12.00 Noon	 Confirmation of Con Directorship of Mr. N. (DIN: 00109853) as an Director. Re-appointment of Sawhney (DIN: 00109 Independent Director. Re-appointment of Rajendra More (DIN: 0 an Independent Director. Amendment in the conditions of Remu Mr. Raj Kumar Ad 00133256), Managing D 01.08.2019. Alteration of Memo Association of the Corr Further Issue of Securit 	K. Sawhney Independent Mr. N. K. 2853) as an Mrs. Rutuja 07201928) as or. terms and neration of lakha (DIN: Director w.e.f prandum of apany.

b) Resolution passed through Postal Ballot

During the current financial year i.e. 2019-20, the Company has not passed any Special Resolutions through Postal Ballot. No resolution is proposed to be passed in the ensuing AGM through postal ballot.

9. Means of Communication

The Company is publishing financial results (unaudited/ audited), notice, advertisement and other official news in the "The Financial Express" and "Veer Arjun" (vernacular language) regularly. The results have also displayed/ uploaded on the Company's website i.e. <u>www.uttamsugar.in.</u>

10. General Shareholder Information

a)	AGM Date, time and venue	Friday, 25 th September, 2020 at 12.00 Noon at Village Libberheri, Tehsil Roorkee, District Haridwar, Uttarakhand -247667
b)	Financial Year	1 st April, 2019 to 31 st March, 2020
	Financial Calendar 2020-21 (Tentative Schedule)	
	Results for quarter ending :	
	i. 30 th June, 2020	On or before 14 th day of August, 2020
	ii. 30 th September, 2020	On or before 14 th day of November, 2020
	iii. 31 st December, 2020	On or before 14 th day of February, 2021
	iv. 31 st March, 2021	On or before 30 th day of May, 2021
	Book Closure Date	Saturday, 19 th September, 2020 to Friday, 25 th September, 2020 (both days inclusive).
(c)	Dividend Payment Date	N. A.
(d)	Listing on Stock Exchange	National Stock Exchange of India Ltd. Exchange Plaza, Bandra - Kurla Complex, Bandra (E), Mumbai – 400 051

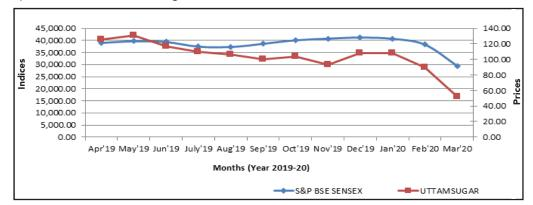


		BSE Limited 1 st Floor, Phiroze Jeejeebhoy Towers, Dalal Street, Mumbai – 400 001
		Note : Your Company has already paid the Listing fees to both the Stock Exchanges for the F.Y. 2019-20 & F.Y. 2020-21
(e)	Stock Code	
	National Stock Exchange of India Ltd	UTTAMSUGAR
	BSE Limited	532729

f) Market Price Data High/ Low during each month of the Financial Year 2019-20: (BSE Limited)

Month	High (Rs.)	Low (Rs.)
April'19	139.00	118.20
May'19	144.50	108.05
June'19	140.50	101.15
July'19	134.25	102.00
August'19	112.90	92.00
September'19	122.80	98.30
October' 19	108.70	89.00
November' 19	114.00	92.60
December' 19	111.40	90.00
January'20	130.00	107.00
February'20	123.00	89.00
March'20	93.95	39.30

g) Relative performance of Uttam Sugar's Share versus S&P BSE SENSEX:



h)	Suspension from trading	There was no suspension of trading of equity shares of the Company ordered by BSE & NSE.
i)	Registrars and Share Transfer Agents (for physical & demat shares)	Link Intime India Private Limited Noble Heights, 1 st floor, Plot No NH-2, C-1 Block, LSC, Near Savitri Market, Janakpuri, New Delhi - 110058. Tel. :- 011-4141 0592-94 Telefax :- 011-4141 0591 Email: delhi@linkintime.co.in
j)	Share transfer system	Trading in equity shares of the Company is permitted only in dematerialised form. All valid share transfer requests/ demat requests are processed within a period of 15 days from the date of receipt.



- k) Distribution of Equity Shareholding as on 31st March, 2020
 - (i) Category of Equity Shareholders as on 31.03.2020

S. No	Category of Shareholder	Total Number of Equity Shares	% of Shares
(A)	Shareholding of Promoters and Promoters Group		
(1)	Indian		
(a) (b)	Individuals/Hindu Undivided Family Bodies Corporate	52,72,204 2,33,31,381	13.82 61.18
(2)	Foreign	_	-
	Total Shareholding of Promoters and Promoters Group (A)	2,86,03,585	75.00
(B)	Public Shareholding		
(1)	Institutions		
(a)	Financial Institutions/Banks	9,027	0.02
(b)	Foreign Institutional Investors	-	
	Sub-Total (B)(1)	9,027	0.02
(2)	Non-Institutions		
(a)	Bodies Corporate	12,23,275	3.21
(b) (c)	NBFCs registered with RBI Individuals :	-	-
(i)	Individual Shareholders holding nominal share capital up to Rs. 2 lakhs	30,59,781	8.02
(ii)	Individual Shareholders holding nominal share capital in excess of Rs. 2 lakhs	45,23,160	11.86
(d)	Any others:		
(i)	Trust	10	0.00
(ii)	Foreign Nationals (Non-Resident Indians)	1,11,262	0.29
(iii)	Clearing Members	44,736	0.12
(iv)	HUF	5,63,284	1.48
	Sub-Total (B)(2)	95,25,508	24.98
	Total Public Shareholding (B) = (B)(1) + (B)(2)	95,34,535	25.00
	TOTAL (A) + (B)	3,81,38,120	100.00

(ii) Distribution of Equity Shareholding as on 31.03.2020

S. No.	No. of Equity Shares		eholders holding ch category	No. of shares held in each	% of Equity Capital held in each category
	held	No.	%	category	
1.	1 to 500	15291	92.70	1266545	3.32
2.	501 to 1,000	608	3.69	480741	1.26
3.	1,001 to 2,000	266	1.61	403834	1.06
4.	2,001 to 3,000	108	0.65	279065	0.73
5.	3,001 to 4,000	50	0.30	180590	0.47
6.	4,001 to 5,000	36	0.22	164473	0.43
7.	5,001 to 10,000	66	0.40	468245	1.23
8.	10,001 to above	70	0.42	34894627	91.50
	TOTAL	16,495	100.00	38138120	100.00



l) Dematerialization of shares and liquidity	As on March 31 st , 2020, 3,81,096 Equity Shares of the Company (1.00% of the total issued Equity Capital) were held in physical form and 3,77,57,024 Equity Shares (99.00% of the total issued Equity Capital) were held in dematerialized form. The shares of the Company are listed on BSE and NSE, which provide sufficient liquidity to the investors
m) Outstanding GDRs/ADRs/ Warrants or any Convertible instruments	Not Applicable
n) Commodity price risk or foreign exchange risk and hedging activities	Nil
o) Plant locations	<mark>Unit - I</mark> Village Libberheri, Tehsil Roorkee, District Haridwar, Uttarakhand
	<u>Unit - II</u> Village Barkatpur, Tehsil Nazibabad, District Bijnor, U.P.
	<u>Unit - III</u> Village Khaikheri, Tehsil & District Muzzaffarnagar, U.P.
	Unit - IV Village Shermau, Tehsil Nakur, Distt: Saharanpur, U.P.
p) Address for correspondence	Registrar & Share Transfer Agent (For Dematerialisation and Share Transfer related query) Link Intime India Private Limited Noble Heights, 1 st floor, Plot No NH-2, C-1 Block, LSC, Near Savitri Market, Janakpuri, New Delhi - 110058. Tel. :- 011-4141 0592-94 Telefax :- 011-4141 0591
	Company (For Annual Report and any other related matters) Company Secretary, Uttam Sugar Mills Ltd. A-2E, III rd Floor, C.M.A. Tower, Sector – 24, Noida-201301 (U.P.)
q) List of Credit Ratings Obtained from Rating Agencies	 There is no change in the Ratings already given by the Rating agencies during the year under review, However, CARE has revised the Credit Rating in April, 2020. The same is given below. a) Rating on Long Term Bank Facilities: Term Loan CARE BB + Stable (Double B Plus; Outlook: Stable) b) Rating on Long Term Bank Facilities: Fund Based CARE BB+ Stable (Double B Plus; Outlook: Stable) c) Rating on Short Term Bank Facilities: Non Fund Based CARE A4+ (A Four plus)



11. Other Disclosure

- a) There have been no materially significant related party transactions i.e. transactions of the Company of material nature with its promoters, the directors or the management or relatives etc. which may have potential conflict with the interests of the Company at large.
- b) There have been no instances of non-compliance with any of the legal provisions of law made by the Company or any penalty or strictures imposed by the stock exchange or SEBI or any other statutory authority on any matter related to the capital markets during the last 3 years.
- c) The Company has in place vigil mechanism and whistle blower policy under which employees can report any violations of applicable laws and regulations and the Code of Conduct of the Company. Vigil Mechanism of the Company provides adequate safeguards against victimization of persons who use such mechanism and no personnel have been denied access to the Audit Committee.
- d) The Company has complied with all the mandatory requirements of Listing Regulations.
- e) The company does not have any Subsidiary Company. Therefore, policy for determining 'material' subsidiaries is not required to be framed.
- f) The Company has in place Policy for Related Party Transactions and the same is placed on Company's website i.e. <u>www.uttamsugar.in</u> and weblink of the same is <u>http://uttamsugar.in/adminpanel/product_imag</u> <u>e/494aae23216ee62f6ad0a354f21aaca2PolicyonRelatedPartyTransaction.pdf.</u>
- g) Information pertaining to the disclosure of commodity price risks and commodity hedging activities is not applicable to the Company.
- h) The Company has not raised any funds through preferential allotment or qualified institutions placement as specified under Regulation 32 (7A).
- i) A certificate from a Company Secretary in practice that none of the Directors on the Board of the company have been debarred or disqualified from being appointed or continuing as directors of companies by the Board, Ministry of Corporate Affairs or any such statutory authority, forms part of this report.
- j) There were no instances where the Board has not accepted any recommendation of any committee of the board which was mandatorily required during the financial year in concern.
- k) Total fees for all services paid by the listed entity to the statutory auditor and all entities in the network of the statutory auditor is Rs.15.10 Lakhs.
- There were no complaints filed/pending/disposed of in relation to the Sexual Harassment of Women at Workplace (Prevention, Prohibition and Redressal) Act, 2013 during the financial year in concern.
- m) A qualified Practicing Company Secretary has carried out the Reconciliation of Share Capital Audit to reconcile the total admitted capital with National Securities Depository Ltd. (NSDL) and Central Depository Services (India) Ltd. (CDSL) and the total issued and listed capital. The said Audit Report confirms that the total issued/paid up capital is in agreement with the total number of shares in physical form and the total number of dematerialized shares held with NSDL and CDSL.

12. Non-Compliance of Any Requirement of Corporate Governance Report of Sub - Paras (2) to (10) - NIL

13. Adoption of Discretionary Requirements as Specified in Part E of Schedule II

As specified in Part E of Schedule II of SEBI (Listing Obligations and Disclosure Requirements) Regulations, 2015, following discretionary requirements has been adopted by the Company:

- i) The Internal Auditor may report directly to the Audit Committee.
- ii) Submission of Financial Statements with Unmodified Audit Opinion.
- 14. The Company has duly complied with all the Corporate Governance requirements as specified in regulation 17 to 27 and clauses (b) to (i) of sub-regulation (2) of regulation 46 of SEBI (Listing Obligations and Disclosure Requirements) Regulations, 2015.



15. Disclosure regarding Shares in Suspense Account

(a)	Aggregate number of shareholders and the outstanding shares in the suspense account lying at the beginning of the year	No of Shareholder : 08 No of outstanding Shares : 199 Equity Shares
(b)	Number of shareholders who approached issuer for transfer of shares from suspense account during the year	Nil
(c)	Number of shareholders to whom shares were transferred from suspense account during the year	Nil
(d)	aggregate number of shareholders and the outstanding shares in the suspense account lying at the end of the year	
(e)	that the voting rights on these shares shall remain frozen till the rightful owner of such shares claims the shares	We confirm that voting rights on these outstanding shares has been frozen.

16. Independent Directors

The Board of the Company has been duly constituted with an optimum combination of Executive Directors, Non-Executive and Independent Directors. The Board of the Company comprises of following 4 (Four) Independent Directors:

- i) Dr. R. Vasudevan
- ii) Mr. G. S. Matta
- iii) Mr. N. K. Sawhney
- iv) Mrs. Rutuja Rajendra More

Meeting of Independent Directors

As required by the Code of Independent Directors under the Companies Act, 2013 and the Listing Regulations, a Meeting of the Independent Directors of the Company was convened on 07th August, 2019 to oversee and review the performance of Non-Independent Directors and of the Board as a whole. In the meeting members has also done performance evaluation of Managing Director of the Company.

Declaration by independent directors

The Company has received necessary declaration from each independent director under Section 149(7) of the Companies Act, 2013, that he / she meets the criteria of independence laid down in Section 149(6) of the Companies Act, 2013.

17. Management Discussion and Analysis

A separate chapter on Management Discussion and Analysis is given in this Annual Report.

18. CEO/CFO Certification

Mr. Raj Kumar Adlakha, Managing Director, Mr. S.L. Sharma, Chief Operating Officer and Mr. Sanjay Bhandari, Chief Financial Officer, have furnished a certificate relating to financial statements and internal control systems as per the format prescribed under Regulation 17(8) of the SEBI (LODR) Regulations, 2015 and the Board took the same on record.

19. Compliance Certification

Compliance Certificate for Corporate Governance obtained from a practicing Company Secretary is annexed herewith.

20. Code of Conducts

Details of various policies and codes required to be framed under the Companies Act, 2013 and SEBI (LODR) Regulations, 2015 are given under the head "Investors" on the website of the company i.e. <u>www.uttamsugar.in.</u>



CERTIFICATE ON CORPORATE GOVERNANCE

To the Members of Uttam Sugar Mills Limited

We have examined the compliance of the conditions of Corporate Governance by Uttam Sugar Mills Ltd. for the financial year ended on 31st March, 2020 as stipulated in Regulations 17 to 27 and clauses (b) to (i) of sub-regulation (2) of Regulation 46 and para C, D of Schedule V of the Securities and Exchange Board of India (Listing Obligations and Disclosure Requirements) Regulations, 2015.

The compliance of conditions of corporate governance is the responsibility of the Management. Our examination was limited to procedures and implementation thereof, adopted by the Company for ensuring the compliance of the conditions of the corporate governance. It is neither an audit nor expression of opinion on the financial statements of the Company.

In our opinion and to the best of our information and according to the explanations given to us, we certify that the Company has complied with the conditions of corporate governance as stipulated in the above-mentioned Listing Regulations.

We further state that such compliance is neither an assurance as to the future viability of the Company nor to the efficiency or effectiveness with which the Management has conducted the affairs of the Company.

For N.K. RASTOGI & ASSOCIATES Company Secretaries (C. P. No. - 3785) Naveen K. Rastogi Proprietor Membership No. – FCS-3685

Place : Noida Date : 14th August, 2020 UDIN : F003685B000563937



DECLARATION FOR COMPLIANCE OF CODE OF CONDUCT

The members,

I, Raj Kumar Adlakha, Managing Director, hereby declare that all the Board Members and Senior Management personnel have affirmed compliance with code of conduct of the Company during the financial year 2019-20.

Place : Noida Date : 14th August, 2020

(RAJ KUMAR ADLAKHA) MANAGING DIRECTOR (DIN : 00133256)

CEO/CFO CERTIFICATION – FINANCIAL YEAR ENDED 31.03.2020

[Pursuant to Regulation 17(8) of the SEBI (LODR) Regulations, 2015]

We, Raj Kumar Adlakha, Managing Director, Shankar Lal Sharma, Chief Operating Officer and Sanjay Bhandari, Chief Financial Officer of Uttam Sugar Mills Ltd. hereby certify that :-

- (a) We have reviewed financial statements and the cash flow statement for the year and that to the best of our knowledge and belief :
 - i) these statements do not contain any materially untrue statement or omit any material fact or contain statements that might be misleading;
 - ii) these statements together present a true and fair view of the company's affairs and are in compliance with existing accounting standards, applicable laws and regulations.
- (b) There are, to the best of our knowledge and belief, no transactions entered into by the company during the year which are fraudulent, illegal or violative of the company's code of conduct.
- (c) We accept responsibility for establishing and maintaining internal controls for financial reporting and that we have evaluated the effectiveness of the internal control systems of the company pertaining to financial reporting and we have disclosed to the auditors and the Audit Committee, deficiencies in the design or operation of internal controls, if any, of which we are aware and the steps we have taken or propose to take to rectify these deficiencies.
- (d) We have indicated to the auditors and the Audit committee:
 - i) significant changes in internal control over financial reporting during the year;
 - ii) significant changes in accounting policies during the year and that the same have been disclosed in the notes to the financial statements; and
 - iii) there are no instances of significant fraud of which we have become aware and the involvement therein, if any, of the management or an employee having a significant role in the company's internal control system over financial reporting.

For UTTAM SUGAR MILLS LIMITED

(RAJ KUMAR ADLAKHA) MANAGING DIRECTOR (DIN: 00133256)

Place:Noida Date:14th August, 2020 (S. L. SHARMA) CHIEF OPERATING OFFICER (PAN: AGMPS8068E) (SANJAY BHANDARI) CHIEF FINANCIAL OFFICER (PAN: ACTPB6429P)

CERTIFICATE OF NON-DISQUALIFICATION OF DIRECTORS

(Pursuant to regulation 34(3) and Schedule V para C clause (10)(i) of the SEBI (Listing Obligations and Disclosure Requirements) Regulations, 2015)

To the Members of Uttam Sugar Mills Limited

As required by item 10 (i) of para C of Schedule V of the Securities Exchange Board of India (Listing Obligations and Disclosure Requirement) Regulations, 2015, we certify that none of the directors on the board of **Uttam Sugar Mills Limited** have been debarred or disqualified from being appointed or continuing as directors of companies by the SEBI/Ministry of Corporate Affairs or any such statutory authority.

For N.K. RASTOGI & ASSOCIATES Company Secretaries (C. P. No. - 3785) Naveen K. Rastogi Proprietor Membership No. – FCS-3685

Place : Noida Date : 14th August, 2020 UDIN : F003685B000563904



Management Discussion and Analysis





(Annexure – VII)

MANAGEMENT DISCUSSION AND ANALYSIS

Your Directors are pleased to present its Management Discussion and Analysis Report as per Regulation 34(2)(e) of SEBI (listing obligation of disclosure requirements) Regulations, 2015.

A. INDUSTRY STRUCTURE & DEVELOPMENTS

Global Sugar Industry Scenario:

Global Sugar production in sugar season 2019-20 is 166.18 Million MT with a decrease of 7.50% as compared to sugar production of 179.66 Million MT in sugar season 2018-19.

Industry Facts:

- Sugar is one of the world's major agro-based industry and is also one of the most actively traded soft commodity on the exchanges.
- > More than 80% of sugar produced is from sugarcane while balance is from sugar beet.
- Brazil & India are the largest sugar producers from Sugarcane & EU (European Union) and US are the major sugar producers from beet.
- > Brazil, India, EU, Thailand, China and US are the top global producers of Sugar.
- > India, EU, China, Brazil and US are the major sugar consuming countries.
- > India became the world largest sugar producer in 2018-19 beating out Brazil.
- India Share in World Sugar Production was approx 16.37 % in 2019-20.
- Brazil was largest exporter in sugar.
- Major export destinations for India in 2019-20 were Sudan, Somalia, Kenya, UAE, Canada, Iran, African Countries, Malasia, Indonesia, Lebnan, China and Myanmar. However, Sugar stock is expected to be in reduced globally, so for India, export will not be a viable option. However, government is taking various steps to increase the export by way of various assistances.
- > Indonesia is the largest importer in the world.
- Stocks are at lower side at 36.13 Million MT against 54.79 Million MT in 2018-19. India is having highest stock in the world over 13 Million MT and it is 36% of total stock of the world.
- ▶ Global imports are at lower side at 50.71 Million MT against 51.53 Million MT in 2018-19.
- > Major dip in import in United States, Bangladesh, UAE, India and South Africa.
- Global exports are better at 64.33 Million MT against 56.01 Million MT in 2018-19.
- > Major Dip in the export of EU, Pakistan Etc.

Production, Consumptions and End Stocks:

The Global Sugar industry production in 2019-20 is 166.18 Million MT with a decrease of 7.50% as compared to sugar production of 179.66 Million MT in sugar season 2018-19. However, in consumption there is a decrease by 0.60% to 171.58 Millions MT in 2018-19 as compared to 172.62 Millions MT in 2018-19, resulting into inventory levels for the 2019-20 and 2018-19 at 36.13 Million MT and 54.79 Million MT respectively. There is a decrease in the closing stock to consumption ratio in 2019-20 at 21.06% as against 31.74% at the end of 2018-19.

World Sugar Balances (October to September)

(In Million MT, Raw Value)

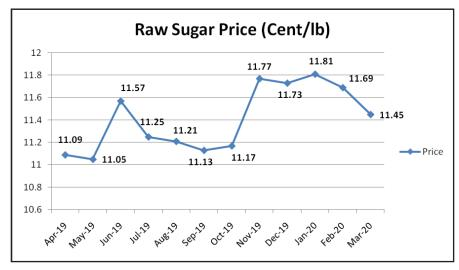
Particulars	2019-20	2018-19	2017-18	Change in 2019-20 over 2018-19	
	(Estimates)			(Million MT)	(%)
Production	166.18	179.66	194.26	(13.48)	(7.50%)
Consumption	171.58	172.62	173.27	(1.04)	-0.60%
Surplus/(Deficit)	(5.40)	7.04	20.99	(12.44)	(176.70%)
Import demand	50.71	51.53	54.14	(0.82)	(1.59%)
Export availability	64.33	56.01	65.63	8.32	14.85%
End Stocks	36.13	54.79	52.23	(18.66)	(34.06%)
Stock/Consumption Ratio in %	21.06%	31.74%	30.15%		

Source: United States department of agriculture (USDA)



- It is generally expected that weather across the world would be normal and rainfall should help good sugarcane and beet.
- Sugar surplus again expected next year.
- Less diversion of sugar in ethanol is expected because of lesser consumption of Petrol.

The Global Sugar market continues to under price fluctuation. During the Financial year raw sugar price fluctuate up and down. In May 2019 raw sugar price was 11.05 cents/lb which goes at highest level 11.81 cents/lb in January 2020 and then after increasing trend started from October 19 till January 2020, the raw sugar price further declined to 11.45 cents/lb in the March 2020.





The main reasons for decline in prices are:

- Stock levels are still very high.
- It is expected to have higher sugar output in Sugar season 2020-21. In coming season also there are difference of Production and consumption over 4 Million. In view of this, price pressure will be there.

INDIAN PERSPECTIVE OF SUGAR INDUSTRY

- As compared to about 331.62 Lakh ton of Sugar Produced in sugar season 2018-19, the production is approx. 272.20 Lakh ton in sugar season 2019-20.
- The Sugar mill in U.P. produced at 126.45 Lakh tons of sugar, followed by Maharashtra at 61.61 Lakh tons & Karnataka at 34.20 Lakh tons.
- As compared to previous Sugar Season the production was higher in UP by around 6.95%, in Maharashtra the
 production was lower by 42.52% & in Karnataka there is no major decline in production, the production was
 lower by 20.92%
- As per preliminary estimates in sugar season 2020-21, India's production is expected to rise by 17.65% from 272 lakhs tones to 320 lakhs due to higher area and yields. However, the industry expects that higher diversion of cane juice and B-molasses to ethanol will reduce sugar production by 15 lakh tons in the next season, as compared to the 8 lakh tons diverted this year.
- Due to high sugar output in India and higher carryover stocks, the price of sweetener is expected to depress.
- The Following chart depicts State Wise Sugar Production in Sugar Season 2019-20 :

S. No	State	Production (In Lakh Tons) 2019-20 (upto 15 th May)	Production (In Lakh Tons) 2018-19
1	Uttar Pradesh	126.45	118.23
2	Maharashtra	61.61	107.19
3	Karnataka	34.20	43.25
4	Tamil Nadu	7.80	7.45
5	Gujarat	9.32	11.21

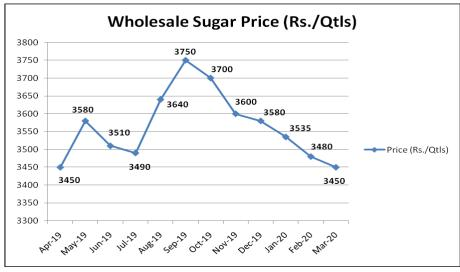


	All India	272.20	331.62
12	Others*	0.52	4.07
11	Uttarakhand	4.28	3.97
10	Madhya Pradesh+ Chattisgarh	4.19	5.48
9	Haryana	7.01	6.90
8	Punjab	5.38	7.80
7	Bihar	7.26	8.42
6	Andhra Pradesh + Telangana	4.18	7.65

Source: ISMA

Prices:

• The following chart explains price trend during the period from April 2019 to March 2020.



Source: Department of Consumer Affairs

Inventory Level:

A Snapshot of the inventory position movement in the last four years is tabulated below:

(In Million MT)

Particulars	2015-16	2016-17	2017-18	2018-19	2019-20
Opening stock (A)	9.10	7.70	4.00	10.68	14.54
Sugar Production (B)	25.10	20.30	32.50	33.16	27.20
Imports (C)	0.00	0.70	0.18	0.00	0.00
Total Availability (D=A+B+C)	34.20	28.70	36.68	43.84	41.74
Internal Consumption (E)	24.80	24.60	24.50	25.50	25.00
Exports (F)	1.70	0.10	0.50	3.80	5.02
Total off-take (G=E+F)	26.50	24.70	26.00	29.30	30.20
Closing Stock (D-G)	7.70	4.00	10.68	14.54	11.54
Stock as % of consumption	31%	16.26%	43.59%	57.01%	46.16%
Surplus (B-E)	0.3	-4.3	8.00	7.66	2.20

Source: ISMA

Trade:

Due to higher production and higher stocks, the prices were depressed in the market. Due to reduction in price and higher stocks, cane dues were higher resulting which government has taken certain steps to keep the price stable.



- Export Quotas (MAEQ) of 60 Lakh tonnes of all grades of sugar were fixed along with assistance of Rs.10448/-MT for sugar season 2019-20 so the extra sugar can be exported.
- Further, the Central government also imposed stock holding limits. Apart from above, minimum price @ Rs. 29/- kg of sugar have been fixed by the government and later on increased Rs. 31/- Kg fixed by the government during feb. 2019, quota for sales fixed from June 2018 onwards & introduction of creation of buffer stock.
- Due to above steps, the sugar price remain stable from the month of June 2018 onwards.

Sugarcane Production and Pricing Policy:

The Government of India (GOI) supports research, development, training of farmers and transfer of new varieties and improved production technologies to growers in its endeavour to raise cane yields and sugar recovery rates. Following Cane Development activities which improve the productivity, yield & Sugar Recovery Percentage of Sugarcane, are undertaken:

- a. Varietal Replacement with proven high recovery varieties.
- b. Ratoon management.
- c. Development of Agri Research Centres.
- d. Integrated Pest Management Programme.
- e. Soil testing facilities.
- f. Encouraging use of Bio-fertiliser & Bio-pesticides.
- g. Training facilities to the Farmers.
- h. Introduction of Latest methods of farming and use of various mechanical equipments for cultivation.

The Indian Council of Agricultural Research (ICAR) conducts sugarcane research and development at the national level. State agricultural universities, regional research institutions, and state agricultural extension agencies support these efforts at the regional and state levels. The central and state governments also support sugarcane growers by ensuring finances and input supplies at affordable prices. To increase the area of cultivation and production in India, a centrally sponsored scheme called the Sustainable Development Fund of Sugarcane Based Cropping System Area under the Macro Management Mode of Agriculture is being implemented in various sugarcane growing states.

The GOI establishes a Fair and Remunerative Price system (FRP) for sugarcane on the basis of recommendations given by the Commission for Agricultural Costs and Prices (CACP) and after consulting state governments and associations of the sugar industry and cane growers.

Following factors are considered for fixation of FRP:

- Cost of Production of Sugarcane.
- Recovery of Sugar from Sugar cane.
- Inter Crop Price parity.
- Price of Sugar Sold.
- Reasonable margins to Farmers.
- Realisation of By Product.
- Return to the growers from alternative crops and the general trend of prices of agricultural commodities.

Citing differences in cost of Production, productivity levels & also as a result of pressure from Farmer's Group, some states declare state specific sugarcane prices called State Advised Prices (SAP), usually higher than FRP.

Sugar Mills are required to pay the "State Advised Price (SAP)" to sugarcane farmers irrespective of the Market Price of Sugar. Softening Sugar Prices, coupled with apprehensions of large cane crop, discouraged the sugar mills to pay higher cane prices.

The Commission for Agricultural Costs and Prices (CACP) has recommended the government to keep the fair and remunerative price for sugarcane at Rs 275 per quintal for the Sugar season 2019-20.

Given below is a chart depicting the difference in the State Advised Cane Price (SAP) during 2015-16 to 2019-20 in the major sugar producing states:



State	2015-16 (SAP)	2016-17 (SAP)	2017-18 (SAP)	2018-19 (SAP)	2019-20 (SAP)	2019-20 FRP*
Bihar	255	280	300	300	300	275
Uttar Pradesh	280	305	315	315	315	275
Punjab	285	300	300	300	300	275
Haryana	305	315	325	325	325	275
Maharashtra	-	-	-	-	-	275
Karnataka	250	230	-	-	-	275
Andhra Pradesh	-	-	-	-	-	275
Tamil Nadu	285	285	-	-	-	275
Uttarakhand	280	307	316	317	317	275

Source: ASTA/ISMA

Note:-

- 1.* Fair and Remunerative Price (FRP) for sugar season 2019-20 declared at Rs. 275 per quintal linked to a basic recovery rate of 10%; providing a premium of Rs. 2.75 per quintal for every 0.1% increase in recovery above that level. To reduce the FRP proportionately by Rs.2.75/- qtl for every 0.10% decrease in recovery below 10% but above 9.50%. Minimum FRP Rs.261.25/- qtl for 9.50% Recovery or less
- 2. In Maharashtra, Andhra Pradesh, Tamil Nadu & Karnataka the SAP & FRP are same.
- 3. There is no change in SAP for U.P. for sugar season 2019-20.

Ethanol Manufacture:

Brazil is one of the major Bio-ethanol (from sugarcane) producers and the exporter. USA is the major producer of ethanol from corn due to abundance production of corn in the country. Ethanol from sugar cane juice is not being produced in USA.

Global ethanol production was dominated by the United States and Brazil, which retained their top spots, other significant producers of ethanol included China and Canada.

In India ethanol is produced mainly from molasses which is a by-product during production of sugar from sugar cane. India is the fourth largest Ethanol producer after Brazil, the U.S and China.

Ethanol is produced by the fermentation of Molasses in India, a by-product of Sugar.

45 kg of Molasses is produced from 1 ton of Cane, from which about 10 litre of Ethanol can be obtained. If the sugarcane is directly & fully used in Ethanol manufacturing, the yield of Ethanol is 70 litres per ton.

In case of B heavy molasses, 60 Kg of Molasses is produced from 1 Ts. Of cane, from which about 18 litre of ethanol can be obtained

- 1. The fresh Tender for procurement of ethanol during 2019-20 (Dec-Nov) floated by the OMCs.
- Out of 1925 million litres finalized by the OMCs, for which Letters of Intent (LOIs) have been issued by them, contracts for 1731 million litres have been executed till June, 2020 and 1021 million litres have been lifted by the OMCs till 06th July, 2020.
- 3. Out of the total supplied quantity, approx. 217 million litres have been supplied by Uttar Pradesh and rest by the States of Maharashtra, Karnataka, Bihar, Andhra Pradesh etc.
- 4. Total lifted quantity i.e. 59% of the contracted quantity & 53% of finalised quantity.
- 5. Ethanol quantity of 824 Million Litres finalised from the production of B-Heavy Molasses/Juice/Syrup.

Ethanol Blending Programme (EBP):

Ethanol Blended Petrol Programme was launched by the Government in 2003 on pilot basis which has been subsequently extended to the Notified 21 States and 4 Union-Territories to promote the use of alternative and environment friendly fuels. This intervention also seeks to reduce import dependence for energy requirements and give boost to agriculture sector.



Government has notified administered price of ethanol since 2014. This decision has significantly improved the supply of ethanol during the past four years. The ethanol procured by Public Sector OMCs has increased from 38 crore litre in ethanol supply year 2013-14 to estimated 164.75 crore litre in 2018-19.

Consistent surplus of sugar production is depressing sugar price. Consequently, sugarcane farmer's dues have increased due to lower capability of sugar industry to pay the farmers. Government has taken many decisions for reduction of cane farmer's dues.

With a view to limit sugar production in the Country, Government has taken multiple steps including, allowing diversion of B heavy molasses / sugarcane juice/Sugar syrup/Sugar for production of ethanol. As the ex-mill price of sugar has increased from the earlier estimated price, there is a need to revise price of B heavy molasses / partial sugarcane juice and 100% sugarcane juice/syrup for production of ethanol.

It is worth noting that as compared to ethanol derived from C heavy molasses route, diversion of B heavy molasses reduces the sugar by about 20% and increases ethanol availability by about 100%. On the other hand, diversion of sugarcane juice reduces sugar by 100% and increases ethanol availability by about 600%.

The Cabinet Committee on Economic Affairs, chaired by the Prime Minister Shri Narendra Modi has given its approval to revise / fix the price of ethanol derived from B heavy molasses / partial sugarcane juice and fix a higher price for 100% sugarcane juice based ethanol for the sugar season 2019-20 during ethanol supply year from 1st December 2019 to 30th November 2020 as under:

Fixing of ex-mill price of ethanol derived from B-heavy molasses / sugarcane juice / damaged food grains are as under:-

- Sugar cane juice/sugar/sugar syrup Rs. 59.48/- per litre from prevailing price of Rs. 59.19/- Ltr.
- B Heavy Molasses –Rs. 54.27/- per litre from prevailing at Rs. 52.43/- Ltr.
- C Heavy Molasses Rs.43.75/- per litre from prevailing at Rs. 43.46/- Ltr.
- Damaged food grain Rs. 50.36/- per litre from prevailing price of Rs. 47.63/- Ltr
- Additionally, GST and transportation charges will also be payable. OMCs have been advised to fix realistic transportation charges so that long distance transportation of ethanol is not disincentivised.
- OMCs are advised to prioritise ethanol from 1) 100 % sugarcane juice/Syrup/sugar, 2) B heavy molasses 3) C heavy molasses and 4) Damaged Food grains/other sources, in that order.

Impact:

- The decision will serve multiple purposes of reducing excess sugar in the country, increasing liquidity with the sugar mills for settling cane farmer's dues and making higher ethanol available for Ethanol Blended Petrol (EBP) Programme.
- All distilleries will be able to take benefit of the scheme and large numbers of them are expected to supply ethanol for the EBP programme. Remunerative price to ethanol suppliers will help in reduction of cane farmer's arrears, in the process contributing to minimizing difficulty of sugarcane farmers.
- Ethanol availability for EBP Programme is expected to increase significantly due to higher price being offered for procurement of ethanol from B heavy molasses / sugarcane juice and 100% sugarcane juice .
- Increased ethanol blending in petrol has many benefits including reduction in import dependency, support to agricultural sector, more environmental friendly fuel, lesser pollution and additional income to farmers.

Key Government initiatives for Ethanol Manufacturing /Despatches and Hand Sanitizer

Central Government has taken action/initiative for Ethanol Blending programme which are as under:

- a) The government has approved the national Policy on Bio Fuels, which expands the scope of raw material for ethanol production beyond sugar cane molasses, by B-Heavy molasses and sugar syrup, Juice, sugar among other sugar containing crops.
- b) Allowed Manufacturing of Ethanol from B Heavy Molasses. Also allowed Manufacturing of Ethanol from Sugar Cane Juice/syrup/sugar.
- c) Ethanol from B heavy and Sugar Cane Juice will result in diversion of Sugar to Ethanol.



- d) Basic price of ethanol fixed at Rs. 43.75 per liter (ex mill) for supply period from 1st December 2019 to 30th November 2020, manufactured out of C heavy molasses.
- Basic price of ethanol fixed at Rs. 54.27 Per liter (ex mill) for the same period for manufactured out of B heavy e) molasses.
- f) Basic price of ethanol fixed at Rs. 59.48 Per litre (ex mill) for the same period for manufactured out of Sugar Cane Juice/syrup/sugar.
- For augmentation of ethanol production capacity by setting up of new distilleries attached with their sugar g) mills including capacity expansion of existing distillery and for increasing ethanol production capacity by way of installation of incineration boilers or by adoption of any other method approved by CPCB for zero liquid discharge. Government will provide interest subvention @ 6% per annum or 50% of rate of interest charged by bank whichever is lower on the loan sanctioned & disbursed by banks for 5 years. This scheme further extended.
- Reduction of GST rates on ethanol from 18 % to 5 %. h)
- i) Bio enriched organic manure which being manufacture of mixing with press mud & effluent of Distillery are included in Fertilizer Control Order 1985. This move will be beneficial to Distillery & sugar mills for disposal of manure at good return.
- j) The Central Government amend the Industrial Development Regulation Act (IDRA), 1951 in which the power of Central & State Government are clearly demarcated on Alcohol / Ethanol. This move will be beneficial as the most of the problems and hurdles are due to the control and levy of taxes & duties on Ethanol by State Governments. Most of the states have implemented the same.
- Central and State Government allow Distilleries for manufacturing of Hand Sanitizer. k)

Key Government initiatives in Sugar Sector

By Central Government

- For the sugar session 2019-20, the FRP has been declared by the Central Government at Rs. 275 per guintal. a)
- The Central government with a view to facilitate export of sugar during the season 2019-20 hereby improving b) the liquidity position of sugar mills enabling them to clear the cane dues of the farmers for the season 2019-20, hereby notify the scheme for providing assistance to sugar mills for expenses on marketing cost including handling, upgrading and processing cost, which as under.

-	For Marketing ind	cluding handling	& processing cost -	Rs.4400/- PMT
---	-------------------	------------------	---------------------	---------------

-	Internal Transport and freight	-	Rs.3428/- PMT
-	Ocean freight	-	Rs.2620/- PMT

- Ocean freight
 - Total

- Rs.10448/- PMT
- To help industry deal with crisis of low sugar realisation rates and help them clear their cane dues government c) have extended support by fixing minimum sugar sale price at Rs. 31/- kg from February 2019 onwards.
- Creation of Buffer stock of 3 million tonnes of sugar to help industry deal with over production of sugar from d) 1st July 2018. Over production has led to a crash in prices leading to poor liquidity resulting arrears of cane dues. Carrying cost of the buffer stock will be reimbursed by the central government. Later on extended for the period from August 2019 to July 2020 & buffer stock increased for 3 million tones to 4 million tones for whole of the country.
- Quantity restriction imposed on sale of sugar from June 2018 onwards and same will be reviewed from time to e) time by the GOI. This will help to maintain the sugar Prices.

By State Government for the season 2019-20 (U.P./Uttarakhand)

The Uttar Pradesh & Uttarakhand Government have announced a State Advised Price(SAP) for sugarcane at Rs. 315 per quintal and Rs 317 per quintal respectively for season 2019-20.

B. OPPORTUNITIES & THREATS

Opportunities:

- Utilization of downstream by-products.
- Huge potential for increasing the High yielding cane crop to increase the cane crushing & sugar recovery rate.
- Potential for new and upgrading Technology for improved utility consumption factors and utilization of byproducts.



- Potential for downstream production of Ethanol.
- Utilisation of waste of the distilleries in a productive manner.
- Potential for New Technology for Saving in Energy.
- Introduction of National Bio Fuel Policy.
- Potential for sale of Hand sanitizer.

Threats:

- Vulnerability of sugar sector to inflation & unfavourable regulatory policies relating to fixation of higher cane prices.
- Weather conditions affecting yield and recovery.
- Deteriorating quality of soil due to overuse of fertilizer and pesticides.
- Fluctuations in selling price of finished product in domestic and global markets.
- Government policies regarding fixation of price of ethanol and power.

C. RISKS AND CONCERNS

Sugar industry being agro based is vulnerable to commodity cycles and is hence, fraught with several risks. Given below is a discussion on the risks as perceived by the management. The list is not exhaustive and meant for information purpose only for Investors who are requested to rely on their own judgement while assessing the risks associated with the Sugar Industry and your Company.

- a) Raw material risk Sugarcane is the principal raw material used for sugar production. Its availability, quality, growth and cost are affecting factors. These are in turn impacted by uncontrollable factors such as:-
 - the area under sugarcane cultivation;
 - availability of water;
 - Adverse weather conditions and crop disease;
 - Availability of better and higher yielding seeds;
 - Shifting of farmers' preference to other crops;
 - Diversion of sugarcane to other industries like Gur, khandsari etc.;
 - Adequacy of harvesting and seasonal unskilled labour;
 - Un-remunerative cane procurement price;
 - High Local and State level taxes;
 - Short crop cycle;
 - Fragmented land holding low yields at farm level;
 - Mounting cane arrears.

Risk mitigation

This risk can be mitigated by steps taken by the company through its Cane Development Programme which has yielded results in terms of high yields and recoveries. Government programme of Improved Infrastructure for roads and communication; Provision of better quality and higher yielding seeds as well as fertilizers and pesticides; Prompt clearance of the cane dues of farmers and steps to improve their goodwill by adoption of social development measures such as establishing schools and dispensaries in the command areas etc.; Diversifying into multiple locations etc.

b) <u>Regulatory Risks –</u>

i. Environmental Risks

The Industry and Company is subject to environmental regulations and may be exposed to liability as a result of our handling of hazardous materials and potential costs for environmental compliance.

ii. Government policy related Risks

The Industry is regulated and your Company operates in a regulated environment. Central and State Government policies and factors such as:-

- State Advised Price (SAP) and Fair and Remunerative Price (FRP) for sugarcane;
- Control on sale of Molasses; affect the agricultural sector and related industries and in turn our operations and profitability.



Risk mitigation

The regulatory risks listed above are Government policy driven and beyond Company's control and cannot be alleviated unless the industry is completely decontrolled. Every effort is made to conform to regulatory requirements while judicial recourse is made when warranted. Various representations through the body of the industry like ISMA, UPSMA, and UPDA submitted to the government to come out with the solutions regarding above risks.

c) Sugar Price Risk

Sugar prices in the Domestic and International markets depend primarily on the supply and demand situation. Global prices influence and affect the domestic prices directly and sale of Molasses controlled by the respective States. Fluctuations in demand and supply arise on account of the changes in the availability and price of sugarcane, variances in the production capacities of our competitors, availability of substitutes for the sugar products and international demand and supply position.

Risk mitigation

Your Company is unable to mitigate this risk since one does not have any control on the market forces and the regulatory prices. The wholesale price of sugar has a significant impact on our profits. Like other agricultural commodities, sugar is subject to price fluctuations resulting from weather, natural disasters, domestic and foreign trade policies, shifts in supply and demand and other factors beyond our control. Additionally, 15% to 30% of the total Global sugar production is traded on commodity exchanges which are speculative in nature and can adversely affect the global sugar prices and in turn the operations of your Company.

However, your Company is trying to reduce the impact of this risk by foraying into newer markets, entering the export market, more value addition by concentrating on downstream projects, increasing the quality and volume etc.

Branded Sugar

Uttam Sugar Mills Limited produces one of the finest quality sugars in India. The Sugar that we are currently packing is from our sugar plant situated at Libberheri, Roorkee. The quality/purity of sugar is one of the best in the country as we are packing the quality of sugar accepted by European Union Standard. From last three year onwards your company has entered into a very speciality products of Sugar in the aforesaid plant, these speciality product include Bura, Brown Sugar, Table Sugar, Sachets (Both in institutional and retail trade), icing sugar, superfine, pharma sugar, cube sugar, invert syrup etc. and sugar in the different packaging i.e. 80 gm /1Kg /2 kg/ 5Kg / 10Kg.

We have also started the manufacturing of brown sugar at our Khaikheri Unit.

Our packaged sugar is already selling in J&K, Himachal Pradesh, Punjab, Haryana, Delhi, Uttarakhand, Uttar Pradesh, Gujarat, Chandigarh, Rajasthan, Bihar, Assam and Madhya Pradesh through our distributors in the respective areas. We have already covered Modern Retails like Big Bazaar, Kendriya Bhandar, Easy Day, Mother Dairy, Bikanerwala, Britannia, CCD, Rasna, Grofers, Amazon, Vestiage etc.

Uttam Sugar is a very quality centric company and the same will be reflected in our products to come. Our future plans are very ambitious and we want to push Packaged Sugar in Market very aggressively. We would like to inform you that very soon we will be introducing other products along with our existing products.

We have also increased our packaged sugar sale at Libberheri unit from 3% in 2011-12, 25% in 2017-18, 34 % in 2018-19 and 53% in 2019-20.

d) Cyclical Risk

The industry is dependent on monsoons for both production and price realisation. Moreover, switching to other crops by cane growers on account of better returns affect the Industry.

Risk mitigation

Your Company is unable to mitigate this risk since one does not have any control on the cyclical nature of the industry. However, Governmental initiatives to improve the irrigation by introducing various schemes as well as improvement in the distribution system by augmentation of the Canal Irrigation and tapping of the available surpluses of water are expected to mitigate this risk significantly.



e) Finance Risk

The Industry is dependent on the availability of timely working capital at competitive interest rates and Long Term Finance for capacity enhancements / economic size of mills as well as for the manufacture of by-products.

Risk mitigation

Your Company is facing severe financial constraints. However, it is approaching Banks for funding/finance.

D. INTERNAL CONTROL SYSTEMS AND THEIR ADEQUACY

Broadly, the areas of operation have been classified as Procurement, Manufacture, Marketing and Finance, in the functioning of which, various checks and control systems have been incorporated as Standard Operating Procedures. Even though they are considered adequate to reasonable safeguard its interests, a continuous review is undertaken for further improvement since the management gives lot of emphasis on continuous up gradation of business processes and adherence to the designed system and processes.

Moreover, there is an adequate and effective internal audit system in place in your Company that employs periodic checks on the various systems and on-going process. The Audit Committee of the Board of Directors of your Company comprising of reputed professionals, regularly reviews the effectiveness of internal control system and suggests changes wherever necessary, to ensure due and proper compliance with applicable laws, accounting standards and regulatory guidelines presently in vogue.

E. DISCUSSION ON FINANCIAL PERFORMANCE WITH RESPECT TO OPERATIONAL PERFORMANCE (OPERATIONS)

The comparative operational figures of the Company are given below:

a) Figures for operational performance other than power export for last three Seasons.

									,						
Particulars	SEASON 2019-20					SEASON 2018-19				SEASON 2017-18					
	Libberheri	Barkatpur	Khaikheri	Shermau	TOTAL	Libberheri	Barkatpur	Khaikheri	Shermau	TOTAL	Libberheri	Barkatpur	Khaikheri	Shermau	TOTAL
Capacity (TCD)	6250	7000	4500	6000	23750	6250	7000	4500	6000	23750	6250	7000	4500	6000	23750
Cane Crushing	83.31	141.36	68.97	89.38	383.02	73.28	112.87	61.70	83.01	330.86	80.90	123.72	66.13	98.05	368.80
Recovery (%)	12.16	11.28	12.18	11.78	11.86	11.74	12.52	11.57	11.28	11.86	11.08	11.85	11.13	10.61	11.22
Production															
Sugar	10.13	15.94	8.40	10.53	45.00	8.60	14.13	7.14	9.37	39.24	8.96	14.66	7.36	10.40	41.38
Molasses	3.33	7.08	2.87	3.66	16.94	3.06	4.38	2.77	3.40	13.61	3.54	5.32	2.94	4.29	16.08
Working Days	186	209	200	186	-	162	176	173	170	-	176	202	180	196	-

b) Figures for Power Export for last three Financial Years

F.Y. 2017-18 (12 Months) F.Y. 2019-20 (12 Months) F.Y. 2018-19 (12 Months) Libberheri Barkatpur -ibberher Barkatpur **Chaikheri** Barkatpur Khaikheri Libberher **Shaikheri** Shermau Shermau Shermau TOTAL TOTAL TOTAL Power 324.41 403.97 258.41 412.34 1399.13 264.15 501.52 263.66 413.70 **1443.03** 377.28 454.91 266.07 344.10 1442.36 Export

(In Lakh Quintals)



F. MATERIAL DEVELOPMENTS IN HUMAN RESOURCES/INDUSTRIAL RELATIONS FRONT

Industrial relations in your Company have remained cordial throughout the year under review. As a result of huge gap between the cane price and the selling price of sugar, there is a severe financial crisis in the sugar industry on the whole. This has resulted into cost reduction measures but that has not affected harmonious human development relations.

Your Company has overcome all this by upgrading the process and the systems that help harmonize culture of the varied manpower arising out of diverse sources and backgrounds. The organization values and human development as one of the cardinal principle in the growth of the Company. The organization has steadfastly stuck to its vision to enhance knowledge, skills and competencies of the human resources pool- helping them develop individually and collectively thereby improving productivity. To achieve all this, the Company is providing compensation by way of salary and wages which is at par with the prevailing standards in the industry. The Company is also in the midst of providing regular training to the employees for up-gradation of skills at various levels.

With these progressive steps, your Company has been able to maintain cordial relations with its employees even in this crucial time.

SI. No.	Particulars	Method of Calculations	2019-20	2018-19	Explanation for Significant Changes
1	Debtors Turnover ratio (Times)	Revenue / Debtors	32.62	22.91	Due to higher sales in FY 2019- 20, the ratio has improved.
2	Inventory Turnover ratio (Times)	Revenue / Inventory	1.77	1.23	Due to higher sales in FY 2019- 20 and lower inventory, the ratio has improved.
3	Interest Coverage ratio (Times)	EBIDTA / Finance Cost	2.44	2.25	Due to higher earnings before interest and taxes (EBIT), ratio has improved.
4	Current Ratio (Times)	Current Assets / Current Liabilities	0.95	0.94	There is no significant change.
5	Debt Equity Ratio (Times)	Long Term Debts / Shareholder's Equity	0.81	1.18	Due to profit earned, reserve and surplus increased and regular payment of Loans, ratio has improved.
6	Operating profit margin (%)	EBIT % / Revenue	11.71%	14.88%	Due to decrease in Power Tariff and lower stock valuation ratio has silghtly on lower side as compared to last year.
7	Net Profit margin (%)	PAT % / Revenue	3.14%	4.78%	Due to decrease in Power Tariff and lower stock valuation ratio has silghtly on lower side as compared to last year.
8	Return on Net worth (%)	PAT / Shareholder's Equity	18.10%	24.82%	Due to lower profit and increased in Shareholding Funds the ratio has been lower as compared to last year.

G. THE KEY FINANCIAL RATIOS ARE GIVEN BELOW WITH COMPARATIVE FIGURES FOR THE PREVIOUS YEAR:

CAUTIONARY / FUTURISTIC STATEMENTS

Statements in this report detailing the Company's objectives, projections, estimates, expectations or predictions may be "forward-looking statements" within the meaning of applicable laws and regulations and are based on certain assumptions and expectations of future events. The Company cannot guarantee that these assumptions and expectations are accurate and can be realised. The Company's actual results, performance or achievements



could thus differ materially from those projected in any such forward looking statements. The Company assumes no responsibility to publicly amend, modify or revise any forward looking statements in future on the basis of subsequent developments, information or events. Investors, are, therefore, requested to make their own independent judgments before taking any investment decisions.

(Data and figures relating to industry and future expected developments in the industry have been taken from industry and industry-related publications and web-sites).



Audited Financial Statements for the Financial Year 2019-20



Different Sugars For Different Needs





INDEPENDENT AUDITOR'S REPORT

TO THE SHAREHOLDERS OF UTTAM SUGAR MILLS LIMITED

Report on the Audit of the IND AS Financial Statements

Opinion

We have audited the accompanying financial statements of **UTTAM SUGAR MILLS LIMITED** ("the Company"), which comprise the Balance Sheet as at March 31, 2020, the Statement of Profit and Loss and the Statement of Changes in Equity and the Statement of Cash Flows for the year ended on that date and notes to financial statement including a summary of the significant accounting policies and other explanatory information (hereinafter referred to as "the financial statements").

In our opinion and to the best of our information and according to the explanations given to us, the aforesaid financial statements give the information required by the Companies Act, 2013 ("the Act") in the manner so required and give a true and fair view in conformity with accounting principles generally accepted in India, of the state of affairs of the Company as at March 31, 2020, the profit, changes in equity and its cash flows for the year ended on that date.

Basis for Opinion

We conducted our audit of the financial statements in accordance with the Standards on Auditing (SAs) specified under section 143(10) of the Act. Our responsibilities under those Standards are further described in the Auditor's Responsibilities for the Audit of the Financial Statements section of our report. We are independent of the Company in accordance with the Code of Ethics issued by the Institute of Chartered Accountants of India (ICAI) together with the ethical requirements that are relevant to our audit of the financial statements under the provisions of the Act and the Rules made thereunder, and we have fulfilled our other ethical responsibilities in accordance with these requirements and Code of Ethics. We believe that the audit evidence we have obtained is sufficient and appropriate to provide a basis for our audit opinion on the financial statements.

Emphasis of Matters

Attention is drawn to the note no.34 (r) of the notes to accounts relating to the provision of taxation including current tax, deferred tax and minimum alternate tax.

Our opinion is not qualified in respect of the above matter.

Key Audit Matters

Key audit matters are those matters that, in our professional judgment, were of most significance in our audit of the financial statements of the current period. These matters were addressed in the context of our audit of the financial statements as a whole, and in forming our opinion thereon, and we do not provide a separate opinion on these matters. We have determined the matters described below to be the key audit matters to be communicated in our report:

S.NO	KEY AUDIT MATTERS	AUDITOR'S RESPONSE
1.	Revenue recognition Refer to note no. 2.5 to the financial statements. The Company principally generates revenue from sale of Sugar(domestic and Export) and sale of its By-products, sale of distillery products and sale of Power in domestic market. We identified revenue recognition as a key audit matter because it is one of the key performance indicator of the Company and gives rise to an inherent risk of misstatement to meet expectations or targets	 effectiveness of relevant key internal controls over recording of sales; Assessing the appropriateness of the Company's accounting policy for recording of sales and



	5	
		 orders, sales invoices, delivery challans and other relevant underlying documentation to assess if the sale was recorded in the appropriate accounting period; Comparing a sample of electricity sales transactions with energy invoices duly verified by Central Power Purchasing Agency (Guarantee) Limited ("CPPA-G") and assessed whether the sale was recorded in the appropriate accounting period;
		 Inspecting on a sample basis, credit notes issued near to and subsequent to year end to evaluate whether the adjustments to sales had been accurately recorded in the appropriate accounting period; and Scanning for any manual journal entries relating to sales recorded during and near the year end which were considered to be material or other specific risk based criteria
2.	Capitalization of property, plant and equipment Refer note no. 4 to the financial statements. The Company has made significant capital expenditure on modernization and replacement of plant and equipment. We identified capitalization of property, plant and equipment as a key audit matter because there is a risk that amounts being capitalized may not meet the capitalization criteria with related implications on depreciation charge for the year.	 for inspecting underlying documentation. Our audit procedures, amongst others, included the following: Obtaining an understanding of and testing the design, implementation and operating effectiveness of management's key internal control over capital expenditure; Comparing, on sample basis, the costs incurred on projects with supporting documentation and contracts; Assessing the nature of costs incurred for the capital projects for appropriateness by comparing, on sample basis, amounts recorded with underlying documentation and considering that the expenditure meets the criteria for capitalization as per the applicable accounting standards; Inspecting supporting documents for the date of capitalization when project assets were ready for its intended use to assess that depreciation commenced and further capitalization of costs ceased from that date and to assess the useful life assigned by management including testing the calculation of related depreciation.
3.	Valuation of Inventories Refer note no. 9 to the financial statements. We identified valuation of inventories as a key audit matter as it involves significant management judgments in determining the carrying value of stock.	 Our audit procedures, amongst others, included the following: Assessing the appropriateness of Company's accounting policy for valuation of stock and compliance of the policy with the requirements of the prevailing accounting standards; Obtaining an understanding of internal controls over valuation of stock and testing, on a sample basis, their design, implementation and operating effectiveness;



Information Other than the Financial Statements and Auditor's Report Thereon

The Company's Board of Directors is responsible for the preparation of the other information. The other information comprises the information included in the Management Discussion and Analysis, Board's Report including Annexures to Board's Report, Business Responsibility Report, Corporate Governance and Shareholder's Information, but does not include the financial statements and our auditor's report thereon.

Our opinion on the financial statements does not cover the other information and we do not express any form of assurance conclusion thereon.

In connection with our audit of the financial statements, our responsibility is to read the other information and, in doing so, consider whether the other information is materially inconsistent with the financial statements or our knowledge obtained during the course of our audit or otherwise appears to be materially misstated.

If, based on the work we have performed, we conclude that there is a material misstatement of this other information, we are required to report that fact. We have nothing to report in this regard.

Management's Responsibility for the Financial Statements

The Company's Board of Directors is responsible for the matters stated in section 134(5) of the Act with respect to the preparation of these financial statements that give a true and fair view of the financial position, financial performance, changes in equity and cash flows of the Company in accordance with the accounting principles generally accepted in India including the Indian Accounting Standards (Ind AS) specified under section 133 of the Act. This responsibility also includes maintenance of adequate accounting records in accordance with the provisions of the Act for safeguarding the assets of the Company and for preventing and detecting frauds and other irregularities; selection and application of appropriate accounting policies; making judgments and estimates that are reasonable and prudent; and design, implementation and maintenance of adequate internal financial controls, that were operating effectively for ensuring the accuracy and completeness of the accounting records, relevant to the preparation and presentation of the financial statements that give a true and fair view and are free from material misstatement, whether due to fraud or error.

In preparing the financial statements, management is responsible for assessing the Company's ability to continue as a going concern, disclosing, as applicable, matters related to going concern and using the going concern basis of accounting unless management either intends to liquidate the Company or to cease operations, or has no realistic alternative but to do so.

The Board of Directors are responsible for overseeing the Company's financial reporting process.

Auditor's Responsibilities for the Audit of the Financial Statements

Our objectives are to obtain reasonable assurance about whether the financial statements as a whole are free from material misstatement, whether due to fraud or error, and to issue an auditor's report that includes our opinion. Reasonable assurance is a high level of assurance, but is not a guarantee that an audit conducted in accordance with SAs will always detect a material misstatement when it exists. Misstatements can arise from fraud or error and are considered material if, individually or in the aggregate, they could reasonably be expected to influence the economic decisions of users taken on the basis of these financial statements.

As part of an audit in accordance with SAs, we exercise professional judgment and maintain professional scepticism throughout the audit. We also:

• Identify and assess the risks of material misstatement of the financial statements, whether due to fraud or error, design and perform audit procedures responsive to those risks, and obtain audit evidence that is sufficient and appropriate to provide a basis for our opinion. The risk of not detecting a material misstatement resulting from



fraud is higher than for one resulting from error, as fraud may involve collusion, forgery, intentional omissions, misrepresentations, or the override of internal control.

- Obtain an understanding of internal financial controls relevant to the audit in order to design audit procedures that are appropriate in the circumstances. Under section 143(3)(i) of the Act, we are also responsible for expressing our opinion on whether the Company has adequate internal financial controls system in place and the operating effectiveness of such controls.
- Evaluate the appropriateness of accounting policies used and the reasonableness of accounting estimates and related disclosures made by management.
- Conclude on the appropriateness of management's use of the going concern basis of accounting and, based on the audit evidence obtained, whether a material uncertainty exists related to events or conditions that may cast significant doubt on the Company's ability to continue as a going concern. If we conclude that a material uncertainty exists, we are required to draw attention in our auditor's report to the related disclosures in the financial statements or, if such disclosures are inadequate, to modify our opinion. Our conclusions are based on the audit evidence obtained up to the date of our auditor's report. However, future events or conditions may cause the Company to cease to continue as a going concern.
- Evaluate the overall presentation, structure and content of the financial statements, including the disclosures, and whether the financial statements represent the underlying transactions and events in a manner that achieves fair presentation.

We communicate with those charged with governance regarding, among other matters, the planned scope and timing of the audit and significant audit findings, including any significant deficiencies in internal control that we identify during our audit.

We also provide those charged with governance with a statement that we have complied with relevant ethical requirements regarding independence, and to communicate with them all relationships and other matters that may reasonably be thought to bear on our independence, and where applicable, related safeguards.

From the matters communicated with those charged with governance, we determine those matters that were of most significance in the audit of the financial statements of the current period and are therefore the key audit matters. We describe these matters in our auditor's report unless law or regulation precludes public disclosure about the matter or when, in extremely rare circumstances, we determine that a matter should not be communicated in our report because the adverse consequences of doing so would reasonably be expected to outweigh the public interest benefits of such communication.

Report on Other Legal and Regulatory Requirements

- 1. As required by the Companies (Auditor's Report) Order, 2016 ("the Order") issued by the Central Government in terms of Section 143(11) of the Act, we give in "Annexure A" a statement on the matters specified in paragraphs 3 and 4 of the Order.
- 2. As required by Section 143(3) of the Act, based on our audit we report that:
 - a) We have sought and obtained all the information and explanations which to the best of our knowledge and belief were necessary for the purposes of our audit.
 - b) In our opinion, proper books of account as required by law have been kept by the Company so far as it appears from our examination of those books.
 - c) The Balance Sheet, the Statement of Profit and Loss, Statement of Changes in Equity and the Statement of Cash Flow dealt with by this Report are in agreement with the relevant books of account.
 - d) In our opinion, the aforesaid financial statements comply with the Ind AS specified under Section 133 of the Act, read with Rule 7 of the Companies (Accounts) Rules, 2014.
 - e) On the basis of the written representations received from the directors as on March 31, 2020 taken on record by the Board of Directors, none of the directors is disqualified as on March 31, 2020 from being appointed as a director in terms of Section 164 (2) of the Act.
 - f) With respect to the adequacy of the internal financial controls over financial reporting of the Company and the operating effectiveness of such controls, refer to our separate Report in "Annexure B".



- g) With respect to the other matters to be included in the Auditor's Report in accordance with the requirements of section 197(16) of the Act, as amended: In our opinion and to the best of our information and according to the explanations given to us, the remuneration paid by the Company to its directors during the year is in accordance with the provisions of section 197 of the Act.
- With respect to the other matters to be included in the Auditor's Report in accordance with Rule 11 of the Companies (Audit and Auditors) Rules, 2014, as amended in our opinion and to the best of our information and according to the explanations given to us:
 - i. The Company has disclosed the impact of pending litigations on its financial position in its financial statements. (Refer Note no 23 & 24 to the financial statement).
 - ii. The Company did not have any long term contracts including derivative contracts for which there were any material foreseeable losses.
 - iii. The company was not required to transfer, any amount to the Investor Education and Protection Fund.

For SSVS & Co., Chartered Accountants, Firm Registration No. 021648C

(Vipul Sharma) F.C.A. Partner Membership No. 74437

Place : Noida **Dated :** 20th June, 2020 **UDIN No. :** 20074437AAAAAY1414



ANNEXURE TO THE AUDITORS' REPORT

Annexure A to the Auditors' Report

(Referred to in paragraph (1) of our Report on other legal and regulatory requirement of even date to the shareholders of **UTTAM SUGAR MILLS LIMITED** for the period ended 31st March, 2020)

- 1. a) The Company has maintained records showing particulars including quantitative details and situation of its principal Property, Plant and Equipment accordingly the Property, Plant and Equipment are physically verified by the management according to a phased programme designed to cover all the items over a period of three years which, in our opinion, is reasonable having regards to the size of the Company and the nature of its assets. Pursuant to the programme, a portion of the Property, Plant and Equipment has been physically verified by the management during the year and no material discrepancies have been noticed on such verification.
 - b) The title deeds of the immovable property as disclosed in the Property, Plant and Equipment (note No.4A to the Ind AS financial statements) are held in the name of the Company, except for the following freehold land:

1 At Village-Barkatour Pudrikburd Pargana-Kiratour 0.11	S.No.	Property Description	Balance Sheet Value (Rs in Lakhs)
Tehsil-Najibabad, Distt-Bijnor (U.P.), Khasra, No12.	1.	At Village–Barkatpur, Pudrikhurd, Pargana Tehsil-Najibabad Distt-Bijnor (U.P.) Khasra No -12	a-Kiratpur, 0.11

However, the Company is in process to register this land in name of the Company.

- 2. (a) The physical verification of inventory has been conducted by the management at reasonable intervals.
 - (b) On the basis of our examination, in our opinion, discrepancies noticed on such physical verification of inventory as compared to the book records were not material and have been properly dealt with in the books of account.
- 3. According to information made available to us, the Company has not granted any loan or advance in the nature of Loan, secured or unsecured to Companies, firm, Limited Liability partnerships or other parties covered in the register maintained under section 189 of the Act, accordingly Para 3(iii)(a) to (c) of the Order are not applicable to the Company.
- 4. In our opinion and according to the information and explanations given to us, no loan, investment, guarantees and security stated under section 185 and 186 of the Companies Act, 2013 have been given/made by the Company therefore, para 3(iv) of the order is not applicable.
- 5. On the basis of information and explanations given to us and our scrutiny of Company's records, in our opinion, the Company has not accepted any public deposits within the meaning of section 73 to 76 or any other relevant provisions of the Act and the rules frames there under. The directives issued by the Reserve Bank of India are not applicable to the Company.
- 6. We have broadly reviewed the books of account maintained by the Company in respect of products pursuant to the order made by the Central Government for the maintenance of the cost records under section 148(1) of the Act and are of the opinion that, prima-facie, the prescribed account and records have been maintained and are being made up. We however as not required have not made a detailed examination of such records with a view to determine whether these are accurate or complete.
- 7. (a) According to the information and explanations given to us the Company is generally regular in depositing with appropriate authorities, undisputed statutory dues including Provident Fund, Income Tax, Customs Duty, Excise Duty, Goods and service tax, Value added Tax, Cess and other statutory dues applicable to it. As explained to us, the provisions of Employees State Insurance are not applicable to the Company. Further, there was no arrears of undisputed statutory dues outstanding as at 31st March, 2020 for a period of more than six months from the date they became payable.
 - (b) According to the information and explanations given to us, the disputed statutory dues of Sales tax, Excise duty and Income Tax aggregating to Rs. 49.87 Lakhs that have not been deposited are given below:-



Name of Statute	Nature of Dues	Amount (Rs. In Lakhs)	Forum where dispute is pending
Sales Tax Laws	Sales Tax/Entry Tax	7.45	High Court
Central Excise Act, 1944	Excise Duty/Service tax	13.55	Commissioner (Appeal)
Income Tax Act,1961	Income Tax	28.87	Commissioner (Appeal)
Total		49.87	

Further, in respect of Custom Duty, Value added Tax and Cess, Good and Service Tax, it has been informed that there are no dues, which have not been deposited on account of any dispute.

8. In our opinion and according to the information and explanations given to us, there were no delay in repayment of dues to Banks/others except Uttarakhand State Govt. Soft Loan amounting to Rs. 1055.25 Lakhs (Refer Note No 17(ii) B), which continues to be unpaid.

The Company has not issued any debentures.

- 9. Based upon the audit procedures performed and the information and explanations given by the management, the Company has not raised moneys by way of initial public offer or further public offer including debt instruments. The term loans were applied for the purpose for which they were taken.
- 10. During the course of our examination of the books and records of the Company, carried out in accordance with the generally accepted auditing practices in India, and according to the information and explanation given to us, we have neither come across any instance of material fraud by the Company or on the Company by its officers or employees noticed or reported during the year nor have we been informed of any such case by the management.
- 11. Based upon the audit procedures performed and the information and explanations given by the management, the managerial remuneration has been paid or provided in accordance with the requisite approvals mandated by the provisions of section 197 read with Schedule V to the Companies Act, 2013.
- 12. In our opinion, the Company is not a Nidhi Company. Therefore, the provisions of clause 3 (xii) of the Order are not applicable to the Company.
- 13. In our opinion, all transactions with the related parties are in compliance with section 177 and 188 of Companies Act, 2013 and the details have been disclosed in the Financial Statements as required by applicable Indian Accounting Standard.
- 14. Based upon the audit procedures performed and the information and explanations given by the management, the Company has not made any preferential allotment or private placement of shares or fully or partly convertible debentures during the year under review. Accordingly, the provisions of clause 3 (xiv) of the Order are not applicable to the Company and hence not commented upon.
- 15. Based upon the audit procedures performed and the information and explanations given by the management, during the year the Company has not entered into any non-cash transactions with directors or persons connected with him. Accordingly, the provisions of clause 3 (xv) of the Order are not applicable to the Company and hence not commented upon.
- 16. In our opinion, the Company is not required to be registered under section 45 IA of the Reserve Bank of India Act, 1934 and accordingly, the provisions of clause 3 (xvi) of the Order are not applicable to the Company and hence not commented upon.

For SSVS & Co., Chartered Accountants, Firm Registration No. 021648C

(Vipul Sharma) F.C.A. Partner Membership No. 74437

Place : Noida **Dated :** 20th June, 2020 **UDIN No. :** 20074437AAAAAY1414



Annexure - B to the Auditors' Report

Report on the Internal Financial Controls under Clause (i) of Sub-section 3 of Section 143 of the Companies Act, 2013 ("the Act")

We have audited the internal financial controls over financial reporting of Uttam Sugar Mills Limited ("the Company") as at 31 March,2020 in conjunction with our audit of the financial statements of the Company for the period ended on that date.

Management's Responsibility for Internal Financial Controls

The Company's management is responsible for establishing and maintaining internal financial controls based on the internal control over financial reporting criteria established by the Company considering the essential components of internal control stated in the Guidance Note on Audit of Internal Financial Controls over Financial Reporting issued by the Institute of Chartered Accountants of India ('ICAI'). These responsibilities include the design, implementation and maintenance of adequate internal financial controls that were operating effectively for ensuring the orderly and efficient conduct of its business, including adherence to Company's policies, the safeguarding of its assets, the prevention and detection of frauds and errors, the accuracy and completeness of the accounting records, and the timely preparation of reliable financial information, as required under the Companies Act, 2013.

Auditors' Responsibility

Our responsibility is to express an opinion on the Company's internal financial controls over financial reporting based on our audit. We conducted our audit in accordance with the Guidance Note on Audit of Internal Financial Controls over Financial Reporting (the "Guidance Note") and the Standards on Auditing, issued by ICAI and deemed to be prescribed under section 143(10) of the Companies Act, 2013, to the extent applicable to an audit of internal financial controls, both applicable to an audit of Internal Financial Controls and, both issued by the Institute of Chartered Accountants of India. Those Standards and the Guidance Note require that we comply with ethical requirements and plan and perform the audit to obtain reasonable assurance about whether adequate internal financial controls over financial reporting was established and maintained and if such controls operated effectively in all material respects.

Our audit involves performing procedures to obtain audit evidence about the adequacy of the internal financial controls system over financial reporting and their operating effectiveness. Our audit of internal financial controls over financial reporting included obtaining an understanding of internal financial controls over financial reporting, assessing the risk that a material weakness exists, and testing and evaluating the design and operating effectiveness of internal control based on the assessed risk. The procedures selected depend on the auditor's judgment, including the assessment of the risks of material misstatement of the financial statements, whether due to fraud or error.

We believe that the audit evidence we have obtained is sufficient and appropriate to provide a basis for our audit opinion on the Company's internal financial controls system over financial reporting.

Meaning of Internal Financial Controls over Financial Reporting

A Company's internal financial control over financial reporting is a process designed to provide reasonable assurance regarding the reliability of financial reporting and the preparation of financial statements for external purposes in accordance with generally accepted accounting principles. A Company's internal financial control over financial reporting includes those policies and procedures that (1) pertain to the maintenance of records that, in reasonable detail, accurately and fairly reflect the transactions and dispositions of the assets of the Company; (2) provide reasonable assurance that transactions are recorded as necessary to permit preparation of financial statements in accordance with generally accepted accounting principles, and that receipts and expenditures of the Company are being made only in accordance with authorizations of management and directors of the Company; and (3) provide reasonable assurance regarding prevention or timely detection of unauthorized acquisition, use, or disposition of the Company's assets that could have a material effect on the financial statements.

Inherent Limitations of Internal Financial Controls over Financial Reporting

Because of the inherent limitations of internal financial controls over financial reporting, including the possibility of collusion or improper management override of controls, material misstatements due to error or fraud may occur and not be detected. Also, projections of any evaluation of the internal financial controls over financial reporting to future



periods are subject to the risk that the internal financial control over financial reporting may become inadequate because of changes in conditions, or that the degree of compliance with the policies or procedures may deteriorate.

Opinion

In our opinion, the Company has, in all material respects, an adequate internal financial controls system over financial reporting and such internal financial controls over financial reporting were operating effectively as at 31 March, 2020, based on the internal control over financial reporting criteria established by the Company considering the essential components of internal control stated in the Guidance Note on Audit of Internal Financial Controls Over Financial Reporting issued by the Institute of Chartered Accountants of India.

For SSVS & Co., Chartered Accountants, Firm Registration No. 021648C

(Vipul Sharma) F.C.A. Partner Membership No. 74437

Place : Noida **Dated :** 20th June, 2020 **UDIN No. :** 20074437AAAAAY1414

BALANCE SHEET AS	AT 31 ST MA	RCH 2020	(Rs. in Lakhs)
Particulars	Note No.	As at 31⁵t March, 2020	As at 31st March, 2019
I. ASSETS			
(1) Non-Current Assets			
(a) Property, plant and equipment	4A	56,930.52	58,175.73
(b) Capital work in progress	4B	4,461.39	1,134.37
(c) Other intangibile assets	4C	101.19	10.08
(d) Financial assets			
(i) Other financial assets	6	36.74	46.59
(e) Deferred tax assets (net)	7	2,940.73	4,490.16
(f) Other Non-current assets	8	1,373.18	1,292.70
Total (1)	Ŭ	65,843.75	65,149.63
(2) Current assets			
(a) Inventories	9	93,025.26	98,872.66
(b) Financial assets			
(i) Trade and other receivables	5	5,042.14	5,301.05
(ii) Cash and cash equivalents	10	573.42	1,044.57
(iii) Bank balance other than cash and cash equivalents	11	405.71	354.87
(iv) Other financial assets	6	10,470.32	2,085.93
(c) Other current assets	12	615.70	418.67
Total (2)		110,132.55	108,077.75
(3) Assets classified as held for sale	13	620.27	736.62
Total Assets (1+2+3)		176,596.57	173,964.00
II. EQUITY AND LIABILITIES			
(1) Equity			
(a) Equity Share Capital	14	3,813.81	3,813.81
	14	-	19,606.13
(b) Other Equity Total (1)	15	24,702.51	
(2) Non-Current Liabilities		28,516.32	23,419.94
(a) Financial liabilities	16	23,132.72	27,723.52
(i) Borrowings	17	5,278.30	4,680.34
(ii) Other financial liabilities		5,278.30 1,918.62	1,701.30
 (b) Deferred revenue (including Government grant) (c) Provisions 	18	1,229.44	956.90
(c) Provisions Total (2)	19	1,229.44	
Iotal (2)		31,559.08	35,062.06
(3) Current Liabilities			
(a) Financial liabilities			
(i) Borrowings	16	45,729.39	32,725.68
(ii) Trade and others payable	20		
Total Outstanding dues of Micro and Small Enterprises		220.49	1,058.20
Total Outstanding dues of Creditors Other than Micro and Sma	III Enterprises	50,615.89	63,636.52
(iii) Other financial liabilities	17	15,668.01	14,043.23
(b) Deferred revenue (including Government grant)	18	550.64	442.17
(c) Other current liabilities	21	1,327.04	1,259.34
(d) Provisions	19	217.47	173.25
(e) Current tax liabilities (net of advance tax)	22	1,490.39	1,541.76
Total (3)		115,819.32	114,880.15
(4) Liabilities for Assets classified held for sale		701.85	601.85
Total Equity & Liabilities (1+2+3+4)		176,596.57	173,964.00
Corporate information	1		
Significant accounting policies and estimates	2-3		
Contingent Liabilities	23		
Capital Commitments	24		

Capital The accompanying notes are an integral part of the financial statements.

AS PER OUR REPORT OF EVEN DATE Firm Registration No.021648C For SSVS & Co.

Chartered Accountants

Membership No.074437

Partner

Place : Noida Date : 20th June, 2020

(FCA VIPUL SHARMA)

(SANJAY BHANDARI) Chief Financial Officer

(RAJ KUMAR ADLAKHA) Managing Director

(G.RAMARATHNAM) Chief-Legal and Corporate Affairs & Company Secretary for and on behalf of Board of Directors

(ASHOK KUMAR AGGARWAL) **Executive Director**

> (S. L. SHARMA) Chief Operating Officer

25th Annual Report 2019-20







STATEMENT OF PROFIT AND LOSS FOR THE YEAR ENDED 31ST MARCH, 2020

(Rs. in Lakhs)

				(Ks. in Lakhs)
Particulars		Note No.	Year Ended 31⁵t March, 2020	Year Ended 31⁵t March, 2019
I. Revenue from Operati II. Other Income	ons	25 26	164,482.61 1,043.19	122,813.51 870.91
III. Total Income (I+II)			165,525.80	123,684.42
V. Expenses Cost of material consu Purchases of Stock-in- Change in inventories	trade	27	116,461.76 73.31	113,708.70
	rogress & Stock in Trade penses	28 29 30 4 31	5,839.91 7,135.65 7,897.07 2,923.56 16,752.34	(26,611.72) 6,169.77 8,035.85 2,663.22 12,347.02
Total Expenses			157,083.60	116,312.84
/. Profit before tax (III-I	V)		8,442.20	7,371.58
VI. Tax expense (refer no Current tax Deferred tax (Net of M Income tax for earlier	1AT credit entitlement)		1,497.50 1,586.93 195.21	1,646.00 (91.06) 4.73
Total Tax Expenses			3,279.64	1,559.67
VII. Profit for the year (V	·VI)		5,162.56	5,811.91
(i) Items that will not k(ii) Income tax relating	e income (Refer note no. 33) be reclassified to profit or loss to items that will not be recla		(103.68)	17.32
to profit or loss			37.50	(6.00)
Total Other Comprehe		A./II /III.	(66.18)	
-	rehensive income for the year		5,096.38	5,823.23
	l loss comprehensive income fo	-		
(refer note no.34 p)	are (Nominal value per share	e KS. 10/-)		
- Basic (Rs.) - Diluted (Rs.)			13.53 13.53	15.24 15.24
 Basic (Nos.) Diluted (Nos.) Corporate information Significant accounting p 	d in computing earnings per	1 2-3	38138120 38138120	38138120 38138120
Contingent Liabilities Capital Commitments The accompanying notes	s are an integral part of the fina	23 24 ncial statements.		
AS PER OUR REPORT OF			for and on beh	alf of Board of Directors
Firm Registration No.021 For SSVS & Co.	648C			
Chartered Accountants				K KUMAR AGGARWAL) Executive Director
(FCA VIPUL SHARMA)	(SANJAY BHANDARI)	(G.RAM	ARATHNAM)	(S. L. SHARMA)

Chief-Legal and Corporate

Affairs & Company Secretary

(FCA VIPUL SHARMA) Partner

Membership No.074437

Date : 20th June, 2020

(SANJAY BHANDARI) Chief Financial Officer

(S. L. SHARMA) Chief Operating Officer

Place : Noida



Particulars	Year Ended	2020 (Rs. in Lakhs Year Ended
	31 st March 2020	31⁵t March 2019
. CASH FLOW FROM OPERATING ACTIVITIES		
Net Profit before tax Adjustments for:	8,442.20	7,371.58
Other comprehensive income	(103.68)	17.32
Depreciation and amortisation expenses	2,923.56	2,663.22
Finance cost Interest expense based on effective interest rate	6,807.26 1,089.81	6,869.63 1,166.22
Loss on sale/discard of assets		1.75
Profit on sale of assets Interest income based on effective interest rate	(121.71) (527.64)	(30.02) (660.69)
Income recognized under EPCG Scheme	(97.46)	
Interest Income	(29.45)	(26.24) (37.65)
Operating Profit before Working Capital Changes	18,382.89	17,335.12
Working Capital Adjustment		101,000,17
Decrease/(Increase) in inventory Decrease/(Increase) in trade receivables	5,847.40 258.90	(26,800.45) (370.48)
Decrease/(Increase) in other financial assets	(8,386.43)	(1,653.52
Decrease/(Increase) in other assets	(197.03)	38.25
Decrease/(Increase) in other bank balances	(40.98)	94.14
(Decrease)/Increase in other financial liabilities (Decrease)/Increase in trade payable	976.03 (14,027.72)	(1,141.57) 26,523.33
(Decrease)/Increase in provisions	316.76	167.09
(Decrease)/Increase in other liabilities	67.69	250.41
	(15,185.38)	(2,892.79)
Cash generated from operations	3,197.51	14,442.32
Direct taxes paid	(1,744.58)	(131.24)
Net Cash flow from Operating Activities	1,452.93	14,311.09
. CASH FLOW FROM INVESTING ACTIVITIES		
Purchase of property plant and equipment	(5,112.25)	(5,238.70)
Sale Proceeds/Advance of Fixed assets held for Disposal Sale Proceeds of Fixed Assets	216.35 228.90	584.31 64.95
Interest received	220.70	37.65
Net Cash used in Investing Activities	(4,637.55)	(4,551.79)
. CASH FLOW FROM FINANCING ACTIVITIES		
Finance cost paid	(6,986.27)	(6,692.17
Proceeds from borrowings (Term loans)	9,208.12	15,545.73
Repayments of borrowings (Term loans) Proceeds from borrowings (Working capital)	(13,352.74) 13,003.71	(9,646.32 (9,245.56
Repayments of unsecured loans	(17.94)	(3.26
Net Cash flow from Financing Activities	1,854.88	(10,041.58)
Net Increase/(Decrease) in Cash and cash equivalents (A+B+C)	(1,329.74)	(282.28
Cash and cash equivalents as at beginning	752.73	1,035.01
Cash and cash equivalents as at closing	(577.01)	752.73
econciliation of Cash and cash equivalents as per the cash flow statements		
	As at	As at
Particulars	31 st March, 2020	31 st March, 2019
a) Balance with banks on current accounts	552.26	1,021.05
b) Cash on hand	21.16	23.52
Closing cash and cash equivalents (Refer Note no.10)	573.42	1,044.57
c) Less: Book overdraft balance (Refer note no.17 ii B)	1,150.43	291.84
Closing Cash and cash equivalents for the purpose of cash flow statement	(577.01)	752.73

AS PER OUR REPORT OF EVEN DATE Firm Registration No.021648C For SSVS & Co.

Chartered Accountants

(FCA VIPUL SHARMA)

Membership No.074437

Date : 20th June, 2020

Partner

Place : Noida

(SANJAY BHANDARI) Chief Financial Officer (RAJ KUMAR ADLAKHA) Managing Director

(G.RAMARATHNAM) Chief-Legal and Corporate Affairs & Company Secretary

for and on behalf of Board of Directors

(ASHOK KUMAR AGGARWAL) Executive Director

> **(S. L. SHARMA)** Chief Operating Officer

25th Annual Report 2019-20



(Rs. in Lakhs)

Uttam Sugar Mills Limited

STATEMENT OF CHANGES IN EQUITY FOR THE YEAR ENDED 31st MARCH 2020

(a) Equity Share Capital:

	For the year ended 31 st March, 2020			For the year ended 31 st March, 2019		
Particulars	Balance as at 01.04.2019	Changes in equity share capital during the year	Balance as at 31.03.2020	Balance as at 01.04.2018	Changes in equity share capital during the year	Balance as at 31.03.2019
38138120 Equity Shares of Rs.10/- each fully paid up	3,813.81	-	3,813.81	3,813.31	-	3,813.31

(b) Other Equity

Balance as at 31st March, 2020

	Surplus				
Particulars	Securities premium	Retained earnings	Other comprehensive income	Total other equity	
Balance as at 1 st April, 2019	15,252.82	4,353.31	-	19,606.13	
Profit for the year		5,162.56	(66.18)	5,096.38	
Changes in equity during the year ended 31 st March, 2020					
Transfer from/to other comprehensive income/retained earnings		(66.18)	66.18	-	
Balance as at 31 st March, 2020	15,252.82	9,449.69	-	24,702.51	

The accompanying notes are an integral part of the financial statements.

AS PER OUR REPORT OF EVEN DATE Firm Registration No.021648C For SSVS & Co.

Chartered Accountants

(SANJAY BHANDARI)

Chief Financial Officer

(G.RAMARATHNAM) Chief-Legal and Corporate

(RAJ KUMAR ADLAKHA)

Managing Director

Affairs & Company Secretary

for and on behalf of Board of Directors

(ASHOK KUMAR AGGARWAL) Executive Director

> **(S. L. SHARMA)** Chief Operating Officer

Partner Membership No.074437

(FCA VIPUL SHARMA)

Place : Noida Date : 20th June, 2020



Notes on Financial Statements for the Year ended 31st March 2020

Note No. 1 Corporate Information

Uttam Sugar Mills Ltd. ("USML" or the Company) is a public limited Company incorporated and domiciled in India. The registered office of the Company is situated at Village Libberheri, Tehsil Roorkee, Distt. Haridwar (Uttarakhand).

The Company's shares are listed on the BSE Limited and National Stock Exchange of India Ltd.

The Company is engaged in the manufacture of Sugar, Industrial Alcohol and Generation of Power. The financial statements of the Company are for the year ended 31st March, 2020 and are prepared in Indian Rupees being the functional currency. The values in Indian Rupees are rounded off to Lakhs, except otherwise indicated.

The financial statements for the year ended 31st March, 2020 was approved for issue by the Board of Directors of the Company on 20th June 2020 and is subject to the adoption by the shareholders in the Annual General Meeting.

Note No. 2 Significant Accounting Policies

2.1 Statement of compliance with Ind AS

The financial statements of the Company have been prepared to comply with the Indian Accounting Standards ('Ind AS') notified under Companies (Indian Accounting Standards) Rules, 2015 (as amended with effect from 1st April, 2016) read with Section 133 of the Companies Act, 2013.

All the Ind AS issued and notified by the Ministry of Corporate Affairs under the Companies (India Accounting Standards) Rules 2015 (As amended) till the financial statements are approved for issue by the Board of Directors has been considered in preparing these financial statements.

2.2 Basis of preparation

These financial statements have been prepared in accordance with Ind AS under the historical cost basis except for the following.

- i) Certain financial assets and financial liabilities measured at fair value and
- ii) Defined benefits plan- plan assets measured at fair value.

Historical cost is generally based on the fair value of the consideration is exchange for goods and service.

2.3 The Company presents assets and liabilities in the balance sheet based on current/non-current classification. An asset is treated as current when it is:

- i) Expected to be realized or intended to be sold or consumed in normal operating cycle,
- ii) Held primarily for the purpose of trading,
- iii) Expected to be realized within twelve months after the reporting period,
- iv) Cash or cash equivalent unless restricted from being exchanged or used to settle a liability for at least twelve months after the reporting period, or
- v) Carrying current portion of non-current financial assets.
- All other assets are classified as non-current.

A liability is current when:

- i) It is expected to be settled in normal operating cycle,
- ii) It is held primarily for the purpose of trading,
- iii) It is due to be settled within twelve months after the reporting period,
- iv) There is no unconditional right to defer the settlement of the liability for at least twelve months after the reporting period, or
- v) It includes current portion of non-current financial liabilities.

All other liabilities are classified as non-current

2.4 Recent accounting pronouncements

Ministry of Corporate Affairs has not notified new Standard or amendments to the existing standards.



Notes on Financial Statements for the Year ended 31st March 2020

2.5 Revenue recognition

Revenue is recognized to the extent it is probable that the economic benefits will flow to the Company and revenue can be reliably measured. The Company recognizes sale of goods when the significant risks and rewards of ownership are transferred to the Buyer, usually on delivery of goods.

Revenue is measured at the fair value of the consideration received / receivable taking into account contractually defined terms of payment net of discounts, volume rebates and excluding taxes or duties collected on behalf of the Government.

Revenue from sale of power is recognized when the units generated are transmitted to the pooling station, in accordance with the terms and conditions of the power purchase agreement entered into by the Company with the purchasing parties.

Income from sale of REC is recognized on delivery of REC to the customers 'account.

Interest income from a financial asset is recognized when it is probable that the economic benefits will flow to the Company and the amount of income can be measured reliably. Interest income is accrued on a time basis, by reference to the principal outstanding and at the "effective interest rate" that exactly discounts estimated future cash receipts through the expected life of the financial asset to that asset's gross carrying amount.

Insurance claims are accounted for on the basis of claims admitted / expected to be admitted and to the extent that there is no uncertainty in receiving the claims.

All other incomes are accounted for on accrual basis.

2.6 Expenses

All expenses are accounted for on accrual basis.

2.7 Property, plant and equipment and Capital work in progress (CWIP)

All property, plant and equipment are measured at cost less accumulated depreciation and accumulated impairment losses, if any. Free hold land is not depreciated. The cost of an asset includes the purchase cost of materials, including import duties and non-refundable/ creditable taxes and any directly attributable cost of bringing an asset to the location and condition of its intended use interest on borrowing used to finance the construction of qualifying assets are capitalized as part of the cost of the asset until such time that the asset is ready for its intended use.

When significant parts of property, plant and equipment are required to be replaced at intervals, the Company depreciates them separately based on their specific useful lives. Likewise, when a major refurbishment is performed, its cost is recognized in the carrying amount of the plant and equipment as a replacement if the recognition criteria are satisfied. All other repairs and maintenance costs are recognized in statement of profit and loss as incurred.

Directly attributable expenditure (including finance cost relating to borrowed funds for construction or acquisition of fixed assets) incurred on projects under implementation are treated as pre-operative expenses pending allocation to the assets and are shown under CWIP, CWIP is stated at the amount expended up to balance sheet date on assets or property, plant and equipment that are not yet ready for their intended use.

When parts of an item of property, plant and equipment have different useful lives, they are accounted for as separate items (major components) of property, plant and equipment.

The cost and related accumulated depreciation are eliminated from the financial statements upon disposal/ sale or retirement of the asset and the resultant gains or losses (difference between the sale proceeds and the carrying amount of the assets) are recognized in the Statement of profit and Loss.

2.8 Depreciation methods, estimated useful lives and residual value

- a) Depreciation on tangible fixed assets is provided on Straight Line basis so as to charge the cost of the assets or the amount substituted for costs in case of revalued assets less its residual value over the useful life of the respective asset as prescribed under part C of Schedule II to the Companies Act, 2013. Residual value has been considered as 5% of the cost of the respective assets.
- b) Leasehold Building Developments are amortized at lower of period of lease or ten years.
- c) Intangible Assets are amortized over a period of economic benefits not exceeding ten years.
- d) Depreciation/amortization on assets added, sold or discarded during the year is provided on pro rata basis.



Notes on Financial Statements for the Year ended 31st March 2020

2.9 Intangible assets (Computer software)

Intangible assets are stated at cost of acquisition net of recoverable taxes less accumulated amortization/ depletion and impairment loss, if any. The cost comprises purchase price, borrowing costs, and any cost directly attributable to bringing the asset to its working condition for the intended use. Gains or losses arising from de-recognition of an intangible asset are measured as the difference between the net disposal proceeds and the carrying amount of the asset and are recognized in the Statement of profit and loss when the asset is derecognized. Computer software is amortized over a period of three years.

2.10 Inventories

Inventories (other than By-products) are valued at lower of cost or net realizable value.

Inventories of Renewal Energy Certificates (REC) are valued at lower of cost or net realizable value.

Inventories on stock in trade are valued at lower of cost or net realizable value.

Cost of inventories has been determined on current cost.

Cost of finished goods and Work in Progress has been worked out on absorption cost basis.

By- products and residuals are valued at net realizable value.

2.11 Government Grants

Government grants are recognized at fair value when there is reasonable assurance that the grant would be received and the Company would comply with all the conditions attached with them.

Government grants related to PPE are treated as deferred revenue (included under non-current liabilities with current portion considered under current liabilities) and are recognized and credited in the statement of profit and loss on systematic and rational basis and included under other income.

Government grants related to revenue nature are recognized on a systematic basis in the Statement of profit and Loss over the periods necessary to match them with the related costs which they are intended to compensate and are adjusted with the related expenditure.

(If not related to a specific expenditure, it is taken as income and presented under: other Income)

2.12 Borrowing costs

Borrowing costs that are directly attributable to the acquisition, construction or production of assets are capitalized as part of the cost of such assets. A qualifying asset is one that necessarily takes substantial period of time to get ready for its intended use. Interest income earned on the temporary investment of specific borrowings pending their expenditure on qualifying assets is deducted from the borrowing costs eligible for capitalization. All other borrowing costs are charged to the profit and loss statement in the period in which they are incurred.

2.13 Leases

The Company evaluates if an arrangement qualifies to be a lease as per the requirements of a lease requires significant judgement. The Company uses significant judgement in assessing the lease term (including anticipated renewals) and the applicable discount rate.

The Company determines the lease term as the non –cancellable period of a lease, together with both periods covered by an option to extend the lease if the company is reasonably certain to exercise that option, and periods covered by an option to terminate the lease if the company is reasonably certain not to exercise that option. In assessing whether the company is reasonably certain to exercise an option to terminate a lease, it considers all relevant facts and circumstances that create an economic incentive for the company to exercise the option to extend the lease, or not to exercise the option to terminate the lease term if there is a change in the non-cancellable period of a lease.

2.14 Provisions, contingent liabilities and contingent assets.

Provisions involving substantial degree of estimation in measurement are recognized when there is a present obligation as a result of past events and it is probable that there will be an outflow of resources.

If the effect of the time value of money is material, provisions are determined by discounting the expected future cash flows at current pre-tax rate that reflects current market assessments of the time value of money and the risks specific to the liability when discounting is used, the increase in the passage of time is recognized as finance costs.

A contingent liability is a possible obligation that arises from past events whose existence will be confirmed by the occurrence or non-occurrence of one or more uncertain future events beyond the control of the Company or a present obligation that is not recognized because it is not probable that an out flow of recourses will be



Notes on Financial Statements for the Year ended 31st March 2020

required to settle the obligation. A contingent liability also arises in extremely rare cases where there is liability that can't be recognized because it can't be measured reliably.

A contingent liability is not recognized in the financial statements, but discloses its existence in the Financial Statement.

When the realization of income is virtually certain, then the related asset is no longer a contingent asset, and is recognized as an asset.

Provisions, contingent liabilities and contingent assets are reviewed at each balance sheet date.

2.15 Dividend payable

Final dividend on shares is recorded as a liability on the date of approval by the shareholders and interim dividend are recorded as a liability on the date of declaration by the Company's Board of Directors. A corresponding amount is recognized directly in equity.

2.16 Foreign currency transactions

Transactions in foreign currency are recorded at the exchange rate prevailing on the date of transaction. Monetary items denominated in foreign currencies at the year ended translated at the year ended rates which is likely to be realized from, or required to disburse at the balance sheet date. Exchange differences arising on settlement of monetary items at rates different from those at which they were initially recorded / reported in financial statements are recognized as income or expense in the year in which they arise.

Non-monetary items which are carried at historical cost denominated in a foreign currency are translated using the exchange rate at the date of the initial transaction.

2.17 Employee benefits

- a) Short-term employee benefits are recognized as an expense at the undiscounted amount in the Statement Profit & Loss Account of the period in which the related service is rendered.
- b) Long-term employee benefits are recognized as an expense in the Statement Profit & Loss Account for the year in which the employee has rendered services.

i) Compensated absences

Accumulated leave, which is expected to be utilized within next 12 months, is treated as short term employee benefit and this is shown under current provisions in the Balance Sheet. The Company treats accumulated leave expected to be carried forward beyond twelve months, as Long term employee benefits and shown under Long term provisions in the Balance sheet.

ii) Defined Benefit Plans

The Company provides for retirement benefits in the form of gratuity. The Company's liability towards this benefit is determined on the basis of actuarial valuation using projected unit credit method at the date of Balance sheet. Actuarial gain and Losses in respect of such benefits are recognized in Statement of Profit & Loss A/c.

2.18 Financial instruments

A Financial instrument is any contract that gives rise to financial assets of one entity and a financial liability or equity instrument of another party.

A. Financial Assets

a. Initial recognition

The Company classifies financial instruments, or their component parts, on initial recognition as a financial asset, a financial liability or an equity instrument in accordance with the substance of the contractual arrangement. Financial instruments are recognized when the Company becomes a party to the contractual provisions of the instrument. Financial instruments are recognized initially at fair value plus transactions costs that are directly attributable to the acquisition or issue of the financial instrument, except for financial assets at fair value through statement of profit and loss, which are initially measured at fair value, excluding transaction costs (which is recognized in statement of profit and loss).

b. Subsequent measurement

i) Financial assets carried at amortized cost (AC)

A financial asset is subsequently measured at amortized cost if it is held within a business model whose objective is to hold the asset in order to collect contractual cash flows and the contractual terms of



Notes on Financial Statements for the Year ended 31st March 2020

the financial asset give rise on specified dates to cash flows that are solely payments of principal and interest on the principal amount outstanding.

ii) Financial assets at fair value through other comprehensive income (FVTOCI)

A financial asset is subsequently measured at fair value through other comprehensive income if it is held within a business model whose objective is achieved by both collecting contractual cash flows and selling financial assets and the contractual terms of the financial asset give rise on specified dates to cash flows that are solely payments of principal and interest on the principal amount outstanding.

iii) Financial assets at fair value through statement of profit and loss (FVTPL)

Equity instruments

All equity investments in scope of Ind AS 109 are measured at fair value either as at FVTOCI or FVTPL. The Company makes such election on instrument-by-instrument basis. For equity instruments measured as at FVTOCI, all fair value changes on the instrument, excluding dividends, are recognized in the OCI. Equity instruments included within the FVTPL category are measured at fair value with all changes recognized in the Statement of Profit & Loss account.

c. De-recognition

- A Financial Assets (or where applicable, part of financial assets) is primarily derecognized when:
- 1. The contractual right to receive cash flows from the assets have expired or
- 2. The Company has transferred its right to receive cash flow from the financial assets and subsequently all the risks and rewards of ownership of the assets to third party.

d. Reclassification of financial assets

Company determines the classification of financial assets and liabilities on initial recognition. After initial recognition, no reclassification is made for financial assets which are equity instruments and financial liabilities.

e. Impairment of financial assets

The Company recognized loss allowance using the expected credit loss (ECL) model for the financial assets which are not fair valued through Statement of Profit and loss. Loss allowance for trade receivable with no significant financing component is measured at an amount equal to life time ECL

For all other financial assets, expected credit loss are measured at an amount equal to the twelve month ECL, unless there has been a significant increase in credit risk from initial recognition in which case those are measured at lifetime ECL.

B. Financial liabilities

a. Initial recognition and measurement

All financial liabilities are recognized initially at fair value and in case of loans and borrowings and payables, net of directly attributable cost. The Company's financial liabilities include trade and other payable, loans and borrowing including bank over drafts, financial guarantee contracts and derivative financial instruments. Fees of recurring nature are directly recognized in statement of profit and loss as finance cost.

b. Subsequent measurement

Financial liabilities are subsequently carried at amortized cost using the effective interest method. For trade and other payables maturing within one year from the balance sheet date, the carrying amounts approximate fair value due to the short maturity of these instruments.

i) Loans and borrowings

After initial recognition, interest bearing loans and borrowings are subsequently measured at amortized cost using the effective interest rate (EIR) method. Gains and losses are recognized in statement of profit and loss when liabilities are de-recognized. Amortized cost is calculated by taking into account any discount or premium on acquisition and fees or costs that are an integral part of the EIR. The EIR amortization is included as finance cost in the statement of profit and loss.

ii) Compound financial instruments

At the issue date the fair value of the liability component of a compound instrument is estimated using the market interest rate for a similar non-convertible instrument. This amount is recorded as a



Notes on Financial Statements for the Year ended 31st March 2020

liability at amortized cost using the effective interest method until extinguished upon conversion or at the instrument's redemption date. The equity component is determined as the difference of the amount of the liability component from the fair value of the instrument. This is recognized in equity, net of income tax effects, and is not subsequently re-measured.

c. De-recognition of financial instruments

A financial liability is derecognized where the obligation under the liability is discharged or cancelled or expires where an existing financial liability is replaced by another from the same tender on substantially different terms, or the terms of an existing liability are substantially modified, such an exchange or modification is treated as the de-recognition of the original liability and the recognition of new liability. The difference in the respective carrying amounts is recognized in the statement of Profit and Loss.

d. Offsetting of financial instruments

Financial assets and financial liabilities including derivative instruments are offset and the net amount is reported in the Balance sheet, if there is a currently enforceable legal right to offset the recognized amounts and there is an intention to settle on a net basis or to realize the assets and settle the liabilities simultaneously.

e. Fair value measurement

Fair value is a market-based measurement, not an entity-specific measurement. Under Ind AS, fair valuation of financial instruments is guided by Ind AS 113 "Fair Value Measurement" (Ind AS – 113).

For some assets and liabilities, observable market transactions or market information might be available. For other assets and liabilities, observable market transactions and market information might not be available. However, the objective of a fair value measurement in both cases is the same to estimate the price at which an orderly transaction to sell the asset or to transfer the liability would take place between market participants at the measurement date under current market conditions (i.e. an exit price at the measurement date from the perspective of a market participant that holds the asset or owes the liability).

Three widely used valuation techniques specified in the said Ind AS are the market approach, the cost approach and the income approach which have been dealt with separately in the said Ind AS.

Each of the valuation techniques stated as above proceeds on different fundamental assumptions, which have greater or lesser relevance, and at times there is no relevance of a particular methodology to a given situation. Thus, the methods to be adopted for a particular purpose must be judiciously chosen. The application of any particular method of valuation depends on the Company being evaluated, the nature of industry in which it operates, the Company's intrinsic strengths and the purpose for which the valuation is made.

In determining the fair value of financial instruments, the Company uses a variety of methods and assumptions that are based on market conditions and risks existing at each balance sheet date.

The Company uses the following hierarchy for determining and disclosing the fair value of financial instruments by valuation technique:

- Level 1 : Quoted prices (unadjusted) in active markets for identical assets or liabilities.
- **Level 2** : Inputs other than quoted prices included within Level 1 that are observable for the asset or liability, either directly or indirectly.

Level 3 : Inputs for the assets or liabilities that are not based on observable market data (unobservable inputs)

f) Share capital

An equity instrument is a contract that evidences residual interest in the assets of the Company after deducting all of its liabilities. Incremental costs directly attributable to the issuance of new equity shares are recognized as a deduction from equity, net of any tax effects.

2.19 Impairment Non-financial assets

The carrying amount of any property, plant and equipment and intangible assets with finite lives are reviewed at each balance sheet date, if there is any indication of impairment based on internal /external factor. An asset is impaired when the carrying amount of the asset exceeds the recoverable amount. Recoverable amount is higher of an asset's or cash generating unit's net selling price and its value in use. Recoverable amount is determined for an individual asset, unless the asset does not generate cash inflows that are largely independent of those from other assets or group of assets.



Notes on Financial Statements for the Year ended 31st March 2020

An impairment loss is charged to the Statement of Profit and loss in the year in which an asset is identified as impaired. An impairment loss recognized in prior accounting periods is reversed if there has been change in the estimate of the recoverable amount. At each balance sheet date, the Company assesses whether there is any indication that any property, plant and equipment and intangible assets with finite lives may be impaired. If any such impairment exists, the recoverable amount of an asset is estimated to determine the extent of impairment. If at the balance sheet date there is an indication that a previously assessed impairment loss no longer exists, the recoverable amount but not exceeding written down value which would have been reported if the impairment loss had not been recognized.

2.20 Taxes

Income tax expense comprises current tax and deferred tax and is recognized in the Statement of Profit and Loss except to the extent it relates to items directly recognized in Equity or in Other Comprehensive Income (OCI).

Current tax

Provision for current tax is made with reference to taxable income computed for the accounting period for which the financial statements are prepared by applying the tax rates and laws that are enacted or substantively enacted at the balance sheet date. The tax is recognized in statement of profit and loss, except to the extent that it related to items recognized in the OCI or in other equity. In this case, the tax is also recognized in other comprehensive income and other equity.

Deferred tax

Deferred tax is recognized using the balance sheet approach. Deferred tax assets and liabilities are recognized for deductible and taxable temporary differences arising between the tax base of assets and liabilities and their carrying amount in financial statements, except when the deferred tax arises from the initial recognition of goodwill or an asset or liability in a transaction that is not a business combination and affects neither accounting nor taxable profits or loss at the time of the transaction.

Deferred tax assets are recognized for deductible temporary differences, the carry forward of unused tax credits and any unused tax losses to the extent that it is probable that taxable profit will be available against which the deductible temporary differences, and the carry forward of unused tax credits and unused tax losses can be utilized.

The carrying amount of deferred tax assets is reviewed at each balance sheet date and reduced to the extent that it is no longer probable that sufficient taxable profit will be available to allow all or part of the deferred tax assets to be recovered.

Unrecognized deferred tax assets are re-assessed at each balance sheet date and are recognized to the extent that it has become probable that future taxable profits will allow the deferred tax asset to be recovered.

Deferred tax assets and liabilities are measured at the tax rates that are expected to apply in the year when the asset is realized or the liability is settled, based on tax rates (and tax laws) that have been enacted or substantively enacted at the balance sheet date.

Deferred tax assets and deferred tax liabilities are offset if a legally enforceable right exists to set off deferred tax assets against deferred tax liabilities and the deferred taxes relate to the same taxable entity and the same taxation authority.

MAT Credit

Credit of MAT is recognized as an asset only when and to the extent there is convincing evidence that the Company will pay normal income tax during the specified period, i.e., the period for which MAT credit is allowed to be carried forward. In the year in which the MAT credit becomes eligible to be recognized as an asset, the said asset is created by way of a credit to the statement of profit and loss account and shown as MAT credit entitlement. The Company reviews the same at each Balance Sheet date and written down the carrying amount of MAT credit entitlement to the extent there is no longer convincing evidence to the effect that the Company will pay normal income tax during the specified period.

2.21 Earnings per Share

The Company presents basic and diluted earnings per share ("EPS") data for its equity shares. Basic EPS is calculated by dividing the profit/loss before other comprehensive income/loss for the year attributable to equity shareholders of the Company by the weighted average number of equity shares outstanding during the period. Diluted EPS is determined by adjusting the profit/loss before other comprehensive income/loss for the year attributable to equity shareholders and the weighted average number of equity shares outstanding for the year attributable to equity shareholders and the weighted average number of equity shares outstanding for the effects of all dilutive potential equity shares.



Notes on Financial Statements for the Year ended 31st March 2020

2.22 Non-current assets (or disposal groups) held for sale and discontinued operations

a) Non-current assets (or disposal groups) are classified as held for sale if their carrying amount would be recovered principally through a sale/distribution rather than through continuing use and a sale/distribution is considered highly probable.

Actions required to complete the sale/distribution should indicate that it is unlikely that significant changes to the sale/ distribution would be made or that the decision to sell/distribute would be withdrawn. Management must be committed to sale/distribution expected within one year from the date of classification.

b) Immediately before the initial classification of the assets (and disposal groups) as held for sale, the carrying amount of the assets (or all the assets and liabilities in the disposal groups) are measured in accordance with their applicable accounting policy.

Non-current assets (or disposal groups) held for sale/for distribution to owners are subsequently measured at the lower of their carrying amount and fair value less costs to sell, except for assets such as deferred tax assets, assets arising from employee benefits and financial assets which are specifically exempt from this requirement.

- c) Non-current assets including those that are part of a disposal group (PPE and Intangible assets) once classified as held for sale/ distribution to owners are neither depreciated nor amortized. Interest and other expenses attributable to the liabilities of a disposal group classified as held for sale continue to be recognized.
- d) Non-current assets (including assets of a disposal group) classified as held for sale are presented separately from the other assets in the Balance sheet. The liabilities of a disposal group classified as held for sale/ distribution are presented separately from other liabilities in the Balance sheet.
- e) A disposal group qualifies as discontinued operation, if it is a component of equity that has either being disposed of or is classified as Held for sale, and that represents a separate major line of business or geographical area of operations, or is part of a single co-ordinate plan to dispose of a separate major line of business or geographical area of operations or is a subsidiary exclusively with a view to resale.

Discontinued operations are excluded from the results of continuing operations and are presented separately as a single amount as profit or loss after tax from discontinued operations in the Statement of Profit and Loss and comparative information is restated accordingly.

f) All notes to the financial statements mainly include amounts for continuing operations, unless stated otherwise.

2.23 Segment reporting

Operating segments are reported in a manner consistent with the internal reporting provided to the chief operating decision-maker. Revenue and expenses are identified to segments on the basis of their relationship to the operating activities of the segment. Inter segment revenue are accounted for based on the cost price. Revenue, expenses, assets and liabilities which are not allocable to segments on a reasonable basis, are included under "Unallocated revenue/ expenses/ assets/ liabilities".

The chief operating decision-maker, who is responsible for allocating resources and assessing performance of the operating segments, has been identified as the Managing Director who makes strategic decisions.

The accounting policies adopted for segment reporting are in line with the accounting policies adopted for preparing and presenting the financial statements of the Company as a whole.

2.24 Cash and cash equivalents

Cash and cash equivalents in the Balance sheet comprise cash on hand, cheques on hand, balance with banks on current accounts and short term, highly liquid investments with an original maturity of three months or less and which carry insignificant risk of changes in value.

For the purpose of the Cash Flow Statement, Cash and cash equivalents consist of Cash and cash equivalents, as defined above and net of outstanding book overdrafts as they are considered an integral part of the Company's cash management.

2.25 Cash Flow Statement

Cash flows are reported using the indirect method, whereby profit/loss before tax is adjusted for the effects of transactions of a non-cash nature, any deferrals or accruals of past or future operating cash receipts or payments and item of income or expenses associated with investing or financing flows. The cash flows from operating, investing and financing activities of the Company are segregated.



Notes on Financial Statements for the Year ended 31st March 2020

Note No. : 3 Significant accounting judgment, estimates and assumptions

The preparation of the financial statements requires the use of accounting estimates, which, by definition would seldom equal the actual results. Management also needs to exercise judgment and make certain assumptions in applying the Company accounting policies and preparation of financial statements.

The use of such estimates, judgments and assumptions affect the reported amounts of revenue, expenses, assets and liabilities including the accompanying disclosures and the disclosure of contingent liabilities. Uncertainty about these assumptions and estimates could result in outcomes that require a material adjustment to the carrying amount of assets or liabilities affected in the future periods.

Estimates and judgments are continually evaluated. They are based on historical experience and other factors including expectations of future events that may have a financial impact on the Company and that are believed to be reasonable under the circumstances.

Estimates and Assumptions

The Company has based its assumptions and estimates on parameters available when the financial statement was prepared. Existing circumstances and assumptions about future developments, however, may change due to market changes or circumstances arising that are beyond the control of the Company. Such changes are reflected in the assumptions when they occur.

The key assumptions concerning the future and other key sources of estimation uncertainty at the balance sheet date that have a significant risk of causing a material adjustment to the carrying amounts of assets and liabilities within the next financial year are described below.

- i) Estimations of uncertainties relating to the global health pandemic from COVID-19: The Company has considered the possible impact of internal and external factors that may result from the pandemic relating to COVID-19 known to the management up to date of approval of these accounts, to assess and finalize the carrying amount of assets and liabilities. In developing the assumptions relating to the possible future uncertainties in the global economic conditions because of pandemic, the company, as at the date of approval of these financial statements has used internal and external sources of information including credit reports and related information, economic forecasts. The Company has performed sensitivity analysis on the assumptions used and based on current estimates expects the carrying amount of these assets will be recovered. The impact of COVID-19 on the Company's financial statements may differ from that estimated as at the date of approval of these condensed financial statements.
- ii) Depreciation and useful lives of property, plant and equipment: Property, plant and equipment are depreciated over the estimated useful lives of the assets, after taking into account their estimated residual value. Management reviews the estimated useful lives and residual values of the assets annually in order to determine the amount of depreciation to be recorded during any reporting period. The useful lives and residual values are based on the Company's historical experience with similar assets and take into account anticipated technological changes. The depreciation for future periods is adjusted if there are significant changes from previous estimates.
- **iii) Income Tax:** Management judgment is required for calculation of income tax and deferred tax assets and liabilities. Deferred tax assets are recognized for unused losses (carry forward of prior years' losses) and unused tax credit to the extent that it is probable that taxable profit would be available against which the losses could be utilized. The Company reviews at each balance sheet date the carrying amount of deferred tax. The factor used in estimate may differ from actual outcome which may lead to significant adjustment in the amounts in financial statement.

Minimum Alternative Tax (MAT) credit is recognized as an asset only when and to the extent there is convincing evidence that the Company will pay normal income tax during the specified period in the year in which the MAT credit becomes eligible to be recognized as an asset. The Company reviews the same at each balance sheet date and written down the carrying amount of MAT credit entitlement to the extent there is no longer convincing evidence to the effect that the Company will pay normal income tax during the specified period

iv) Recoverability of trade receivable: Judgments are required in assessing the recoverability of overdue trade receivables and determining whether a provision against those receivables is required. Factors considered



Notes on Financial Statements for the Year ended 31st March 2020

include the credit rating of the counterparty, the amount and timing of anticipated future payments and any possible actions that can be taken to mitigate the risk of non-payment.

- v) Provisions: Provisions and liabilities are recognized in the period when it becomes probable that there will be a future outflow of funds resulting from past operations or events and the amount of cash outflow can be reliably estimated. The timing of recognition and quantification of the liability require the application of judgment to existing facts and circumstances, which can be subject to change. Since the cash outflows can take place many years in the future, the carrying amounts of provisions and liabilities are reviewed regularly and adjusted to take account of changing facts and circumstances.
- vi) Impairment of non-financial assets: The Company assesses at each reporting date whether there is an indication that an asset may be impaired. If any indication exists, or when annual impairment testing for an asset is required, the Company estimates the asset's recoverable amount. An asset's recoverable amount is the higher of an asset's or CGU's fair value less costs of disposal and its value in use. It is determined for an individual asset, unless the asset does not generate cash inflows that are largely independent of those from other assets or groups of assets. Where the carrying amount of an asset or CGU exceeds its recoverable amount, the asset is considered impaired and is written down to its recoverable amount. In assessing value in use, the estimated future cash flows are discounted to their present value using pretax discount rate that reflects current market assessments of the time value of money and the risks specific to the asset. In determining fair value less costs of disposal, recent market transaction are taken into account, if no such transactions can be identified, an appropriate valuation model is used.
- vii) Estimation of Defined benefit obligations: The Company's obligation on account of gratuity and compensated absences is determined based on actuarial valuation.

An actuarial valuation involves making various assumptions that may differ from actual developments in the future. These include the determination of the discount rate, future salary increases and mortality rates. Due to the complexities involved in the valuation and its long-term nature, a defined benefit obligation is highly sensitive to changes in these assumptions. All assumptions are reviewed at each financial year end.

- viii)Impairment of financial assets: The impairment provisions for financial assets are based on assumptions about risk of default and expected cash loss rates. The Company uses judgment in making these assumptions and selecting the inputs to the impairment calculation, based on Company's past history, existing market conditions as well as forward looking estimates at the end of each reporting period.
- ix) Fair value measurement of financial instruments: The key assumptions concerning the future and other key sources of estimation uncertainty at the reporting date that have a significant risk of causing a material adjustment to the carrying amounts of assets and liabilities within the next financial year. The Company based its assumptions and estimates on parameters available when the financial statements were prepared. Existing circumstances and assumptions about future developments, however, may change due to market changes or circumstances arising that are beyond the control of the Company. Such changes are reflected in the assumptions when they occur.
- x) Material uncertainty about going concern: In preparing financial statements, management has made an assessment of Company's ability to continue as a going concern. Financial statements are prepared on a going concern basis. The Management is aware, in making its assessment, of material uncertainties related to events or conditions that may cast significant doubt upon the Company's ability to continue as a going concern.

2020
ch 2(
31 st Mar
3
ended
ear
r the Y
s fo
Statement
Stat
es on Financial
uo
Notes

Note No. - 4 : Property, Plant and Equipments, Intangible Assets and Capital Work in Progress for the Year Ended as on 31.03.2020

(Rs. in Lakhs)

		GROSS	BLOCK		DEPREC	CIATION/	AMORTIS	ATION	NETB	LOCK
Nature of Assets	As on 01.04.2019	Additions during the Year	Sold/ Adjustment during the Year	As on 31.03.2020	Upto 31.03.2019	For the Year	On Sale/ Adjustment	Upto 31.03.2020	As on 31.03.2020	As on 31.03.2019
A. Tangible Assets										
Freehold Land (Factory)	10,465.79	'	105.39	10,360.40	'	ı	1	1	10,360.40	10,465.79
Freehold Land (Others)	14.12	•	•	14.12	-	•	•	-	14.12	14.12
Building	4,989.52	148.63	'	5,138.15	546.81	193.28	1	740.09	4,398.06	4,442.71
Leasehold Building Developments	72.02	I	1	72.02	3.27	1.19	ı	4.46	67.56	68.75
Plant and Machinery	48,445.48	1,163.05	•	49,608.53	6,342.56	2,515.25	•	8,857.81	40,750.72	42,102.92
Furniture and Fixtures	112.20	79.94	ı	192.14	58.02	13.86	ı	71.88	120.26	54.18
Office Equipments	323.82	58.03	-	381.85	148.47	61.57	-	210.04	171.81	175.35
Weigh Bridges	498.11	43.22	I	541.33	108.61	36.45	-	145.06	396.27	389.50
Vehicles & Tractors	602.65	261.96	18.32	846.29	144.59	71.25	16.52	199.32	646.97	458.06
Live Stock	4.35		I	4.35			-	-	4.35	4.35
Total (A)	65,528.06	1,754.83	123.71	67,159.18	7,352.33	2,892.85	16.52	10,228.67	56,930.52	58,175.73
B. Capital Work in Progress										
Building, Plant & Equipment									4,461.39	1,134.37
Total (B)									4,461.39	1,134.37
C. Other Intangible Assets										
Computer Software	18.28	1.82	I	20.10	8.20	3.30		11.50	8.60	10.08
Right to use Assets (refer note no. 34 i)	I	120.00	I	120.00	1	27.41	I	27.41	92.59	1
Total (C)	18.28	121.82	•	140.10	8.20	30.71	•	38.91	101.19	10.08
Grand Total (A+B+C)	65,546.34	1,876.65	123.71	67,299.28	7,360.53	2,923.56	16.52	10,267.58	61,493.10	59,320.18
Previous Year	61,071.68	5,040.47	565.81	65,546.34	4,698.02	2,663.22	0.71	7,360.53	59,320.18	58,102.61
Notes : 1. Vehicles includes Motor Cars having gross book value of Rs.458.58 Lakhs (Previous Year Rs.87.37 lakhs) which are purchased on Hire Purchases Basis. 2. Freehold Land aggregating to Rs. 0.11 lakhs (Previous Year Rs. 6.49 lakhs) are pending for registraion in name of Company.	tor Cars havir gating to Rs.	ng gross book 0.11 lakhs (Pr∈	value of Rs.4 vious Year R	58.58 Lakhs (s. 6.49 lakhs)	Previous Year are pending f	Rs.87.37 lakh or registraion	s) which are p in name of C	ourchased on ompany.	Hire Purchase	s Basis.

Uttam Sugar Mills Limited





Notes on Financial Statements for the Year ended 31st March 2020

D	ticulars	As at	As at
Par	ticulars	31 st March, 2020	31 st March, 2019
No	te No. : 5 Trade And Other Receivables (Carried at Amortized Cost)		
(i)	Trade Receivable (Unsecured, considered good)		
	Trade receivables	5,042.14	5,301.05
	Total (i)	5,042.14	5,301.05
(ii)	Trade Receivable (Unsecured, considered Doubtful)		
	Trade receivables	9.97	9.97
	Less : Provision for doubtful debts	9.97	9.97
	Total (ii)		
	Total (i+ii)	5,042.14	5,301.05
	te No. : 6 Other Financial Assets (Unsecured, considered good, unless ted otherwise)		
(i)	Non-Current (Unsecured, considered good)		
	Carried at amortized cost		
	Security deposits with others	8.00	8.00
	Fixed deposits with banks and other Govt. deptt.		
	(Bank deposits with more than 12 months maturity)		
	For Molasses storage fund (earmarked) (including interest)	28.74	38.59
	Total (i)	36.74	46.59
(ii)	Current (Unsecured, considered good) Carried at amortized cost		
	Advances to employees	72.84	67.04
	Security deposits with others	71.26	10.33
	Claim receivable	10,326.22	2,008.56
	Total (ii)	10,470.32	2,085.93
	Total (i+ii)	10,507.06	2,132.52



Notes on Financial Statements for the Year ended 31st March 2020

i the leaf ended 51		(Rs. in Lakhs)
As at 01.04.2019	During the year	As at 31.03.2020
0.50	(37.50)	(37.00)
9,684.44	449.11	10,133.55
	-	1,250.00
5.44	(3.83)	1.61
10,940.38	407.78	11,348.16
1,955.28	1,540.31	3,495.59
421.46	108.04	529.50
13,053.80	(2,790.00)	10,263.80
15,430.54	(1,141.65)	14,288.89
4,490.16	(1,549.43)	2,940.73
4,490.16	(1,549.43)	2,940.73
	As at 01.04.2019	As at 01.04.2019 During the year 0.50 (37.50) 9,684.44 449.11 1,250.00 - 5.44 (3.83) 10,940.38 407.78 1,955.28 1,540.31 421.46 108.04 13,053.80 (2,790.00) 15,430.54 (1,141.65) 4,490.16 (1,549.43)

Particulars	As at 31 st March, 2020	As at 31 st March, 2019
Note No. : 8 Other Non-Current Assets		
(Unsecured, Considered good unless stated otherwise)		
Capital Advances		
To Others	549.17	387.15
To Related parties (refer note no. 34 m)	565.33	649.40
Balance with Income Tax department (under protest)	4.00	4.00
Tax Deducted at Sources	185.32	184.82
Security deposits with Government authorities (including interest)	56.34	51.70
Prepaid expenses	13.02	15.63
Total	1,373.18	1,292.70
Note No. : 9 Inventories (Valued at cost or net realisable value, whichever is lower unless stated otherwise)		
(a) Raw material	279.17	164.88
(b) Work-in-progress	1,103.70	1,415.96
(c) Finished Goods	04 402 74	02 (02 02
Sugar Industrial alcohol	84,493.71 325.43	93,603.83 260.78
Senitizer	525.45 1.98	
Banked power	68.95	
Renewal Energy Certificates (REC)	00.75	8.04
(d) Stock in Trade	- 64.64	0.04
	5,103.75	1,620.75
(f) Stores, Spare Parts and Packing Materials	1,583.93	1,705.71
Total	93,025.26	98,872.66
Carrying amount of inventories pledged as security for Borrowings	36,507.50	32,725.68

25th Annual Report 2019-20



Notes on Financial Statements for the Year ended 31st March 2020

Particulars	As at 31⁵t March, 2020	As at 31 st March, 2019
Note No. : 10 Cash and Cash Equivalents		
Balances with banks		
On current accounts	552.26	1,021.05
Cash on hand	21.16	23.52
Total	573.42	1,044.57
Note No. : 11 Bank balances other than Cash and Cash Equivalents		
Earmarked balances		
Fixed deposits for molasses storage fund		
Current portion of original maturity period more than 12 months (Including Interest)	0.53	13.74
Original maturity period upto 12 months (Including Interest)	3.60	25.44
Fixed deposits pledged with bank and other Govt. deptt.		
Current portion of original maturity period more than 12 months	-	-
Original maturity period upto 12 months	401.58	315.69
Total		
	405.71	354.87
Note No. : 12 Other Current Assets		
(Unsecured, considered good)		
Advances other than capital advances		
To Suppliers and others	79.22	37.05
To Related parties (refer note no. 34 m) Balance with Government authorities	5.48 40.85	0.05 65.90
GST Receivable	186.16	
Security deposits with Government authorities	11.31	23.37
Prepaid expenses	191.96	
Other advances	100.72	146.99
Total	615.70	418.67
Note No. : 13 Assets Classified as Held for Sale		
Assets held for disposal	620.27	736.62
Total	620.27	736.62



· · · · ·

Uttam Sugar Mills Limited

Notes on Financial Statements for the Year ended 31st March 2020

		(Rs. in Lakhs)
Particulars	As at 31 st March, 2020	As at 31st March, 2019
Note No. : 14 Share Capital		
(a) Authorised		
Equity Share Capital		
70000000 (P.Y. 70000000) Equity Shares of Rs. 10/- each	7,000.00	7,000.00
Redeemable Preference Share Capital		
13500000 (P.Y. 13500000) Preference Shares of Rs.100/- each	13,500.00	13,500.00
Total (a)	20,500.00	20,500.00
(b) Issued, Subscribed and Paid-up Capital		
38138120 (P.Y. 38138120) Equity Shares of Rs.10/- each fully paid up	3,813.81	3,813.81
Total (b)	3,813.81	3,813.81

a) Terms & Conditions of Equity Shares

- 1. The Company has one class of Equity shares having a par value of Rs.10/- each.
- 2. Each shareholder is eligible for one vote per shares held.
- 3. The dividend, if any, proposed by the Board of Directors is subject to the approval of shareholders in the Annual General Meeting, except in the case of interim dividend.
- 4. In the event of liquidation, the Equity shareholders are eligible to receive the remaining assets of the Company after distribution of all preferential amounts, in proportion of their shareholding.
- b) The Company does not have any holding company/subsidiary company and associate company.

c) Shares in the Company held by each shareholders holding more than 5% shares

Name of Equity Shareholders	As 31 st Mar	at ch 2020	As 31st Mar	
	No. of Shares held	Percentage (%)	No. of Shares held	Percentage (%)
Uttam Adlakha & Sons Holdings Pvt. Limited	16301224	42.74%	16301224	42.74%
Lipi Boilers (P) Limited	3515000	9.22%	3515000	9.22%
Uttam Industrial Engineering (P) Limited	2750000	7.21%	2750000	7.21%

d) There are Nil number of shares (Previous Year Nil) reserved for issue under option and contracts/commitment for the sale of shares/disinvestment including the terms and amounts.

 e) For the period of five years immediately preceeding the date at which the balance sheet is prepared *Particulars* Aggregate number and class of shares allotted as fully paid up pursuant to Contract(s) without payment being received in cash
 Aggregate number and class of shares allotted as fully paid up by way of bonus shares
 Nil
 Aggregate number and class of shares bought back
 Nil
 Aggregate number and class of shares bought back
 Nil
 There are no securities (Previous Year nil) convertible into Equity shares.

g) The Company's shares are fully paid up.

h) Reconciliation of No. of Shares Outstanding:

Particulars	31.03.2020	31.03.2019
Equity Shares		
At the beginning of the year	38138120	38138120
Change during the year	-	-
At the end of the year	38138120	38138120



Notes on Financial Statements for the Year ended 31st March 2020

Notes on Financial Statements for the Yea		(Rs. in Lakhs)
Particulars	As at 31 st March, 2020	As at 31 st March, 2019
Note No. : 15: Other Equity		
Other Reserves		
(a) Security Premium		
As per last Balance Sheet	15,252.82	15,252.82
(b) Retained Earnings		
Balance as per Last Balance Sheet	4,353.31	(1,469.92)
Add : Profit for the Year	5,162.56	5,811.91
Add : Other comprehensive income/(Loss) for the year	(66.18)	11.32
Total (b)	9,449.69	4,353.31
Total (a+b)	24,702.51	19,606.13
Note No. : 16 Borrowings		
(i) Non-current		
Carried at amortized Cost		
(A) Secured Loan		
Term Loans - from Banks	12,741.05	10,168.07
Zila Sahkari Bank Ltd., Ghaziabad	6,653.91	8,576.71
Zila Sahkari Bank Ltd., Bulandshahr Uttarakhand State Co-Op. Bank Limited	690.08 5,397.06	1,381.99 209.37
Term Loans - from Banks Soft Loans		536.43
Punjab National Bank		266.68
IDBI Bank Limited	-	64.18
State Bank of India Indian Overseas Bank		71.56 62.73
Oriental Bank of Commerce	-	26.35
Uttarakhand State Co-Op. Bank Limited	-	44.93
From entities other than banks		
- From Govt. of India, Sugar Development Fund (SDF)	216.99	449.72
CC Under Repayment from Banks	10,030.94	16,466.14
Punjab National Bank	6,703.00	10,828.00
IDBI Bank Limited	932.74	1,506.74
State Bank of India	680.20	1,360.40
Indian Overseas Bank	1,229.00	1,985.00
Oriental Bank of Commerce	486.00	786.00
Vehicle Loans		
- From Banks	94.62	38.38
- From Non banking finance company	21.81	19.53
B) Unsecured Loans		
- Loan from related parties (refer note no.34 m)	27.31	45.25
Total (i)	23,132.72	27,723.52

91



(Rs. in Lakhs) As at As at **Particulars** 31st March, 2020 31st March, 2019 (ii) Current Secured Loans (A) Loan repayable on demand **Cash Credit from Banks** Punjab National Bank 16,792.14 17,524.55 State Bank of India 13,055.88 5,792.30 Uttarakhand State Co-Op. Bank Limited 5,456.86 Zila Sahkari Bank Limited, Ghaziabad 4,500.92 7,768.27 Zila Sahkari Bank Limited, Bulandshahr 1,976.26 1,640.56 Zila Sahkari Bank Limited, Muzaffarnagar 3,947.33 45,729.39 Total (ii) 32,725.68 68,862.11 Total (i + ii) 60,449.20

Notes on Financial Statements for the Year ended 31st March 2020

I) Terms & Conditions of Secured Loans

a) Security Clauses:

1. Term Loan, Soft Loan & CC Under Repayment (except term loan from Co-Operative Banks):

- i. Term Loans and CC under repayment from Banks are secured on first pari passu charge by way of Joint Equitable Mortgage on Company's immovable properties and first charge by way of hypothecation of all movable properties of the Company on pari passu basis, subject to prior charge created / to be created in favour of Company's Bankers (except Co-operative bank loan) for securing borrowings for working capital requirements of the Company.
- ii. Term Loans and CC under repayment from Banks are also secured by third pari-passu charge basis on whole of the current assets (stock, book debts etc.), both present and future.
- iii.Term Loans and CC under repayment from Banks are also secured by way of Pledge on pari-passu basis of 34,84,170 Equity Shares in the company held by individual Promoters of the Company viz. Mr. Raj Kumar Adlakha, Rajan Adlakha and Ranjan Adlakha.
- iv. Term Loans and CC under repayment from Banks are also guaranteed by Managing Director and two other promoters of the Company (viz. Mr. Rajan Adlakha & Mr. Ranjan Adlakha) and corporate guarantees of three Promoter Companies (viz. Uttam Industrial Engineering Private Limited, Uttam Sucrotech Limited and Lipi Boilers Private Limited).
- v. CC Under Repayment is additionally secured by :
 - Pledge on pari-passu basis of 60,00,000 Equity Shares held by three promoter companies viz. M/s Uttam Industrial Engineering Pvt. Limited, M/s Uttam Sucrotech Limited and M/s Lipi Boilers Private Limited.
 - Joint Equitable Mortgage on the immovable properties situated at H-2, Kaushambi, Ghaziabad owned by a group company, M/s Uttam Housinginfra Limited.
 - Corporate Guarantee by two group Companies viz. M/s Uttam Adlakha & Sons Holdings Private Limited and M/s Uttam Housinginfra Limited.

vi. Soft Loan is additionally secured by :

- Joint Equitable Mortgage on the immovable properties situated at H-2, Kaushambi, Ghaziabad owned by a group company, M/s Uttam Housinginfra Limited.
- Corporate Guarantee by a group Company viz M/s Uttam Housinginfra Limited.

2. Term Loan from Govt. of India, Sugar Development Fund through IFCI Ltd.:

Term Loan from Govt. of India, Sugar Development Fund through IFCI Ltd is secured by an exclusive second charge on movable assets (except book debts) and Company's immovable properties.



Notes on Financial Statements for the Year ended 31st March 2020

3. Term Loan from Uttarakhand State Co-Operative Bank Limited:

i) Term Loan/Soft Loan

Term Loan from Uttarakhand State Co-Operative Bank Limited is secured by Residual charge on all movable assets forming part of fixed/block assets both present & future, and Joint Equitable Mortgage on company's immovable properties situated at Village Libberheri, Roorkee, District Haridwar (Uttarakhand) on Residual Charge basis created or to be created, and also guaranteed by Managing Director.

ii) Term Loan for cane payment and Libberheri (Distillery)

Term Loan from Uttarakhand State Co-Operative Bank Limited is secured by First charge on all movable assets forming part of fixed/block assets and Joint Equitable Mortgage on company's immovable properties, both present & future on pari-passu basis, situated at Village Libberheri, Roorkee, District Haridwar (Uttarakhand) on First Charge basis, created/to be created and also guaranteed by Managing Director.

4. Term Loan from Zila Sahkari Bank Limited, Ghaziabad:

a) For off season expenses including repair and maintenance

Term Loans from Zila Sahkari Bank Limited, Ghaziabad for the sugar factories of the company situated at Village Shermau, Village Khaikheri and Village Barkatpur, are secured on Residual charge basis on movable assets forming part of fixed/block assets, both present & future, and Joint Equitable Mortgage on company's immovable properties situated at the respective factories for which credit facility is availed and also guaranteed by Managing Director and further secured by corporate guarantee of M/s Lipi Boilers Pvt. Ltd.

b) For payment of cane price arrears of Sugar Season 2016-17 and 2017-18

Term Loans from Zila Sahkari Bank Limited, Ghaziabad for the sugar factories of the company situated at Village Shermau, Village Khaikheri and Village Barkatpur, are secured on First charge basis on all movable assets forming part of fixed/block assets and Joint Equitable Mortgage on company's immovable properties, both present & future on pari-passu basis, belonging to respective factories for which credit facilities are availed and also guaranteed by Managing Director.

c) Term Loan for Incineration Boiler installation at Barkatpur Unit

Term Loans from Zila Sahkari Bank Limited, Ghaziabad for installation of Incineration Boiler at Barkatpur Unit is secured on First charge basis on all Fixed assets of the sugar factory at Barkatpur Unit of the Company, both present & future on pari-passu basis, including assets created/to be created out of the said Term Loan and also guaranteed by Managing Director.

5. Term Loan from Zila Sahkari Bank Limited, Bulandshahr:-

Term Loan from Zila Sahkari Bank Limited, Bulandshahr is secured/to be secured on Residual charge basis on the block assets, both present & future, of the Company and first charge basis on the assets created out of the said loan, and also guaranteed by Managing Director and further secured by corporate guarantee of M/s Lipi Boilers Pvt. Ltd.

6. Vehicle loans:

Vehicle loans from banks and Non-Banking Finance Company are secured by way of hypothecation of vehicle financed by them.

II) Term & Condition of Unsecured Loans

Unsecured Loans from Related parties shall be repayable after a period of eight years from the date of disbursement/ renewal of loan. Interest will be accrued annually on 31st March every year but is payable on maturity or date of repayment of loan, whichever is earlier.

III) For Short Term Borrowings

- 1. Non-Fund Based Working Capital Limits from Punjab National Bank & State Bank of India (Working Capital Limits)
 - a) Working Capital Limits from Banks are secured/to be secured by first pari passu charges by hypothecation of stocks of raw materials, sugar, molasses, other stores and spares and book debts/receivables of the Company both present and future and third pari passu charge on immovable assets of the Company.
 - b) Working Capital Limits from Banks are also secured by way of Pledge on pari-passu basis of 34,84,170 Equity Shares in the company held by individual Promoters of the Company viz. Mr. Raj Kumar Adlakha, Rajan Adlakha and Ranjan Adlakha.
 - c) Working Capital Limits from Banks are also guaranteed by Managing Director and two other promoters of the Company (viz. Mr. Rajan Adlakha & Mr. Ranjan Adlakha) and corporate guarantees of





Notes on Financial Statements for the Year Ended 31st March 2020

three Promoter Companies (viz. Uttam Industrial Engineering Private Limited, Uttam Sucrotech Limited and Lipi Boilers Private Limited).

- d) Non-Fund based Working Capital Limits from Punjab National Bank is additionally secured by :
 - Pledge on pari-passu basis of 60,00,000 Equity Shares held in the Company, held by three promoter companies viz. Uttam Industrial Engineering Private Limited, Uttam Sucrotech Limited and Lipi Boilers Private Limited.
 - Joint Equitable Mortgage on the immovable properties situated at H-2, Kaushambi, Ghaziabad owned by a group company, M/s Uttam Housing infra Limited.
 - Also Guaranteed by two group Companies viz. M/s Uttam Adlakha & Sons Holdings Private Limited and M/s Uttam Housinginfra Limited.

2. Short Term Working Capital Loan from State Bank of India

Short term Working Capital Loan from State Bank of India are secured by Hypothecation of Sufficient free Stocks of Sugar to cover-up the Loan amount and Margin and also guaranteed by Sh. Raj Kumar Adlakha, Sh. Ranjan Adlakha and Sh. Rajan Adlakha.

3. Working Capital Demand Loan from State Bank of India

Working Capital Demand Loan from State Bank of India are secured by Exclusive Charge by way of pledge of stocks kept under commodity backed warehouse receipt finance scheme of SBI and also guaranteed by Sh. Raj Kumar Adlakha, Sh. Ranjan Adlakha and Sh. Rajan Adlakha.

4. Cash Credit (Pledge) Limit from Punjab National Bank:-

- a) Cash Credit (Pledge) Limit from Punjab National Bank is secured by way of pledge of warehouse receipt covering sugar stocks in possession of collateral managers appointed by bank.
- b) Cash Credit (Pledge) Limit from Punjab National Bank is also guaranteed by Managing Director (Mr. Raj Kumar Adlakha) and two other promoters of the Company (viz. Mr. Rajan Adlakha & Mr. Ranjan Adlakha) and corporate guarantees of five Promoter / Group Companies (viz. Uttam Industrial Engineering Private Limited, Uttam Sucrotech Limited, Lipi Boilers Private Limited, Uttam Housinginfra Limited and Uttam Adlakha & Sons Holdings Private Limited).
- c) Cash Credit (Pledge) Limit from Punjab National Bank is secured/to be secured on the third pari passu charge on immovable assets of the Company.
- d) Cash Credit (Pledge) Limit from Punjab National Bank is also secured by way of Pledge on pari-passu basis of 94,84,170 Equity Shares in the company held by Promoters of the Company viz. Mr. Raj Kumar Adlakha, Mr. Rajan Adlakha, Mr. Ranjan Adlakha, M/s Uttam Industrial Engineering Private Limited, M/s Uttam Sucrotech Limited and M/s Lipi Boilers Private Limited.

5. Cash Credit facility from Uttarakhand State Co-Operative Bank Limited:-

Cash Credit facility from Uttarakhand State Co-Operative Bank Limited is secured by pledge of stocks of sugar at Libberheri Sugar Factory situated at Village Libberheri, Roorkee, District Haridwar.

6. Cash Credit (Pledge) facility from DCB Muzaffarnagar:-

Cash Credit facility from District Co-operative Bank Ltd. Muzaffarnagar is secured by Pledge on stocks of sugar at Company's godown situated at Village Khaikheri, Tehsil & District Muzaffarnagar, Uttar Pradesh and also guaranteed by Managing Director.

7. Cash Credit facility from Zila Sahkari Bank Limited, Ghaziabad

a) Cash Credit facility for Khaikheri Unit

Cash Credit facility for Khaikheri Unit from Zila Sahkari Bank Limited, Ghaziabad is secured by pledge of stocks of sugar at Khaikheri Sugar Factory situated at Village Khaikheri, Tehsil and District Muzaffarnagar, Uttar Pradesh and also guaranteed by Managing Director of the company.

b) Cash Credit facility for Shermau Unit

Cash Credit facility for Shermau Unit from Zila Sahkari Bank Limited, Ghaziabad is secured by pledge of stocks of sugar at Shermau Sugar Factory situated at Village Shermau, Tehsil Nakur, District Saharanpur, Uttar Pradesh and also guaranteed by Managing Director of the company.

8. Cash Credit facility from Zila Sahkari Bank Limited, Bulandshahr for Shermau Unit

Cash Credit facility for Shermau Unit from Zila Sahkari Bank Limited, Bulandshahr is secured by pledge of stocks of sugar at Shermau Sugar Factory situated at Village Shermau, Tehsil Nakur, District Saharanpur, Uttar Pradesh and also guaranteed by Managing Director of the company.

Notes on Financial Statements for the Year Ended 31st March 2020

MATURITY PROFILE AS ON 31ST MARCH, 2020

					Long 1	ſerm				
		20	021-22	20	22-23	20	23-24	20	24-25	
Bank Name	ROI	No of Inst.	Rs. in Lacs	No of Inst.	Rs. in Lacs	No of Inst.	Rs. in Lacs	No of Inst.	Rs. in Lacs	Total
Punjab National Bank (CC Under repayment)	11.80%	4	4,125.00	2	2,578.00	-	-	-	-	6,703.00
IDBI Bank Ltd (CC under repayment)	12.75%	4	574.00	2	358.74	-	-	-	-	932.74
State Bank of India (CC Under repayment)	12.50%	4	680.20	-	-	-	-	-	-	680.20
Indian Overseas Bank (CC under repayment)	11.50%	4	756.00	2	473.00	-	-	-	-	1,229.00
Oriental Bank of Commerce (CC under repayment)	11.50%	4	300.00	2	186.00	-	-	-	-	486.00
Uttarakhand State Co-operative Bank Limited (Soft Loan)	11.00%	12	625.19 ⁺	12	709.42+	12	803.39+	2	185.89 ⁺	2,323.89
Uttarakhand State Co-operative Bank Limited (Distillery)	11.00%	12	265.81 [#]	12	302.93 [#]	12	344.33 [#]	2	61.74 [#]	974.81
Uttarakhand State Co-operative Bank Limited (Cane Ioan)	11.00%	12	491.48 ^{\$}	12	548.35 ^{\$}	12	611.81 ^{\$}	8	446.72 ^{\$}	2,098.36
Zila Sahkahri Bank Limited Ghaziabad- soft cane Loan	5.00%	12	1,736.43 ^{&}	12	1,736.43 ^{&}	12	1736.43 ^{&}	2	265.24 ^{\$}	5,474.53
Zila Sakhari Bank Limited, Ghaziabad - Incineration Boiler	11.00%	12	321.65^	12	321.65^	12	321.65^	8	214.43^	1,179.38
Zila Sakhari Bank Limited, Bulandshahr-Distillery expansion	11.00%	4	690.08*		-	-	-	-	-	690.08
Sugar Development fund	5.75%	2	100.62 [@]	1	50.31 [@]	-	-	-	-	150.93
Sugar Development fund	6.50%	1	66.06 [@]	-	-	-	-	-	-	66.06
Toyota Financial Services India Limited-Vehicle Loan	8.95%	7	7.52	-	-	-	-	-	-	7.52
Toyota Financial Services India Limited- Vehicle Loan	9.04%	12	12.46	2	1.83	-	-	-	-	14.29
Punjab National Bank-Vehicle Ioan	8.55%	12	45.69	12	38.17	-	-	-	-	83.86
Punjab National Bank-Vehicle Ioan	9.05%	12	10.76	-	-	-	-	-	-	10.76
Total			10,808.95		7,304.83		3817.61		1174.02	23,105.41

+ including Rs. 325.17 Lacs on account of effective rate of interest adjustment.

including Rs. 173.91 Lacs on account of effective rate of interest adjustment.

\$ including Rs. 25.46 Lacs on account of effective rate of interest adjustment.

& including Rs. 942.28 Lacs on account of effective rate of interest adjustment.

^ including Rs. 217.78 Lacs on account of effective rate of interest adjustment.

* including Rs. 74.88 Lacs on account of effective rate of interest adjustment.

 $@\ \mbox{including Rs. 36.11}$ Lacs on account of effective rate of interest adjustment.



(Rs. in Lakhs)



Particulars	As at 31st March 2020	As at 31 st March, 2019
Note No. : 17 Other Financial Liabilities		51 Warch, 2017
(i) Non-current		
Reclassification of Preference shares capital as financial liabilities	5,218.58	4,680.34
Other Financial Liabilities - Lease Liabilities (refer note no.34 i)	59.72	-
Total	5,278.30	4,680.34
(ii) Current		
Carried at amortized Cost		
Current maturities of long term debt (refer note no.16) (A) Secured Loans		
Term Loans - from Banks	4,919.33	3,778.42
Zila Sahkari Bank Ltd., Ghaziabad	2,925.19	2,687.15
Zila Sahkari Bank Ltd., Bulandshahr	691.79	691.79
Uttarakhand State Co-Op. Bank Limited	1,302.35	399.48
Term Loans - from Banks SEFASU	-	56.08
Indian Overseas Bank		15.57
Oriental Bank of Commerce	-	8.15
Zila Shakari Bank Limited, Ghaziabad	-	32.36
Term Loans - from Banks Soft Loans	512.22	1,500.14
Punjab National Bank	259.75	717.80
IDBI Bank Limited	64.19	128.26
State Bank of India	69.43	183.67
Indian Overseas Bank	49.28	151.16
Oriental Bank of Commerce	26.38	63.57
Uttarakhand State Co-Op. Bank Limited	43.19	255.68
From entities other than banks - From Govt. of India, Sugar Development Fund (SDF)	222 22	342.36
- From Govt. of India, Sugar Development Fund (SDF)	232.73	
CC Under Repayment from Banks	5687.66	5,690.87
Punjab National Bank	3,656.48	3,685.25
IDBI Bank Limited	543.66	488.43
State Bank of India	529.05	685.90
Indian Overseas Bank Oriental Bank of Commerce	722.92 235.55	640.23 191.06
	233.35	191.00
Vehicle Loans - From Banks	68.21	42.91
- From Non banking finance Company	23.21	15.



Notes on Financial Statements for the Year ended 31 st March 2020	(Re in Lakhe)
--	---------------

		(RS. IN Lakins)
Particulars	As at 31⁵ March, 2020	As at 31 st March, 2019
(B) Unsecured Loans		
- Soft Loan from Uttarakhand State Government	656.68	656.68
Interest accrued but not due on borrowings	18.44	211.36
Interest accrued and due on borrowings	398.57	372.30
Security deposits	604.08	465.21
Due to directors	3.46	15.59
Due to scheduled bank (book overdraft in reconciliation)	1,150.43	291.84
Other Financial Liabilities - Lease Liabilities (refer note no.34 i)	32.44	-
Other Liabilities	1,360.55	603.48
Total (ii)	15,668.01	14,043.23
Total (i + ii)	20,946.31	18,723.57

Terms & conditions of Preference Shares capital reclassified due to adoption of Ind AS as financial Liabilities, is as under:-

Series-1 6.50% Non-Cumulative Redeemable Preference Shares

- 1. Rate of dividend on these Preference shares is 6.50%.
- 2. The Preference shares are Non-Cumulative with reference to the dividend.
- 3. The Preference shares shall be redeemed on the call of the Company on or after 1st April. 2023 but not later than 31st March, 2026 by giving 30 days notice.
- 4. The Preference sharesholders will have no voting rights except as provided in the Companies Act, 2013.

Series-2 10% Non-Cumulative Redeemable Preference Shares

- 1. Rate of dividend on these Preference shares is 10%.
- 2. The Preference shares are Non-Cumulative with reference to the dividend.
- 3. The Preference shares shall be redeemed on the call of the Company on or after 1st April. 2023 but not later than 31st March, 2026 by giving 30 days notice.
- 4. The Preference sharesholders will have no voting rights except as provided in the Companies Act, 2013.

Terms & Conditions of Unsecured Loan from Uttarakhand State Government

Unsecured Soft Loan from Uttarakhand State Government amounting to Rs.656.68 lakhs and interest accrued & due thereon of Rs.398.57 lakhs was repayable in three years in quarterly instalments w.e.f. January 2008 however the same continues to unpaid. An application for waiver off such loan is pending with the Government of Uttarakhand.



Particulars	As at	As at
	31 st March, 2020	31 st March, 2019
Note No. : 18 Deferred Revenue (including Government grant)	2 4 4 2 4 7	901.13
Opening Balance Add: Received during the year	2,143.47 950.89	1,929.17
Less : Released to statement of profit and loss account	625.10	686.83
Closing Balance	2,469.26	2,143.47
Current	550.64	442.17
Non Current	1,918.62	1,701.30
Note No. : 19 Provisions		
(i) Non-current		
Provision for employee benefits	1,229.44	956.90
(ii) Current		
Provision for employee benefits	217.47	173.25
Total	1,446.91	1,130.15
Note No. : 20 Trade and Other Payables (A) Trade Payables		
Total outstanding dues of micro and small enterprises {Refer Note No.34 a}	219.20	971.42
Total outstanding dues of creditors other than micro and small enterprises	50,142.61	63,418.11
Total (A)	50,361.81	64,389.53
(B) Other Payables		
Total outstanding dues of micro and small enterprises {Refer Note No.34 a} (Capital Goods)	1.29	86.78
Total outstanding dues of creditors other than micro and small enterprises (Capital Goods)	473.28	218.41
Total (B)	474.57	305.19
Total (A+B)	50,836.38	64,694.72
Note No. : 21 Other Current liabilities		
Other Payables		
Statutory liabilities	342.98	582.00
Advance from customers	554.44	436.73
Other liabilities	429.62	240.61
Total	1,327.04	1,259.34



Notes on Financial Statements for the fear e	nded 51° March 20	(Rs. in Lakhs)
Particulars	As at 31 st March, 2020	As at 31 st March, 2019
Note No. : 22 Current Tax Liabilities (Net of Advance tax)		
Provision for taxation	1,497.50	1,646.00
Less : Advance tax	7.11	104.24
Total	1,490.39	1,541.76
Note No. : 23 Contingent liabilities		
(i) Claims against the Company not		
acknowledged as debts :		
a) Excise duty/service tax/GST	120.65	180.68
b) Sales Tax/VAT	7.45	14.88
c) Income Tax	28.87	28.87
 d) In respect of pending court cases by/against ex-empoloyees 	not ascertainable	not ascertainable
(ii) Guarantees excluding financial liabilities		
i) Bank guarantees issued	1,368.57	1,030.39
(iii) Other money for which the Company is contingently liable		
i) Letter of credit in favour of suppliers	1,083.31	1,416.34
Total	2,608.85	2,671.16
Note No. : 24 Capital Commitments		
 Estimated amount of contracts remaining to be executed on capital account and not provided for (Net of Advances) 	2,253.29	4,437.81
 ii) The Company has imported goods under the Export Promotion Capital Goods Scheme of the Govt. of India, at concessional rates of duty on an undertaking to fulfill quantified reports in the future years 	890.99	1,475.75
Total	3,144.28	5,913.56



Particulars	Year Ended 31 st March, 2020	Year Ended 31⁵ March, 2019
Note No. : 25 Revenue from Operations		
(a) Sale of products	150,575.43	120,218.75
(b) Other operating revenues	13,907.18	2,594.76
Gross Sales	164,482.61	122,813.51
Particulars of Sale of Products		
Sugar	130,497.75	102,327.00
Molasses	1,683.08	553.30
Power	4,955.46	7,331.94
Distillery	13,364.37	9,842.36
Others	74.77	164.15
Total	150,575.43	120,218.75
Note No. : 26 Other Income		
Interest income on financial assets carried at amortized cost		
(a) Interest income	29.45	37.65
(b) Interest income based on effective interest rate	527.64	660.69
(c) Income recognized under EPCG scheme	97.46	26.24
(d) Profit on sale of assets	121.71	30.02
(e) Miscellaneous income	266.93	116.31
Total	1,043.19	870.91
Note No. : 27 Cost of Materials Consumed		
Opening Stocks	164.88	183.27
Purchases	116,576.05	113,690.31
	116,740.93	113,873.58
Less : Closing Stocks	279.17	164.88
Material Consumed	116,461.76	113,708.70
Note No. : 28 Changes in Inventories of Finished Goods, By-Products, Work-In-Progress and Stock in Trade Opening Stocks		
Finished goods	93,965.36	68,546.73
Work-in-progress	1,415.96	1,014.22
By-products	1,620.75	829.40
	97,002.07	70,390.35
Closing Stocks		
Finished goods	84,890.07	93,965.36
Work-in-progress	1,103.70	1,415.96
By-products	5,103.75	1,620.75
Stock in Trade	64.64	-
	91,162.16	97,002.07
Total	71,102.10	77,002.07



		(Rs. in Lakhs)
Particulars	Year Ended 31⁵t March, 2020	Year Ended 31 st March, 2019
Note No. : 29 Employee Benefits Expenses		
Salaries and wages	6,710.54	5,762.14
Contribution to provident and other funds	212.01	206.34
Staff welfare expenses	213.10	201.29
Total	7,135.65	6,169.77
Note No. : 30 Finance Costs		
Interest expenses based on effective interest rate	1,089.81	1,166.22
Interest expenses	6,524.22	6,623.86
Other borrowing cost	283.04	245.77
Total	7,897.07	8,035.85
Note No. : 31 Other Expenses		
(A) Manufacturing Expenses		4 00 4 0 4
Packing materials consumed	2,132.80	1,994.86
Consumption of stores, spares Power and fuel	1,437.49 1,361.82	1,603.16 912.12
Other manufacturing expenses	857.78	773.90
Repairs to :	007.70	773.70
Plant and Machinery	2,928.15	2,823.50
Buildings	53.51	62.42
Others	115.46	88.09
Total (A)	8,887.01	8,258.05
(B) Administrative and Other Expenses		
Rent	294.55	106.22
Rates and taxes	240.30	237.78
Printing and stationery	48.91	46.08
Postage, courier and telephones	45.03	46.48
Travelling and Conveyance	293.07	283.12
Fees and subscription	131.67	127.99
Legal and professional charges	250.06	250.06
Auditors' remuneration	15.10	14.52
Vehicle running and maintenance	234.82	223.13
Insurance	148.50	171.24
Cane development expenses	1,123.51	889.29
Charity & donation	25.00	-
Loss on sale/damage of fixed sssets	-	1.75
Corporate social responsibility expenses (refer note no. 34 o)	111.94	40.83
Environment Expenses	27.70	-
Office & Other administration expenses	68.25	52.97
Total (B)	3,058.41	2,491.46



		(Rs. in Lakhs)
Particulars	Year Ended 31 st March, 2020	Year Ended 31st March, 2019
(C) Selling & Distribution Expenses		
Balance Non Recoverable	-	164.21
Business promotion	21.87	24.51
Sugar handling expenses	142.50	164.52
Commission on sales	2,137.29	299.16
Freight outward	2,347.15	788.24
Other selling expenses	142.40	121.74
Compensation paid	15.71	35.13
Total (C)	4,806.92	1,597.51
Total (A+B+C)	16,752.34	12,347.02
Note No. : 32 Tax expense		
Current tax	1,497.50	1,646.00
Deferred tax (Net of MAT credit entitlement)	1,586.93	(91.06)
Income tax for earlier year	195.21	4.73
Total	3,279.64	1,559.67
Reconciliation of tax expenses		
Profit before tax	8,442.20	7,371.58
Applicable tax rate %34.608	2,921.68	2,551.16
Computed tax expenses	2,921.68	2,551.16
Adjustments for :		
Effect of tax expenses not allowed for tax purpose	33.48	14.13
Effect of tax on profit on sale of fixed assets	(42.33)	(10.39)
Effect of tax on Renewable energy certificate	(122.87)	(46.85)
Effect of defered tax assets not recognized on loss	-	(983.71)
Effect of MAT reversed excess provide in earlier years	-	(134.92)
Effect of defered tax on comprehensive income and term loan expenses	(41.33)	(1.54)
Effect of defered tax liabilities not recognized for earlier years	152.91	-
Adjustments recognised in the current year in relation to prior years	195.21	4.73
Effect of tax on Ind AS adjustments	182.89	167.06
Net adjustments	357.96	(991.49)
Tax expenses	3,279.64	1,559.67
Note No. : 33 Other comprehensive income		
Items that will not be reclassified to profit or loss		
Re-measurements of defined benefit plans	(103.68)	17.32
Less: Income tax relating to items that will not be reclassified to profit or loss	37.50	(6.00)
Total	(66.18)	11.32



Notes on Financial Statements for the Year ended 31st March 2020

Note No.: 34

a. Based upon the information received from vendors regarding their status under the "Micro, Small and Medium Enterprises Development Act, 2006", the relevant Information is provided below:

		(Rs. in Lakhs)
Particulars	Current Year	Previous Year
(a) Amount due to Micro and Small Enterprises as on 31 st March, 2020		
i) Principal amount	220.49	1058.20
ii) Interest due on above	2.21	14.93
(b) i) Principal amount paid after due date or appointed day during the period	NIL	NIL
ii) Interest paid / reversed during the period on (i) above	15.35	NIL
(c) Interest due & payable (but not paid) on principal amounts paid during the period after the due date or appointed day	9.06	4.51
(d) Total interest accrued and remaining unpaid as on	14.59	27.73
(e) Further interest in respect of defaults of earlier years due and payable in current period up to the date when actually paid	NIL	NIL

- b. All the Current assets, loans and advances, in the opinion of the Board, have a value on realization which in the ordinary course of business shall at least be equal to the amount at which it is stated in the balance sheet.
- c. The Company has made an investment of the requisite amount for setting up new projects in the State of Uttar Pradesh in accordance with the UP Sugar Industry Promotion Policy,2004 and has accordingly filed application for eligibility under the above policy. However, the State Government has later on terminated the Policy with effect from June 4, 2007 and based on that rejected the application. The Company had filed writ petition before Hon'ble Allahabad high court (Lucknow Bench) for enforcement of the scheme and settlement of incentive claims.

The writ petitions were allowed vide common Judgment dated 12.02.2019 of Hon'ble Allahabad High court (Lucknow Bench) that the petitioners are entitled for consideration of all the benefits in the form of exemptions/ remission/ reimbursements as per the Sugar Industry Promotion Policy – 2004 and various notifications issued thereunder from time to time for the entire period of the validity of the Policy. As per Hon'ble court, Since the matter has become quite old it will be appropriate that the cases may be examined and benefits may be given within a maximum period of two months from the date of order.

However, the State Government has challenged the order of the Hon'ble Allahabad High court (Lucknow Bench) in Supreme Court where their petition has been admitted, and now the matter is pending in Supreme Court.

As per the erstwhile incentive policy, the Company is eligible to claim for capital subsidy of Rs. 3847 lakhs (10 % of total investment) and remission/exemption/reimbursement of taxes, duties & other charges aggregating to Rs. 5553 lakhs, which will be accounted for when claim will be approved by the Appropriate Authority.

- d. The Central Government notifies the scheme for creation and maintenance of Buffer Stock vide Notification No. 1(6)/2018-SP-I dated 15th June 2018 and notification no. 1(8)/2019-SP-1 dated 31st July 2019. Under the above scheme interest of Rs. 1338.67 lakhs (previous year Rs. 834.98 Lakhs) and insurance including handling charges of Rs. 232.70 lakhs (previous year Rs. 152.95 Lakhs) were recoverable from Ministry of Consumer Affairs, Food and Public Distribution. Out of which interest of Rs.512.58 lakhs (previous year Rs. 503.74 Lakhs) and insurance including handling charges of Rs.90.08 (previous year Rs. 92.48 Lakhs) recovered during the financial year and balance amount of interest of Rs.826.09 Lakhs (previous year Rs. 331.24 Lakhs) and insurance including handling charges of Rs.142.69 lakhs (previous year Rs.60.47 Lakhs) are recoverable. The above amount has been reduced from relevant expenses.
- e. During the Year ended March 31,2020 Company has accounted for an amount to Rs.3527.28 lakhs (Previous Year Rs.1010.17 lakhs) as per the notification no.1(14)/2018-SP-1 Dated 05.10.2018 issued by Ministry of Consumer



Notes on Financial Statements for the Year ended 31st March 2020

Affairs, Food & Public Distribution regarding assistance to sugar mills with a view to offset the cost of cane and facilitate timely payment of cane price. Out of which Rs.230.92 lakhs (Previous year Rs.1010.17 lakhs) adjusted as reduced from cost of raw material consumed related to cane crushed during this period & Rs.3296.36 lakhs (Previous Year Rs. Nil) shown in Revenue from operations, all amount has been received during the year.

- f. During the Year ended March 31, 2020 Company has accounted for an amount to Rs.1149.08 lakhs (Previous year Rs.334.32 lakhs) as per the notification no.1(14)/2018-SP-1 Dated 05.10.2018 issued by Ministry of Consumer affairs and Food & Public Distribution for improving of liquidity position of sugar mills with a view to facilitate export for defraying expenditure towards internal transport, freight and Handling Charges on export. Out of which Rs.520.35 lakhs (Previous year Rs.334.32 lakhs) reduced from other expenses & Rs.628.73 lakhs (previous year Rs. Nil) shown in Revenue from operations, all amount has been received during the year.
- g. During the year ended March 31, 2020 an amount to Rs. 8157.38 lakhs has been recognized as financial assistance in Revenue from operations pertaining to export made under Maximum Admissible Export Quota (MAEQ) allotted to the company as per the notification no.1(14)/2019-SP-1 dated 12.09.2019 issued by Ministry of Consumer affairs and Food & Public Distribution for improving of liquidity position of sugar mills enabling them to clear cane price dues of farmers for sugar season 2019-2020, and for providing assistance to sugar mills for expenses on marketing cost including handling, upgrading and other procuring cost and cost of international and internal transport and freight charges on export of sugar.
- h. The Pradeshiya Industrial & Investment Corporation of Uttar Pradesh Limited (PICUP) had issued letter of comfort on 12.01.2020 for grant facilities/reliefs under Industrial Investment and Employment Promotion policy-2017 (IIEPP-2017), in respect of which interest subsidy for the year Rs.50.00 lakhs has been reduced from finance cost and Rs.43.15 lakhs relating to earlier year has been booked in other income and Rs.93.15 lakhs recoverable from PICUP is appearing in claims receivable Note no.6.
- i. Effective April 1, 2019 the Company has adopted Ind AS 116 Lease. The Company has used modified approach for transition to Ind AS 116 with right to use assets recognized at an amount equal to lease liabilities. The impact of Ind AS 116 on the results is as under:-

Particulars	Current year
 Opening balance of retained earnings 	-
- Recognition of lease liabilities (included in Other financial liabilities Note no. 17)	120.00
 Recognition of right to use assets (included in Property plant and equipment note no.4) 	120.00

(1) Transitional Impact as at April, 1, 2019

(2) Statement of Profit and Loss account for the year ended March 31, 2020

(Rs. in Lakhs)

(Rs. in Lakhs)

Particulars	Current year
- Decrease in rent expenses (included in other expenses)	40.20
 Increase in finance cost 	12.36
 Increase in depreciation and amortization expenses 	27.40
Net increase in Profit before tax	0.44

j. In terms of Ind AS 36 on impairment of assets, there was no impairment indicators exist as of reporting date as per the internal management estimates done and hence no impairment charge is recognized during the year under review.

k. Segment Information:

The Managing director has been identified as the Company's Chief Operating Decision–Maker (CODM) as defined by IND AS-108 Operating Segments. The Chief Operational Decision Maker monitors the operating results of its business Segments separately for the purpose of making decisions about resource allocation and performance assessment. Segment performance is evaluated based on profit or loss and is measured consistently with profit or loss in the financial statements.



Notes on Financial Statements for the Year ended 31st March 2020

The following is analysis of revenue and results from operation by reportable segment: - (Rs. in Lakhs)

S.No.	Particulars	Current Year	Previous Year
1	Segment Revenue		
	a) Sugar	161557.96	117355.62
	b) Cogeneration	9624.70	14186.88
	c) Distillery	13364.37	9842.36
	Total	184547.03	141384.86
	Less: Inter Segment Revenue	20064.42	18571.35
	Net Segment Revenue	164482.61	122813.51
2	Segment Results-Profit before Tax and Finance Cost and Exceptional Items		
	a) Sugar	12093.11	6275.26
	b) Cogeneration	2984.09	5204.31
	c) Distillery	3445.52	5374.19
	Total	18522.72	16852.76
	Add/Less: i) Finance Cost	7897.07	8035.85
	ii) Other Un-allocable Expenses net off	2184.45	1445.33
	Profit before Tax	8442.20	7371.58
3	Segment Assets		
	a) Sugar	142812.91	145092.32
	b) Cogeneration	10969.88	9551.56
	c) Distillery	18249.04	13772.42
	d) Unallocable	1623.96	1058.00
	Total Assets	173655.78	169474.30
4	Segment Liabilities		
	a) Sugar	56459.88	68118.61
	b) Cogeneration	17.74	17.40
	c) Distillery	693.53	861.82
	d) Unallocable	2200.41	2190.30
	Total Liabilities	59370.56	71188.13
5	Capital Expenditure		
	a) Sugar	1304.48	1060.80
	b) Cogeneration	32.87	10.62
	c) Distillery	3649.51	3353.08
	d) Unallocable	216.82	21.38
	Total Capital Expenditure	5203.68	4445.88
6	Depreciation and amortization		
	a) Sugar	1923.88	1862.26
	b) Cogeneration	421.57	350.21
	c) Distillery	516.36	412.78
	d) Unallocable	61.75	37.97
	Total Depreciation and Amortization	2923.56	2663.22



Notes on Financial Statements for the Year ended 31st March 2020

I. Employee Benefits

As per Indian Accounting Standard-19 "Employees Benefits" the disclosures of employees benefits are as follows:

Defined Contribution Plan

Employee benefits in the form of provident fund are considered as defined contribution plan. The contribution to the respective fund are made in accordance with the relevant statute and are recognized as expense when employees have rendered service entitling them to the contribution, the contribution to defined contribution plan, recognized as expense in the Statement of Profit and Loss are as under: (Rs. in lakhs)

Particulars	Current Year	Previous Year
Employer's contribution to provident fund	62.13	60.52
Employer's contribution to pension fund	135.33	129.79
Other administrative expenses	14.55	16.03
Total	212.01	206.34

Gratuity

The gratuity plan is governed by the payment of Gratuity Act 1972, under the said Act an employee who has completed five years of service is entitled to specific benefit. The gratuity plan provides a lump sum payment to employees at retirement, death, incapacitation or termination of employment. The level of benefits provided depends on the member's length of service and salary at retirement age.

Detail of unfunded post retirement Defined Benefit obligations are as follows:

Employee benefits in respect of gratuity and leave encashment are based on actuarial valuation as on 31st March 2020. The details are given below:

Particulars	Gratuity Unfunded	Leave Encashment Unfunded
A) Change in the Present Value of obligation		
(a) Present Value of obligation as at 1 st April 2019	893.46 (748.26)	236.69 (214.80)
(b) Interest Cost	68.44 (57.84)	18.13 (16.60)
(c) Current Service Cost	115.88 (91.98)	45.78 (38.00)
(d) Benefits Paid	(21.72) (-11.87)	(13.43) (-8.14)
(e) Actuarial Loss/(Gain)	100.24 (7.25)	3.44 (-24.58)
(f) Present Value of Obligation as at 31 st March 2020	1156.30 (893.47)	290.61 (236.68)
Current Liability	154.06 (120.78)	63.41 (52.47)
Non - Current Liability	1002.25 (772.69)	227.19 (184.21)
(B) Amount recognized in Balance Sheet (A-B)	1156.30 (893.47)	290.61 (236.68)
(C) Expenses recognized in the Profit & Loss Account		
(a) Current Service Cost	115.88 (91.98)	45.78 (38.00)
(b) Interest Cost	68.44 (57.84)	18.13 (16.60)



Notes on Financial Statements for the Year ended 31st March 2020

(D) Expenses recognized in Other Comprehens Income	sive	
(a) Actuarial Loss/(Gain)	100.24 (7.25)	3.44 (-24.57)
(b) Net Cost	284.56 (157.07)	67.35 (30.02)
Actuarial Assumptions		
(a) Discount Rate		6.80%
(b) Rate of escalation in Salary (Per Annum)		5.50%
(c) Mortality Table	100% of IALM (2012 - 14)	
(d) Retirement Age (Years)		58

m. Related Party Disclosures:-

The disclosures in respect of Related Parties as required under Ind AS 24 'Related Party Disclosures' is stated herein below:

(i) Parties where control exists NIL

(ii) Other related parties where transaction have taken place during the year

a) Key Management Personnel (KMP):

Sh. Raj Kumar Adlakha	-	Managing Director (MD)
Sh. Ashok Kumar Aggarwal	-	Executive Director
Sh. G.Ramarathnam	-	Chief-Legal & Corporate affairs & Co. Secretary
Sh. Sanjay Bhandari	-	Chief Financial Officer

Close Member of Key Management Personnel and their Relationship:

- Smt. Amita Adlakha (Wife of MD)

b) Enterprises where Significant Influence exists:

- Uttam Industrial Engineering Private Limited
- Lipi Boilers Pvt. Ltd.
- The Standard Type Foundry Pvt. Ltd.
- Uttam Sucrotech Limited
- Shubham Sugars Limited
- Uttam Adlakha& Sons Holdings Pvt. Ltd.
- Sekhri Finance & Investment Pvt. Ltd.
- Uttamenergy Ltd.
- Uttam Housinginfra Limited
- Uttam Sunna Charitable trust
- Uttam Sucrotech International (P) Limited
- Uttam Distilleries Limited



Notes on Financial Statements for the Year ended 31st March 2020

c. Details of Transactions with the above related parties in the ordinary course of business:-

		I.			-	(Rs. in Lakhs)
Name of related	Nature of	Amount of Transactions Outstanding Ba (Rs. In Lakhs) (Rs. In Lakh		anding Baland s. In Lakhs)		
parties	Transactions	Year ended 31.03.2020	Year ended 31.03.2019		As at 31.03.2020	As at 31.03.2019
Key Management P	ersonnel (KMP)					
Raj Kumar Adlakha	Remuneration (including Commission & Perquisites)	525.01	228.88	Remuneration Payable	0.24	10.69
	Lease Rent payment	15.00	15.00	Lease Rent	0.04	2.97
	Security deposit given	3.75	-	Security Deposit given	3.75	-
Ashok Kumar Aggarwal	Remuneration & Perquisites	53.54	53.54	Remuneration Payable	3.18	1.93
G. Ramarathnam	Remuneration & Perquisites	32.64	29.82	Remuneration Payable	2.85	1.93
Sanjay Bhandari	Remuneration & Perquisites	57.80	47.16	Remuneration Payable	-	-
	Advance Salary	-	10.00	Advance Salary	5.27	5.34
Relative of KMP			-			
Amita Adlakha	Lease Rent payment	10.62	10.62	Office Rent	0.39	6.82
				Security Deposit given	3.60	3.60
Enterprises where	Significant Influer	nce exists				-
Uttam Sucrotech Ltd.	Interest on Unsecured Loan	1.01	1.79	Unsecured Loan	-	17.94
	Payment of Unsecured Loan / interest	20.46		Interest for Unsecured Loan	-	1.61
	Guarantee satisfied / received (Net)	(8484.38)	(7537.20)	Guarantee	35437.18	43921.56
Uttam Sucrotech International (P) Ltd.	Receiving of Services (Machinery)	78.67	25.11	Advance for Purchase of Goods/ Service	5.48	-
	Purchase of Fixed Assets	87.01	37.67	Creditors	45.73	1.16
	Sugar Sales made	2.28	4.29	Capital Advances	280.66	-
Uttam Industrial Engg. (P) Ltd.	Purchase of Fixed Assets	49.05	12.39	Advance for Purchase of Goods/ Service	-	0.05
	Receiving of Services (Machinery)	74.71	101.74	Creditors	14.70	-
	Sugar Sales made	2.53	3.69	Unsecured Loan	27.31	27.31



					11	
	Interest on Unsecured Loan	2.73	2.73	Interest for Unsecured Loan	17.08	14.63
	Guarantee satisfied / received (Net)	(8484.38)	(7537.20)	Guarantee	35437.18	43921.56
The Standard Type Foundry (P) Ltd.	Purchase of Fixed Assets	23.09	65.84	Creditors	61.16	26.48
	Receiving of Services (Machinery & Vehicles)	91.64	48.74			
	Sugar Sales made	6.99	5.90			
Lipi Boilers Pvt. Ltd.	Guarantee satisfied / received (Net)	(10716.61)	(2584.59)	Guarantee	38157.56	48874.17
				Capital Advances	49.61	49.61
Shubham Sugars Ltd.	Purchase of Agriculture Products	46.28	60.04	Creditors	15.99	0.36
	Sale of Bio Compost	0.60	5.97		-	-
Uttam Adlakha & Sons Holdings Pvt. Ltd.	Professional Fees for Legal Consultancy	5.00	-	Creditors	4.50	-
	Guarantee satisfied / received (Net)	(7183.63)	(4191.06)	Guarantee	34944.66	42128.29
Sekhri Finance & Investment Pvt. Ltd.	Interest on Unsecured Loan	-	0.33	Interest for Unsecured Loan	-	-
	Payment of Unsecured Loan	-	3.26	Unsecured Loan	-	-
Uttamenergy Ltd.	Purchase of Fixed Assets	2931.51	-	Creditors	118.36	-
	Receiving of Services (Machinery & Vehicles)	1.17	-			
	Sales of Assets	136.59	8.26	Capital advances	235.06	599.79
Uttam Housinginfra Ltd.	Guarantee satisfied / received (Net)	(8461.11)	(5463.11)	Guarantee	35419.22	43880.33
Uttam Sunna Charitable Trust	Sugar Sales made	0.38	0.35			
Uttam Distilleries Limited	Sale of Land	223.69	-		-	-



Notes on Financial Statements for the Year ended 31st March 2020

Auditors' Remuneration: n.

Auditors' Remuneration:	(Rs. in lakhs)	
Particulars	Current Year	Previous Year
(a) As Statutory Auditors	12.00	12.00
(b) For other Matters	3.10	2.52
Total	15.10	14.52

Expenditure on Corporate Social Responsibility (CSR) activities: о.

(i) Details of CSR Expenditure:					
SI. No.	Particulars	Current Year	Previous Year		
a)	Gross amount required to be spent by the Company during the year	91.66	39.50		
b)	Amount spent during the Year				
	i) Construction/acquisition of any asset				
	- in cash				
	- yet to be paid in cash				
	ii) On purposes other than (i) above				
	- in cash	111.94	40.83		
	- yet to be paid in cash				

(ii) The various heads under which the CSR expenditure were incurred in cash as detailed as follows:

SI. No.	Relevant Clause of Schedule VII to the Act	Description of CSR activities	Current Year	Previous Year
a)	Clause (i)	Eradicating hunger, poverty and malnutrition, promoting health care & providing safe drinking water	18.13	14.64
b)	Clause (ii)	Promoting education, including special education and employment enhancing vocational training and livelihood enhancement projects	7.67	2.38
c)	Clause (x)	Rural Development Projects	86.14	23.81
		Total	111.94	40.83

Earnings per share (EPS) p.

Particulars	Current Year	Previous Year
(a) Profit for the year attributable to the equity shareholders (Rs. in lakhs)	5162.56	5811.91
(b) Weighted average number of equity shares outstanding	38138120	38138120
(i) <u>Basic:</u>		
Weighted average number of equity shares at the end		
ii) <u>Diluted</u> Weighted average number of shares as in b(i)	38138120	38138120
c) Paid up value of share	Rs.10/-	Rs.10/-
d) Basic Earnings per share (Rs) (a/bi)	13.53	15.24
e) Diluted Earnings per share (Rs.) (a/bii)	13.53	15.24



Notes on Financial Statements for the Year ended 31st March 2020

q. Foreign Currency Inflow & outflow

i. Expenditures:		(Rs. in Lakhs)
Particulars	Current Year	Previous Year
Travelling Expenditure	12.27	17.36
Professional Charges	-	2.78
Repair & Maintenance	-	0.54
Purchase of Fixed Assets	39.83	-

ii. Earnings:

Particulars	Current Year	Previous Year
Export Sales (F.O.B. Value)	12.00	63.72
Advance received for Export Sale of finished goods	-	0.85

r. The Company is in the process of evaluating the non-reversible option to pay corporate tax at reduced rate in accordance with Taxation laws (amendment) Ordinance,2019 after considering general economic conditions as well as key Government policies related to the Industry, accordingly the provision for taxation including Current Tax, Deferred Tax and MAT have been made in accordance with the existing regime of taxation and had the Company decided to adopt the new regime of taxation in accordance to the provisions of the section 115BAA for this financial year , the MAT credit of Rs.1998.10 Lakhs relating to the period up to 31.03.2019 would have been fully written off and deferred Tax debit would have increased by Rs.235.14 Lakhs effecting the profit for the year.

Further, as a matter of prudence company has not reversed the deferred Tax liability which will arise from the adoption of the new Tax regime in future, the same will be reversed once the company decides as to which Tax regime is more beneficial to it.

- s. The realization of deferred tax assets in respect of unabsorbed depreciation & carried forward business losses is depended on the generation of future taxable income. Based on the profit during the year and in immediate preceding year, increase in sugar recovery supported by cane development activities and projections of future taxable income over the period in which the deferred tax assets are deductible, management believes that the Company will realize the deferred tax assets in respect of unabsorbed depreciation & carried forward business losses.
- t. Due to COVID-19 outbreak globally in 2020 and to control the same the Government announced national lockdown with effect from March 25, 2020, which caused disruption of supply of goods across business and industries. However, sugar business continued without significant disruption being classified as essential product except reduction of demand from institutional buyer like beverages, restaurant etc.

The Company has considered the possible effects that may result for the pandemic relating to COVID 19 on its business operations and financial position using internal & external factors known to the management up to the approval of financial statement, There is no significant impact on the carrying amount of its assets and financial result as on 31st March, 2020 and management concludes that no material uncertainty exists about the company's ability to continue as a going concern and accordingly financial statements have been prepared using going concern assumption.

The impact of COVID-19 on the company's financial statements may differ from that estimated as at the date of approval of these financial statements due to uncertainty associated with COVID-19 nature and duration. The company will continue to monitor any material change in future economic conditions.



Notes on Financial Statements for the Year ended 31st March 2020

Note No. 35 - Financial Risk Framework

The Company's financial liabilities comprise borrowings, capital creditors and trade and other payables. The main purpose of these financial liabilities is to finance the Company's operations. The Company's financial assets include Loans, trade and other receivables, cash and cash equivalents

The Company is exposed to market risk, credit risk and liquidity risk. The Company's senior management overseas the management of these risks. The Company's senior management provides assurance that the company's financial risks activities are governed by appropriate policies and risk objectives. All derivative activities for risk management purpose are carried out by teams that have appropriate skills, experience and supervision. The Board of Directors reviews and agrees policies for managing each of these risks, which are summarized below:

A. Market risk

Market risk is the risk that the fair value of future cash flows of a financial instrument will fluctuate because of changes in market price. Market risk comprises three types of risk interest rate risk, currency risk and other risks, such as regulatory risk and commodity price risk.

i) Interest rate risk

Interest rate risk is the risk that the fair value or future cash flows of a financial instrument will fluctuate because of changes in market interest rates. The company's exposure to the risk of changes in market interest rates relates primarily to the company's borrowing obligations with floating interest rates.

(Rs. in Lakhs)

Particulars	As at 31.03.2020	As at 31.03.2019
Variable rate Borrowings	45314.11	40448.61
Fixed rate Borrowings	35620.73	32038.79

Sensitivity

A reasonably possible change of 50 basis points in interest rates at the reporting date would have increased (decreased) equity and profit and loss by the amount shown below. This analysis assumes all other variables held constant.

Particulars	Increase /decrease in Basic Points			on Profit (Rs in Lakhs)	Impact on Equity (Rs in Lakhs)	
	2020	2019	2020	2019	2020	2019
Increase in Basis Point	50	50	226.57	202.24	226.57	202.24
Decrease in Basis Point	50	50	(226.57)	(202.24)	(226.57)	(202.24)

ii) Foreign currency risk

Foreign currency risk is the risk that the fair value or future cash flows of an exposure will fluctuate because of changes in foreign exchange rates, the company's exposure to the risk of changes in foreign exchange rates relates primarily to the exports made by the company which are made during the year however same is very negligible as compare to total turnover.

Sensitivity

1% increase or decrease in foreign exchange rates will have no material impact on profit.

iii) Other risk

a) Regulatory risk

Sugar industry is regulated both by central government as well as by the state government, Central and state governments policies and factors such as State Advised Price (SAP) and fair and Remunerative Price (FRP) of sugar cane affects the sugar industry and the company's operations and profitability. Distillery business is also dependent on the Government policy as the price of ethanol decided by the Government. Similarly sugar prices are also effected by the Government Policies like restriction on sale, import of sugar, export of sugar and import duty / export duty determent of sugar.



(Rs. in Lakhs)

Notes on Financial Statements for the Year ended 31st March 2020

The regulatory risks listed above are Government policy driven and are beyond the control of the company and can't be alleviated unless the industry is decontrolled. Various representation through the body of industry like ISMA, UPSMA and UPDA submitted to Government to come out solutions regarding above risks.

Power business is also dependent on the regulations prescribed by Central/State regulatory commissions. They fix power purchase rates and other guide lines for supply based on cost of bagasse and other inputs.

b) Commodity price risk

Sugar Prices in domestic and international markets depends primarily on the supply and demand situation. Fluctuation in demand and supply arise on account of the change in the availability and price of sugar variation in the production capacity of the competitor's availability of substitutes for the sugar products and international demand and supply position The company has mitigated this risk by adding more value added products by diversifying into co- generation and distillation, thereby utilizing the by-products. Similarly, in sugar product also the company's products are diversifying in specialty sugar segments like brown sugar, sachet, pharma sugar, icing sugar, liquid sugar etc.

B. Credit Risk

Credit risk is the risk that counter party will default on its obligations under a Contractual arrangement leading to a financial loss. The company's sugar sales are mostly on advance payment basis. Power and ethanol are sold to state government companies and petroleum companies; thereby the credit default risk is significantly mitigated. Company has also taken advances and security deposits from its customers / agents, which mitigate the credit risk to an extent Financial assets are written off when there is no reasonable expectation of recovery, however, the company continues to attempt to recover the receivables. Where recoveries are made, these are recognized in the statement of profit and loss.

The ageing of trade receivable is given below:

	Particulars	Up to 6 Months	More than 6 Months	More than one year (**)
a)	As at 31.03.2020	4136.09	903.00	13.02
	Gross carrying Amount			
b)	Expected Credit Loss @			
a)	As at 31.03.2019	5297.07	0.23	13.72
	Gross carrying Amount			
b)	Expected Credit Loss @			

(**) includes provision for doubtful debts of Rs.9.97 lakhs

Following table summarizes the change in loss allowances measured using life time expected credit loss model. No significant changes in the estimation techniques or assumption were made during the period.

Particulars	ECL for Trade Receivables
31.03.2020 Provision /Reversal during the year	-
31.03.2019 Provision /Reversal during the year	-

Balances with Banks – Other Financial Assets

Credit risk from balances with banks is managed in accordance with Company's policy. Company considers factors such as track record, size of the institution, market reputation and service standards to select the banks with which term deposits are maintained. Generally, term deposits are maintained with banks with which Company has also availed borrowings.

The Company's maximum exposure to credit risk for the components of the balance sheet as at 31st March, 2020 and 31st March, 2019 is the carrying amounts as stated under Note No. 11.



Notes on Financial Statements for the Year ended 31st March 2020

C. Liquidity risk

i. Liquidity Risk Management

Liquidity risk is the risk that a company may encounter difficulties in meeting its obligations associated with financial liabilities that are settled by delivering cash or other financial assets. The Company's objective is to maintain optimum levels of liquidity to meet its cash and its collateral requirements. The company's Management is responsible for liquidity funding as well as settlement. Management monitors the company's net liquidity position through rolling forecast on the basis of expected cash flows

ii. Maturities of financial liabilities

The table below provides undiscounted cash flows towards financial liabilities into relevant maturity based on the remaining period at the balance sheet to the contractual maturity date.

Non derivative financial instruments (Rs. in Lakhs									
Particulars	As at 31.03.2020 Carrying Amount	On Demand	Less than One year	More than one year and less than three years	More than three years	Total			
Borrowings	81360.72	46784.64	11443.36	18141.09	4991.63	81362.72			
Trade Payables	50836.39	-	50836.39	-	-	50836.39			
Other Financial Liabilities	3169.41	-	3169.41	-	-	3169.41			

Total Particulars AS at On Less than More than More than 31.03.2019 one year and Demand One year three years Carrying less than Amount three years 72904.95 33754.66 11426.77 20170.50 7553.02 72904.95 Borrowings Trade Payables 64694.72 64694.72 64694.72 -_ _ Other Financial 1587.48 1587.48 1587.48 Liabilities

iiii. Financial Arrangements

The Company has following undrawn borrowing facilities at the end of reporting period.

Particulars	31.03.2020	31.03.2019
Undrawn Borrowing Facilities	2420.61	574.32

Note No. - 36 - Capital Management

a) **Risk Management**

For the purpose of the Company's capital management, capital includes issued equity capital, securities premium and all other equity reserves attributable to the equity shareholder of the Company. The Primary objective of capital management is to maximize shareholder value and also to maintain an optimum capital structure and to safeguard its ability to continue at a going concern.

The Company's Capital management objectives are to maintain equity including all reserve to protect economic viability and to finance any growth opportunities that may be available in future so as to maximize shareholder value.

The Company manages its capital structure and makes adjustments in the amount of dividends return on capital to shareholders issue new shares or sell assets to reduce debts.



Notes on Financial Statements for the Year ended 31st March 2020

The company monitors capital on the basis of following gearing ratio.		(Rs in Lakhs)
Particulars	As at 31.03.2020	As at 31.03.2019
Long Term Debts (Including Unsecured Loans)	35232.76	39806.97
Cash & Bank balances	573.42	1044.57
Net Debts (i)	34659.34	38762.40
Total Equity (ii)	28516.32	23419.94
Net debts / Equity Ratio (i/ii)	1.22	1.66

Debts excluding cash credits limits from bank.

b) Loan Covenants:

In order to achieve this overall objective, the Company's capital management, amongst other things, aims to ensure that it meets financial covenants attached to the interest bearing loans and borrowing that define capital structure requirements. The company has compiled with these covenants and there have been no breaches in the financial covenants of any interest – bearing loans and borrowings.

No changes were made in the objectives, policies or processes for managing capital during the year ended 31st March 2020 and 31st March, 2019.

Note No. : 37

Financial instruments-Accounting, Classification and fair Value measurements

A. Financial instruments by category

Particulars	Refer	Total Fair	Cost Deemed	Carry	ing Value			
	Note No.	Value		Cost	Amortized Cost	FVTOCI	FVTPL	Total
As at 31 st March 2020								
Financial assets								
(i) Trade and other receivable	5	5,042.14			5,042.14			5,042.14
(ii) cash and cash equivalents	10	573.42			573.42			573.42
(iii) Bank balance other than cash and cash equivalents	11	405.71			405.71			405.71
(iv) Other financial assets	6	10,507.06			10,507.06			10,507.06
Total		16,528.33	-	-	16,528.33	-	-	16,528.33
Financial liabilities								
(i) Borrowings	16	68,862.11			68,862.11	Ì		68,862.11
(ii) Trade and others payable	20	50,836.38			50,836.38			50,836.38
(iii) Other financial liabilities	17	20,946.31			20,946.31			20,946.31
Total		140,644.80	-	-	140,644.80	-	-	140,644.80



Notes on Financial Statements for the Year ended 31st March 2020

Particulars	Refer	Total Fair	Cost	Deemed	Carry	ing Value		
	Note No.	Value		Cost	Amortized Cost	FVTOCI	FVTPL	Total
As at 31 st March 2019								
Financial assets								
(i) Trade and other receivable	5	5,301.05			5,301.05			5,301.05
(ii) cash and cash equivalents	10	1,044.57			1,044.57			1,044.57
(iii) Bank balance other than cash and cash equivalents	11	354.87			354.87			354.87
(iv) Other financial assets	6	2,132.52			2,132.52			2,132.52
Total		8,833.01	-	-	8,833.01	-	-	8,833.01
Financial liabilities						İ		
(i) Borrowings	16	60,449.20			60,449.20			60,449.20
(ii) Trade and others payable	20	64,694.72			64,694.72			64,694.72
(iii) Other financial liabilities	17	18,723.57			18,723.57			18,723.57
Total		143,867.49	-	-	143,867.49	-	-	143,867.49

Note:- Fair Value hierarchy

The fair value of the financial assets and finanacial liabilities are included at the amount at which the instrument could not be excahanged in a current transaction between willing parties, other than in a forced or liquidation sale.

Fair value of cash and cash equivalents, bank balances other than cash and cash equivalents, trade and other receivables, loans and other current financial assets, short term borrowings from banks and finanacial institutions, trade and other payables and other current financial liabilities approximate their carrying amounts due to the short term maturities of these instruments.

Note No. 38

The previous year figures have been reworked, regrouped, rearranged and reclassified wherever necessary. The figures are rounded off to nearest rupee in lakhs up to two decimals.

AS PER OUR REPORT OF EVEN DATE Firm Registration No.021648C For SSVS & Co. Chartered Accountants

(RAJ KUMAR ADLAKHA) Managing Director

(ASHOK KUMAR AGGARWAL) **Executive Director**

for and on behalf of Board of Directors

(FCA VIPUL SHARMA) Partner Membership No.074437

Date : 20th June, 2020

Place : Noida

Chief Financial Officer

(SANJAY BHANDARI) (G.RAMARATHNAM) Chief-Legal and Corporate Affairs & Company Secretary

(S. L. SHARMA) Chief Operating Officer



Corporate Office: A-2E, Illrd Floor, CMA Tower, Sector-24, Noida-201 301 (U.P.) **Tel. :** + 91-120-4525000, Fax: +91-120-4525020 **Web:** www.uttamsugar.in, www.uttamgroup.in

Registered Office:

Village Libberheri, Tehsil Roorkee, Distt. Haridwar, Uttrakhand, India.

Works:

Unit-I: Village Libberheri, Tehsil Roorkee, Distt. Haridwar, Uttrakhand, India. Unit-II: Village Barkatpur, Tehsil Naziababad, Distt. Bijnore, Uttar Pradesh, India. Unit-III: Village Khaikheri Tehsil & Distt.-Muzaffarnagar, Uttar Pradesh, India. Unit-IV: Village Shermau Tehsil Nakur, Distt. Saharanpur, Uttar Pradesh, India

www.uttamsugar.in